

MUMPS-11 Language Reference Manual

Order No. DEC-11-MMLMA-D-D



MUMPS-11 Language Reference Manual

Order No. DEC-11-MMLMA-D-D

digital equipment corporation • maynard. massachusetts

First Printing, November 1972 Revised: October 1973 October 1974 February 1976

The information in this document is subject to change without notice and should not be construed as a commitment by Digital Equipment Corporation. Digital Equipment Corporation assumes no responsibility for any errors that may appear in this document.

The software described in this document is furnished under a license and may be used or copied only in accordance with the terms of such license.

Digital Equipment Corporation assumes no responsibility for the use or reliability of its software on equipment that is not supplied by DIGITAL.

Copyright (C) 1972, 1973, 1974, 1976 by Digital Equipment Corporation

The postage prepaid READER'S COMMENTS form on the last page of this document requests the user's critical evaluation to assist us in preparing future documentation.

The following are trademarks of Digital Equipment Corporation:

DIGITAL	DECsystem-10	MASSBUS
DEC	DECtape	OMNIBUS
PDP	DIBOL	OS/8
DECUS	EDUSYSTEM	PHA
UNIBUS	FLIP CHIP	RSTS
COMPUTER LABS	FOCAL	RSX
COMTEX	INDAC	TYPESET-8
DDT	LAB-8	TYPESET-10
DECCOMM	DECsystem-20	TYPESET-10 TYPESET-11

CONTENTS

			Page
PREFACE			vii
ACKNOWLED	GMENT		ix
FOREWORD			xi
DOCUMENT	CONVENT	IONS	xiii
CHAPTER	1	ELEMENTS OF THE LANGUAGE	1-1
	1.6.7 1.6.7.1	Subscripted Variables	1-1 1-2 1-3 1-3 1-4 1-4 1-4 1-5 1-5 1-5 1-5 1-5 1-7 1-7 1-7 1-7 1-7 1-7 1-8 1-9 1-10
CHAPTER	2	EXPRESSIONS	2-1
	2.1 2.2 2.3 2.3.1 2.3.2 2.3.3 2.3.4	RULES FOR FORMING EXPRESSIONS DATA MODES RULES FOR EXPRESSION EVALUATION Order of Evaluation Setting Precedence Automatic Data Mode Conversion Data Mode of Results	2-3 2-3 2-4 2-4 2-5 2-5

CONTENTS (CONT.)

			Page
	2.3.5 2.4 2.4.1 2.4.2 2.4.3 2.4.4 2.4.5 2.4.6 2.4.7	Trailing Operator OPERATOR DESCRIPTIONS Arithmetic Operators Relational Arithmetic Operators Relational Equality Operator Relational String Operators String Concatenation Operator Boolean Operators Trailing Data Mode Operators	2-5 2-6 2-8 2-10 2-11 2-14 2-14 2-16
CHAPTER	3	COMMANDS	3-1
	3.1 3.2 3.3.1 3.3.2 3.3.4 3.3.5 3.3.4 3.3.5 3.3.6 3.3.7 3.3.8 3.3.9 3.3.10 3.3.10 3.3.12 3.3.13 3.3.14 3.3.15 3.3.16 3.3.17 3.3.18 3.3.19 3.3.20 3.3.21 3.3.21 3.3.221 3.3.221 3.3.221 3.3.221 3.3.221 3.3.221 3.3.221 3.3.221 3.3.221 3.3.221 3.3.221 3.3.221 3.3.221 3.3.221 3.3.221 3.3.221 3.3.221 3.3.221 3.3.221 3.3.221 3.3.221 3.3.221 3.3.221 3.3.221 3.3.221 3.3.221 3.3.221 3.3.221 3.3.221 3.3.221 3.3.221 3.3.221 3.3.221 3.3.221 3.3.221 3.3.221 3.3.221 3.3.221 3.3.221 3.3.221 3.3.221 3.3.221 3.3.221 3.3.221 3.3.221 3.3.221 3.3.221 3.3.221 3.3.221 3.3.221 3.3.221 3.3.221 3.3.221 3.3.221 3.3.221 3.3.221 3.3.221 3.3.221 3.3.221 3.3.221 3.3.221 3.3.221 3.3.221 3.3.221 3.3.221 3.3.221 3.3.221 3.3.221 3.3.221 3.3.221 3.3.221 3.3.221 3.3.221 3.3.221 3.3.221 3.3.221 3.3.221 3.3.221 3.3.221 3.3.221 3.3.221 3.3.221 3.3.221 3.3.221 3.3.221 3.3.221 3.3.221 3.3.221 3.3.221 3.3.221 3.3.221 3.3.221 3.3.221 3.3.221 3.3.221 3.3.221 3.3.221 3.3.221 3.3.221 3.3.221 3.3.221 3.3.221 3.3.221 3.3.221 3.3.221 3.3.221 3.3.221 3.3.221 3.3.221 3.3.221 3.3.221 3.3.221 3.3.221 3.3.221 3.3.221 3.3.221 3.3.221 3.3.221 3.3.221 3.3.221 3.3.221 3.3.221 3.3.221 3.3.221 3.3.221 3.3.221 3.3.221 3.3.221 3.3.221 3.3.221 3.3.221 3.3.221 3.3.221 3.3.221 3.3.221 3.3.221 3.3.221 3.3.221 3.3.221 3.3.221 3.3.221 3.3.221 3.3.221 3.3.221 3.3.221 3.3.221 3.3.221 3.3.221 3.3.221 3.3.221 3.3.221 3.3.221 3.3.221 3.3.221 3.3.221 3.3.221 3.3.221 3.3.221 3.3.221 3.3.221 3.3.221 3.3.221 3.3.221 3.3.221 3.3.22	RULES FOR COMMAND SYNTAX FORMAT CONTROL DESCRIPTIONS OF MUMPS COMMANDS ASSIGN Command BREAK Command CALL Command DO Command ELSE Command FILE Command FOR Command GOTO Command HALT Command HALT Command HANG Command LOAD Command LOAD Command LOAD Command OVERLAY Command PRINT Command QUIT Command READ Command SET Command START Command VIEW Command VIEW Command WRITE Command WRITE Command KKILL Command	3-1 3-3 3-3 3-7 3-12 3-13 3-14 3-15 3-16 3-17 3-18 3-20 3-21 3-22 3-23 3-24 3-27 3-30 3-31 3-34 3-35 3-37 3-39 3-41 3-45 3-46 3-47 3-48 3-52 3-53
CHAPTER	4	FUNCTIONS	4-1
	4.1 4.1.1	INTRODUCTION Nesting of Functions	4 - 1 4 - 1

Ę.

CONTENTS (CONT.)

	4.2.3 4.2.4 4.2.5 4.2.6 4.2.7 4.2.8 4.2.9 4.2.10 4.2.11 4.2.12 4.2.13 4.2.14 4.2.15	FUNCTION DESCRIPTIONS \$ALTERCASE Function \$CREATE Function \$DEFINE Function \$EXTRACT Function \$FIND Function \$HIGH Function \$INTEGER Function	$\begin{array}{c} 4-1 \\ 4-3 \\ 4-4 \\ 4-5 \\ 4-6 \\ 4-7 \\ 4-8 \\ 4-9 \\ 4-10 \\ 4-11 \\ 4-12 \\ 4-15 \\ 4-16 \\ 4-18 \\ 4-19 \\ 4-20 \\ 4-21 \\ 4-22 \end{array}$
APPENDIX	A	GLOSSARY OF TERMS	A-l
APPENDIX	В	MUMPS CHARACTER SET	B-l
APPENDIX	с	EXPLANATION OF MUMPS MESSAGES	C-l
APPENDIX	D	SYMBOL USAGE	D-1
APPENDIX	Е	CONVERSION TABLES	E-l

TABLES

TABLE	1-1	Special MUMPS Control Characters	1-2
	1-2	MŪMPS System Variables	1-11
	2-1	Summary of Numeric Expression Operators	2-2
	2-2	Summary of String Expression Operators	2-2
	3-1	Functional Relationship of MUMPS Commands	3-4
	4-1	Summary of Functions	4-2

·

.

PREFACE

The MUMPS-11 Language Manual is a reference manual designed to provide the MUMPS-11 programmer with complete and easily accessible information about all aspects of the MUMPS-11 Language. New users should refer to the Introduction to MUMPS-11 Language tutorial manual.

Chapter 1 describes the elements of the language including: the character set, programming modes, program structure, data modes, numbers, strings, literals, constants and variables.

Chapter 2 describes how to form expressions in MUMPS-11 and how they are evaluated.

Chapter 3 describes each MUMPS-11 Command including: its syntax, arguments, meaning and examples of use. This chapter is arranged for guick reference; each command begins on a new page with the command name in large bold type in the upper corner. Chapter 4 describes each MUMPS-11 Function including: its syntax, arguments, meaning and examples of use. This chapter is presented in the same format as Chapter 3.

Appendices provided include: Glossary of Terms, Character Set, Error Messages, Symbol Usage and Conversion Tables.

Associated Documents include:

Getting Started With MUMPS-11 DEC-11-MMGSA-A-D

Introduction to MUMPS-11 Language - Tutorial Manual DEC-11-MMLTA-C-D

MUMPS-11 Programmer's Reference Card DEC-11-MMPCA-C-C

> MUMPS-ll Programmer's Guide DEC-ll-MMPGA-D-D

MUMPS-11 Operator's Guide DEC-11-MMOPA-D-D

ACKNOWLEDGMENT

MUMPS-11 is an integrated system comprised of an interactive programming language, a data management facility and a multi-user time sharing executive, developed by Digital Equipment Corporation for the PDP-11. Meditech Corporation contributed to the original development of MUMPS-11. Interpretive Data Systems, Inc., assisted in the Version 4 developments.

The language is a dialect of MUMPS (Massachusetts General Hospital Utility Multi-Programming System) which was developed at the Laboratory of Computer Science at Massachusetts General Hospital and is supported by Grant HS-00240 from the National Center for Health Services Research and Development.

FOREWORD

MUMPS-11 is an interactive single language, multi-user time-sharing system that allows access to a common data base. The capabilities of the system are heavily oriented towards string manipulation using a high level language. The system relieves the user of any concern for programming peripheral devices or for structuring data bases in the traditional sense.

Language processing by the system is in every sense interpretive. Each line of code undergoes identical processing each time it is executed (intermediate code is not generated). The MUMPS application programmer is relieved of all the burdens associated with driving peripheral equipment or the programming of assembly language. He may concentrate his energies to the analysis aspects of his problem. His major problems are concerned with developing proper logical hierarchy for his data base, and developing efficient logic for his data processing requirement.

The MUMPS language is supported by a stand-alone operating system. In addition to implementing the MUMPS language and providing all operating system capabilities, the system affords the user a unique data base structure and access method. Data which is referred to symbolically is automatically stored and linked in a tree structure. The physical allocation of mass storage for the tree structured data base is accomplished by the operating system. The data base thus created is available to other users in the system.

DOCUMENT CONVENTIONS

Symbol	Definition
bve	A Boolean valued expression is an expression which is interpreted as either TRUE or FALSE depending on whether its result is a non-zero or zero value respectively. The standard value for TRUE created by MUMPS is01.
gvar	A global variable is a variable which is an element of a global.
lvar	A local variable is a variable which is temporary and resides in the user's partition.
nve	A numeric valued expression is an expression which, when evaluated, yields a numeric result within the range of valid MUMPS-11 numbers.
pnam	A program name consists of any legal identifier, the first character of which may be a % to irdicate a library program name.
spn	Any valid Step or Part number.
sve	A string valued expression is an expression which results in a string of ASCII characters which does not exceed maximum string length of 132 characters.
svl	A string variable or literal (a more specific case of sve).
-	Universal symbol for line terminator. Line terminators for terminals are either Carriage Return or ALTMODE.
L	A single space.
{ }	Fields described within braces are optional.
	Vertical bars are used to contain a list of options among which a single choice must be made.
	(Continued on next page)

Symbol

Definition

UPPER CASE/ lower case characters upper case characters indicate elements of the language which must be used exactly as shown. Lower case characters indicate user supplied elements (sve, nve, etc.) or letters in a command name which may be omitted.

. . . .

The punctuation characters ,... are used to indicate optional continuation of a command argument list in the form of the last specified argument.

UNDERLINING

All examples showing keyboard (i.e., Direct Mode) input are underlined.

CHAPTER 1

ELEMENTS OF THE LANGUAGE

A MUMPS-ll program is a sequence of symbolic statements which the MUMPS Language Interpreter translates for execution by the operating system.

A command is the basic unit of expression in the MUMPS Language. Commands have one or more elements. The first is a mnemonic which characterizes or symbolizes the action to be performed. Examples: GOTO, SET. The other elements in a command are called arguments, and they specify the objects of the action to be performed.

There are six functional categories of MUMPS commands.

Category

General Function

- Assignment Commands Assign values to symbolic representations.
- Control Commands Govern the sequence in which commands are executed.
- Input/Output Commands Direct the input and output of data to and from the various devices in the hardware environment.
- Editing Commands Permit the examination, modification, and storing of programs.
- Debugging Command Facilitate the creation and maintenance of MUMPS programs.
- Timesharing Commands Permits database timesharing protection.

The format and syntax of MUMPS commands are described in detail in Chapter 3.

1.1 CHARACTER SET

All MUMPS-11 programs are constructed of symbolic characters which form the elements of the language. MUMPS programs use the 64-character graphic subset of ASCII, along with the special control characters listed in Table 1-1. Characters that are used as data may be selected from the entire 128-character ASCII set. Ordinarily, however, those listed in Table 1-1 will appear in language elements only. Appendix B lists the ASCII character set.

ELEMENTS OF THE LANGUAGE

Table 1-1 Special MUMPS Control Characters

Name	Function
NUL	Line Terminator (internal)
Carriage RETURN	Line Terminator (external)
ALTMODE	Line Terminator (external)
Line Feed	Line Terminator (external)
Form Feed	Line Terminator (external)
Vertical Tab	Line Terminator (external)
DEL(Rubout)	Delete Character (prior to typing terminator)
CTRL U	Delete Line (prior to typing terminator)
CTRL O	Suppress output to terminal
CTRL C BREAK Key	Sign-on signal by interrupt current operation

1.2 PROGRAMMING MODES

There are two operating modes available to the programmer: Indirect Mode and Direct Mode. Indirect Mode is the mode in which MUMPS executes a stored program. Most MUMPS commands may also be interpreted outside the context of a stored program. In Direct Mode, such commands are executed immediately after entry from a terminal, much like the operation of a desk calculator. Direct Mode is used when creating, modifying, or storing MUMPS programs.

1.3 PROGRAM STRUCTURE

A MUMPS program consists of one or more uniquely numbered lines of commands and arguments, and comments. These lines, called Steps, are terminated by either Carriage RETURN, ALTMODE, or ESCape (symbolized in this manual by a \checkmark). Each program Step is stored in the user's memory partition for subsequent execution in Indirect Mode. The general format for a step is:

{Step Number } {command arguments} {; comment}

A line of commands not having a Step Number is called a command line and is executed in Direct Mode immediately after it is entered from a terminal. Neither a Step nor a command line may contain more than 132 characters. Specific rules for command syntax are provided in Chapter 3.

1.3.1 Step Numbers

A Step Number is used to identify each line of a MUMPS program. Step Numbers establish the fundamental sequence of program execution. Within a given Part (Section 1.3.2), each line of a program is executed sequentially in ascending Step Number order (assuming, of course, that no Control Commands (Section 3.3) were encountered).

A Step Number is a positive number in the range 0.01 through 327.67. The fractional part of a step number must be non-zero (e.g., 1.00, 198.00, etc., are illegal). Unless explicitly stated in the appropriate command argument, user program execution begins with the Step having the lowest non-zero integer. Step numbers in the range 0.01 through 0.99, though normally used to contain program comments, can contain executable commands; however, control must be explicitly transferred to these steps via arguments to the commands: GOTO, DO, CALL, OVERLAY, and START.

Examples of valid Step Numbers are:

34.87 1.01 .76 08.88

1.3.2 Part Numbers

All Steps having a common integer base form a Part. Parts are used to form program modules, each module specifying a particular procedure within a program. A program may have one Part or many Parts, as the programmer desires. Each Part is a distinct entity with regard to program execution. Execution control is limited to those steps within a Part, and Control Commands such as GOTO, DO, OVERLAY, etc., must be used to effect transfer of control outside of a Part. All Steps in a Part may be collectively referenced by the Part Number alone.

For example:

The series of Steps:

2.01 2.04 2.10 2.87 2.99

can be referred to as Part 2. The command GOTO 2 would cause all Steps in Part 2 to be executed.

1.4 DATA MODES

/

MUMPS-ll interprets all data in one of two ways: either as numeric quantities, such as might be used for calculation, or as strings which simply impart their inherent symbolic meaning, such as names and addresses. 1.4.1 Numbers

Numbers in MUMPS are signed, fixed-point, two-place decimal quantities in the range ± 21474836.47 [or $-(2^{31}-1)/100 \le n \le (2^{31}-1)/100$].

On input from a terminal or other device, numeric strings used arithmetically which are outside the specified range, are flagged with the following error messages:

MXNUM Integer portion too large MINIM Fractional portion more than 2 places

Numbers that are stored internally as intermediate results during processing must also conform to the specification, except that decimal fractions are truncated to two places. (No error is created within the system.)

On output, a sign is printed only for negative guantities. Integer guantities are printed without decimal point and trailing zeroes in the fractional part. Decimal fractions are printed with a single leading zero in the form: 0.nn.

Examples of legal numbers are:

.8 0.25 100.00 -.01 025. -73256

1.4.2 Strings

A string is any contiguous sequence of legal MUMPS characters which is to be considered a single identifiable entity of data. Examples of strings are:

HELLO. MY NAME IS: 55 seconds 2,000,345,876,743.4738501 When in the course of human events... @\$#%¢764908!lPoutSFCerhcmAdAtwhS

1.5 IDENTIFIERS

An identifier is a string consisting of one to three alphanumeric characters. Identifiers are formed from the characters 0 - 9, the upper case alphabetics A through Z, and the percent (%) character. The first character must be either an alphabetic character or the % character. Remaining characters may be either alphabetic or numeric characters (the % character is legal in the first character position only). Identifiers are used as symbolic names for variables and programs as described later. Identifiers for System Library Programs and Library Globals, however, must use % exclusively as the first character.

Examples of identifiers are:

TST	%B6	М
A4R	811	8X
770		

1.6 EXPRESSING DATA VALUES

Program data values may be expressed in several ways in a MUMPS program. The basic units - string literals, numeric constants, and variables - represent single entities of data having either string or numeric values. Literals and constants cannot be altered during a program's execution; variables have whatever values are currently assigned to them. New values may be computed from known values of these data elements using MUMPS commands, functions, and operators which are described in succeeding chapters.

1.6.1 Literals

A literal is used to specify a string of characters which does not change from one execution of a program to the next. A literal may comprise any valid string of characters enclosed in guotation marks (""). A literal may not contain any of the following characters:

Quotation Mark	CTRL C	Line Feed
Carriage RETURN	DEL (Rubout)	Form Feed
ALTMODE	NUL	Verticl Tab
CTRL U		CTRL O

Examples of literals are:

"1234.1098+=" "THE ANSWER IS:" "G\$536svfjri'&PPk1;"

1.6.2 Constants

A constant is used to express a numeric guantity which does not change from one execution of a program to the next. A constant may consist of any valid MUMPS number (+21474836.47).

Example of constants are:

	2	3	•	9	C
			•	0	8
005	7	8	•	9	9
-	3	7	•	6	9

1.6.3 <u>Variables</u>

A variable is a symbolic representation of a logical storage location. Unlike literals and constants, variables are used to store data which may be altered during a program's operation. Variables may contain either numeric or string data. Numeric data must be within the legal range for MUMPS numbers +21474836.47. String data must conform to the requirements for MUMPS character strings. Variables must be assigned symbolic names which are legitimate identifiers (see Section 1.5). Three types of variables can be created in MUMPS: Simple Variables, Subscripted Variables, and Global Variables. Variables are created, modified, and deleted using the SET, READ, KILL, and XKILL commands described in Chapter 3.

Examples of variables are:

A X37 SDF M4Z %X

System Variables are a fourth type of variable in the MUMPS system. These variables, maintained by the operating system, contain general system information for use by all MUMPS programs. System variables are "read only"¹ variables and cannot be altered as can normal variables. These variables use a dollar sign (\$) as the first character of their names.

1.6.4 Subscripts and Arrays

A subscript is a numeric valued expression (nve) enclosed in parentheses that is appended to a variable name to uniquely identify a data element residing under that variable name. All the subscripted variables residing under a common name are collectively referred to as an array. An array may consist of either subscripted local variables or subscripted global variables (Sections 1.6.6.2 and 1.6.7.1).

The following is an example of an array with a single level of subscripting:

DOG (0.1) DOG (3.5) DOG (34.76) . . . DOG (nnnn.nn)

An example of a global array with multiple subscripting levels is:

*ACT (1,1)
*ACT (1,1,1)
*ACT (1,2)
*ACT (1,2,1)
*ACT (1,2,2)
*ACT (1,2,2)
*ACT (1,3)

The value of a subscript must be a positive number in the range: 0 through 20,971.51.² Subscripts may consist of constants, other

1. Exception: \$Error is "read/write".

2. The \$HIGH function (Section 4.2.6) permits an exception to this rule.

variables (which may be subscripted), and expressions (described in Chapter 2). In addition, string variables and literals (svl) may also be used for subscripting. However, the \$CREATE function (described in Chapter 4) must be used to convert the string to a unique number.

1.6.5 Sparse Arrays

A sparse array is an array in which only those elements that are explicitly defined or that are required to support the array structure actually exist. Unlike other languages that may require a declaration of the maximum size of an array to preallocate storage space, MUMPS dynamically allocates storage for all arrays only as needed, thus conserving storage space. If a program defines an array which has the following elements,

A (4) A (102)

A (345)

only these three elements actually occupy storage space. A program is penalized for occupying too much space when, indeed, there is no space left.

A local array can only have one level of subscripting.

1.6.6 Local Variables

Local variables are variables which reside in the same partition as the commands or Steps which created them. These variables are accessible only to that partition. Local variables are normally used to contain intermediate or transient data which is not to be saved from one execution of a program to the next. There are two types of local variables: simple and subscripted.

1.6.6.1 Simple Variables - A simple variable is a local variable which is not subscripted. Examples of simple variables are:

ABC HAT R45 X %D

1.6.6.2 <u>Subscripted Variables</u> - A subscripted variable is a local variable which is followed by one subscript and can be used to form a one-dimensional array. Both subscripted variables and local variables may share a common name. Thus, it is possible for both the array ABC as well as the simple variable ABC to exist simultaneously. The programmer should exercise caution when naming variables in this way, since the KILL Command does not distinguish between the two types when no subscript is specified (see Section 3.4.14).

Examples:

AGE	(AGE)	AGE	(ABC (DEF))
AGE	(2.45)	ABC	(2876)
AGE	(A+3.2/T)	ABC	(4+B(C*F)/0.89)

1.6.7 Global Variables

1.6.7.1 <u>Structure</u> - MUMPS uses one or more disk devices as the primary data storage medium. Access to this storage is gained through the use of global variables (or global nodes). Like local variables, they are created simply by reference in a program or command line. Global variables can be either simple or subscripted. When they are subscripted, the resulting arrays are sparse arrays. Unlike local variables, global variables provide permanent storage and can be accessed by more than one user.¹ Furthermore, there is no limit to the number of levels of subscripting that can be used in forming global arrays permitting the creation of hierarchical data structures that schematically look like inverted trees. Global variables may possess either a string or a numeric data value. In addition, when used in an array, they may also serve as pointers to variables at a lower level in the tree structure.

The naming conventions for global variables are the same as for local variables, except that a circumflex (^) or up-arrow (+) must precede the name. Multiple subscripts are separated from each other by a comma. The following example should clarify this discussion.

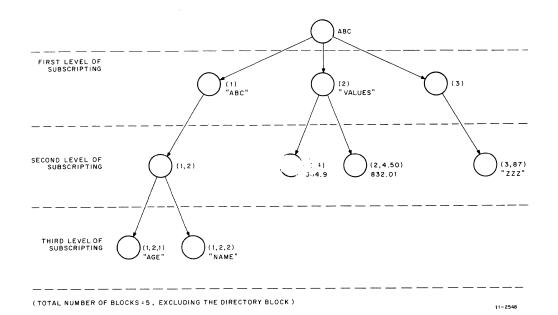
In the array <code>†ABC</code>, assume the following elements are defined:

Variable Contents

+ABC +ABC (1) "ABC" +ABC (1,2,1) "AGE" +ABC (1,2,2) "NAME" +ABC (2) "VALUES" +ABC (2,4) 364.9 +ABC (2,4.50) 832.01 +ABC (3,87) "ZZZ"

A diagram of this array would look like this:

1. As described in MUMPS-11 Programmer's Guide.



Note that there are some global nodes which exist solely to point to a node which contains data. Such is the case with \uparrow ABC, \uparrow ABC (3) and \uparrow ABC (1,2). These nodes are defined implicitly. Other variables such as \uparrow ABC (1) and \uparrow ABC (2) contain both data and a pointer to data at a lower level. Still other variables, those at the lowest level of a branch in the tree, may contain only data. Such is the case with \uparrow ABC (1,2,1), \uparrow ABC (1,2,2), \uparrow ABC (2,4), etc.

A secondary feature of globals is that the top or highest node of a global, in addition to storing the global name and pointers to lower levels, can be used to store auxiliary numeric or string data, like any other variable. Thus:

SET ABC="THIS GLOBAL CONTAINS SALARY DATA"

1.6.7.2 <u>Naked Reference</u> - The naked reference is a facility within the language that permits the programmer to avoid excessive disk accesses during program operation. Each time a regular global variable reference is made (e.g., SET_A=+ABC (1,2,1)), a physical disk access is performed to bring the disk block containing that global variable into memory. Since global variables at the same level of subscripting reside in the same or a related disk block, a physical access is not always necessary when accessing globals at the same level. Using the naked reference, disk accesses are made only when the subscripting level is changed, or when a "continuation block" at the same level must be read-in to locate the desired variable.

In form, only the up-arrow and subscripts are explicitly stated; the global name is assumed from the last global reference made. The first stated subscript in the naked reference replaces the last subscript stated in the previous reference. The first stated subscript is assumed to be at the same level as that of the previous one. Thus, in the last example, if a reference to *ABC* (2) has been made and *ABC* (1) is to be accessed next, only the subscript need be specified as in:

 $SET _ A = \uparrow (1)$

Similarly, if [†]ABC (1,1,2) is to be accessed next, then:

SET = A = + (1, 1, 2)

is all that is required. In this case, however, a disk access is required since the subscripting level has changed.

By far the most common errors that occur in the use of global arrays stem from the incorrect use of the naked reference. The following examples illustrate some of the problems that may be encountered. These examples represent only a few of the many possibilities for producing erroneous results when using the naked reference. It is a powerful tool, but one that must be used cautiously.

Example

> IF \$D(+A(I,J))=0 SET +(J)=VAL

In this case, the user is testing the status of +A (I,J) by means of the \$DEFINE function. If \$DEFINE returns a zero value, that node is undefined. The user then reasons that since \$DEFINE has brought him to the desired level, he is safe in using the naked variable. Incorrect!! The user has no way of knowing where the search has ended and thus cannot know the current level. For example, the search may have ended at the first level if no +A (I) node was defined. To be safe, the user should use the full reference as in:

>IF \$D(tA(I,J))=VAL

Of course, if \$DEFINE returns a non-zero result, the use of naked variables is perfectly safe.

Example

2.01 SET +G(I.J.K)=+(K)+1

This command string is legal, but the result will not be what the user desires if his intent is to increment the global specified to the left of the equal sign. The problem lies in the order of evaluation that MUMPS uses for processing a SET command string. The first side of the equal sign (=) to be evaluated is the right side. The naked reference in this case will access the level last reached, which is not necessarily the same as G (I,J,K) on the left side of the equal sign.

The correct form is:

2.01 SET +(K) =+G(I,J,K)+1

Further information on the structure and use of globals is provided in Introduction to MUMPS-11 Language and MUMPS-11 Programmer's Guide.

1.6.8 System Variables

A number of special "reference only" variables are defined within the system to control the flow of information and to provide system information to MUMPS application programmers and users. These variables, called System Variables, are maintained and updated by the system. They can be examined by various MUMPS commands (TYPE, SET, etc.) but, except for \$Error, they cannot be directly altered by SET or READ commands. When referencing System Variables in MUMPS programs only the dollar sign and the first character after it need be used (e.g., TYPE \$I). Table 1-2 defines the System Variables.

Variable Name	Description
\$Address	<pre>\$A is used with device I/O. When DECtape is the currently ASSIGNed device, \$A contains an integer which is the address of the next character to be read or written (range of \$A=0-294,911). When magtape is the currently ASSIGNed device \$A contains an integer whose bit pattern displays the Magtape Hardware Status Register (drive status register for the TJUI6). When the Sequential Disk Processor is the currently assigned device, \$A contains either the current disk block address or the error status. When a terminal is the currently assigned device, \$A contains the error status. When another processor (CPU) is the currently ASSIGNed device, the low order byte of \$A contains a count of unsuccessful I/O transmission (message state only), and the high order byte describes error conditions (message and terminal state). Refer to the MUMPS Programmer's Guide, for bit assignments.</pre>
\$Byte	When the Sequential Disk Processor is the currently assigned device, \$B and \$H contain the location (byte address) of the next character to be read or written, according to the formula. ADR = \$H*256+\$B Where \$H = 0 or 1 (page) and \$B = n, 0 <n<255 (byte="" in="" page)<="" td=""></n<255>
\$Date	<pre>\$Date contains the date as an integer in the form: (yy*500)+ddd where: yy = Year - 1900 ddd = Number of days since Dec 31 This value is incremented by one when the \$T variable is incremented to midnight (86,400 exercise)</pre>
\$Error	seconds). The system sets the contents of \$E to negative nve which denotes the type of error incurred. The programmer may optionally set this variable to an spn to control his own error processing. Refer to the MUMPS-11 Programmer's Guide for

Table 1-2 MUMPS-11 System Variables

details.

ELEMENTS OF THE LANGUAGE

Table 1-2 (Cont.) MUMPS-11 System Variables

Variable Name	Description
\$Half	See \$Byte.
\$I/O device	\$I contains an integer which is the number of the device which is currently ASSIGNed (i.e., as specified by the last argument of the last ASSIGN command issued). At log-in time, \$I contains the I/O device number of that terminal (Principal I/O Device). After a System Error, or UNASSIGN and ASSIGN commands, \$I is set to the number of the principal device.
\$Job Status	\$J contains a number, some of the bits of which specify the current status of programming mode, CTRL C/BREAK recognition, and timed READ overruns. In addition, the ASSIGN and PRINT Commands can be used to alter the bits in \$J that control the reception or inhibition of CTRL C or BREAK, the updating of Library Programs and Library Globals, and the writing of memory or disk locations via the VIEW Command. Refer to the MUMPS-11 Programer's Guide for \$J bit assignments.
\$Location	\$L contains the number of the program step currently being executed.
\$Random	\$R contains an integer in the closed interval 0 to 32767. The value of \$R in this interval is effectively random and changes with each reference of \$R.
\$Storage	\$S contains an integer which is the number of free byte (character) locations remaining in the user's partition.
\$Time	<pre>\$T contains an integer which is the number of seconds elapsed since midnight (range = 0 - 86,399). \$T is incremented each second.</pre>
\$Where	The system sets \$W to the value of \$L when an error occurs and the user had previously SET \$E. If the user does not SET \$E, \$W contains 0.
\$X coordinate) \$Y coordinate)	<pre>\$X and \$Y are the x and y coordinates (output only) of the print-head or cursor position on non-mass storage I/O devices, such as the terminals, line printer and paper-tape punch.</pre>
	When a CPU-CPU device operating in message state is the currently assigned device, \$X contains the current message number in the range 1 - 15. This number is incremented by one each time a message is transmitted successfully. When the count reaches 15, the next successful transmission resets the count to 0. \$Y is not used and does not contain meaningful information.

CHAPTER 2

EXPRESSIONS

The term expression refers to the whole range of value descriptions which can be made in the MUMPS language. An expression is any legal combination of elements (operands) and operators. Expression elements include such basic language elements as literals, constants, simple variables and subscripted variables (including Global Variables and System Variables). Also included in this category are function references (defined in Chapter 4), and subexpressions, which are simply expressions enclosed in parentheses.

The following are examples of expression elements:

123.34	Constant
ABC	Simple Variable
"ABCD"	Literal
MX (5)	Local Subscripted Variable
↑XYZ (2,45.2,D)	Global Variable
\$ROOT (PQR)	Function Reference
(A+B (C/D))	Subexpression

The operators in an expression serve to represent various arithmetic, string, and logical operations of the MUMPS language. All operators except minus (-) and Boolean NOT (') are binary operations and therefore require two operands. The minus (-) and Boolean NOT operators are unary operations and require one operator only. Tables 2-1 and 2-2 list the MUMPS-11 expression operators.

The following are examples of MUMPS expressions:

A 234.53 A*B- (C/D) "10 CATS"@"SUP BOTTLES" "15 DOLLARS"+AMT/NET TOT=6.21/CD- (\$ROOT (G*RT/MQ)) A=C+V&X>S-T!AMT=5

EXPRESSIONS

Туре	Symbol	Operation
Arithmetic	+ - * / # `-	Addition Subtraction Multiplication Division Modulo Integer Division Minus (Unary)
Relational	<pre><</pre>	Less Than Greater Than Equality Less Than or Equal To Greater Than or Equal To Greater Than or Less Than or Not Equal To
Boolean	& ! '(apostrophe)	AND OR NOT (Unary)

Table 2-1 Summary of Numeric Expression Operators

Table 2-2 Summary of String Expression Operators

Туре	Symbol	Operation
Relational	[] ? =	Contains Follows Pattern Verification Equality
Concatenation	0	Concatenation

Intervening spaces between expression elements and operators are not permitted.

The following paragraphs explain the rules that govern the formation of expressions like those above and how MUMPS interprets them.

2.1 RULES FOR FORMING EXPRESSIONS

The following rules apply to the formation of all expressions:

- Literals, constants, variables, functions, and subexpressions are expressions.
- If A and B are expressions, then the following are expressions:
 - a. A binary operator B
 - b. Unary operator A
 - c. (A)
- 3. There are no expressions except those defined by 1. and 2. above.

2.2 DATA MODES

In the MUMPS language there are essentially two types or modes of data, numeric and string. Each of these data types is defined in Chapter 1. To summarize, numeric data are signed fixed-point quantities with two decimal places and are within the range ±21474836.47. String data are simply ASCII character groupings of 132 characters or less.

Internally, MUMPS uses a third format commonly denoted double precision floating point format for storing the results of a \$M function calculation. In the description on the following pages of expression evaluation, wherever a numeric to string value conversion is indicated, a floating point number is allowed, and the floating point value would be converted to a string value. However, conversion of a floating point number to a fixed decimal number is not allowed. Thus, although floating point numbers can be used with string operators, a floating point number cannot be used with arithmetic operators outside of a \$M function, and care should be taken when using the equality operator with a floating point number.

All expression operators except concatenation produce numeric results. In the case of expressions which use Relational or Boolean operators, evaluation produces either a True or a False result, which is represented in numeric form as either -0.01 (True) or 0 (False).

2.3 RULES FOR EXPRESSION EVALUATION

2.3.1 Order of Evaluation

All MUMPS expressions are evaluated in strict left to right order. There is no precedence among the expression operators except that a unary minus is evaluated before a Boolean NOT when they appear as adjacent operators.

2.3.2 Setting Precedence

Additional precedence is established through the use of parentheses. Parentheses are used to form subexpressions which are evaluated as a single element of the expression in which they appear. Within parentheses, evaluation is performed as described above.

Example:

(Where: R=intermediate result) in the expression B+C/D*E evaluation is:

 $B \rightarrow R_{0}$ $R_{0} + C \rightarrow R_{1}$ $R_{1} / D \rightarrow R_{2}$ $R_{2} * E \rightarrow R_{3}$

Adding parentheses to the same expression, B+(C/D)*E results in the division being performed prior to the addition as shown below:

 $B \rightarrow R_0$ $C/D \rightarrow R_1$ $R_0 + R_1 \rightarrow R_2$ $R_2 * E \rightarrow R_3$

Additional levels of precedence can be achieved by the nesting of subexpressions.

Although there is no logical limit to the depth of nesting, there are physical limits. These are:

- Physical line length not more than 132 characters can be used to construct the command line in which the expression resides.
- 2. Size of partition in which program is running each level of nesting uses four words of storage during evaluation.

Example:

Where: (R=intermediate result) in the expression B+((C/D)*E), evaluation is:

 $B \rightarrow R_0$ $C/D \rightarrow R_1$ $R_1 * E \rightarrow R_2$ $R_0 + R_2 \rightarrow R_3$

The precedence of evaluation between several subexpressions at the same level in an expression is also strictly from left to right.

Example:

Where: (R=intermediate result)

in the expression C-(X*Y)+W/(E-M), evaluation is:

 $C \rightarrow R_0$ $X * Y \rightarrow R_1$ $R_0 - R_1 \rightarrow R_2$ $R_2 + W \rightarrow R_3$ $E - M \rightarrow R_4$ $R_3 / R_4 \rightarrow R_5$

2.3.3 Automatic Data Mode Conversion

During expression evaluation, operands are converted as required from numeric to string data and vice-versa to conform to the data mode requirements of the associated operator. This process does not, however, alter the original mode of stored data (i.e., data in variables, literals, or constants).

Numeric values are converted to the equivalent string representation for string operations. A numeric value of 123.4 would be converted to the characters: 123.4.

String values are converted to numeric values for numeric operations. All leading numeric characters in the string, including +, - and decimal point (.), are changed to the corresponding numeric quantity within the range of MUMPS numbers. The first character that does not conform to the format of a MUMPS number terminates the conversion process; the accumulated value is taken as the result. Any leading zeroes in the resulting numeric value are discarded. Strings that do not contain leading numeric characters produce a 0 result. Thus:

12ABC → 12	-1.52A.B+→ -1.52
$ABC12 \rightarrow 0$.52A → 0.52
-1.011A →MINIM error	$002.5X \rightarrow 2.5$

2.3.4 Data Mode Of Results

The last operator in an expression determines the data mode of the result, either numeric or string.

Examples:

A/B@C→String Result

last operator

A@B/C →Numeric Result

last operator

2.3.5 Trailing Operator

An expression may contain a trailing operator to effect a change in the final result of evaluation from numeric to string and vice-versa. A plus (+) sign causes conversion to a numeric value and a commercial at (@) sign, which is also the concatenation operator, causes conversion to a string value.

2.4 OPERATOR DESCRIPTIONS

The following paragraphs specifically define the operations performed by each operator and show the data modes of both the operands and the results. Examples are also included where additional clarification is necessary. The mnemonics listed below are used as a shorthand necessary. notation in each description.

Mnemonic

nv

Definition

- Numeric Value this is a numeric quantity which may be either an intermediate or a final result.
- String Value this is a string quantity which may be SV either an intermediate or a final result.
- Numeric Valued Expression ELement this is a single, nvel identifiable numeric quantity that may be indicated by a local or global variable, a literal, or result from evaluation of a function or sub-expression.

svel String-Valued Expression ELement ---а single identifiable string quantity that may be indicated by a variable or literal, or result from evaluation of a function or sub-expression.

2.4.1 Arithmetic Operators

The arithmetic operators permit arithmetic computations to be performed. The symbols are defined as follows.

Legend:

Symbol

+ *

#

١

Operation

Addition
Subtraction
Multiplication
Division
Modulo - When both arguments of this operator are
positive, the resulting value is the remainder after
integer division. More formally, A#B is defined to
be

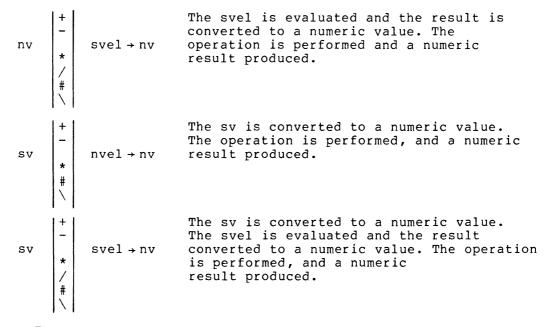
 $A-(A \setminus B*B) + (absolute value of B if A<0)$

The result is insensitive to the sign of B, and it is always positive. Integer Division - The result is the same as normal division except that the decimal portion is

Binary Forms:

truncated.

nv	+	A direct evaluation of the nvel is made. The operation is performed and a numeric result produced.
	/ # \	



Unary Forms:

When the minus (-) is used as a unary operator to indicate negation, it may prefix any element in an expression. Thus:

-nvel \rightarrow nv The resulting nv has a different sign but the same absolute value.

-svel \rightarrow nv The svel is converted to a numeric value then treated as above.

Examples:

Where: A=3; B=5; C=12; D=6

- 1. A+B- $(C/D) \rightarrow 6$
- 2. $A+B-C/D \rightarrow -0.66$
- 3. 3#5 → 3
- 4. -3#5 → 2
- 5. $3.4 \setminus 1.4 \neq 2$
- 6. "3214 MAIN ST"-802 → 2412

Analysis:

```
"3214 MAIN ST" → 3214
3214-802 → 2412
```

7. $23*"CAT" \rightarrow 0$ Since there are no leading numeric characters in "CAT", it is evaluated as numeric 0.

Analysis:

 $"CAT" \rightarrow 0$ 23*0 \rightarrow 0

8. "1234ABCDE6789"/"0002POIU" →617

Analysis:

"1234ABCDE6789" →1234 "0002POIU" → 2 1234/2 → 617

2.4.2 Relational Arithmetic Operators

The relational arithmetic operators permit the comparison of numeric or string quantities in an arithmetic manner. The results of expressions using these operators are either -0.01 to represent a True relation or 0, to represent a False relation.

Legend:

Symbol	Operator
< >	'Less Than' comparison 'Greater Than' comparison
<= or =<	'Less Than or Equal To' comparison
>= or =>	'Greater Than or Egual To' comparison
< >) or >< }	'Greater Than or Less Than' or 'Not Equal To' comparison

Forms:

nv	<pre></pre>	e or False	A direct evaluation of the nvel is made and the operation is performed. A numeric result is produced0.01 (True) or 0 (False).
nv	> >= < > svel → Tru	e or False	value and the operation is performed. A numeric result is produced0.01 (True) or 0
SV	<pre><</pre>	e or False	(False). The sv is converted to a numeric value and the operation is performed. A numeric result is produced0.01 (True) or 0 (False).

< The sv and svel are converted to > numeric values and the operation svel → True or False is performed. A numeric result is produced -0.01 (True) or 0 (False). >= sv >= < > Examples: Where: A=3; B=5; C=12; D=6; X=10 1. $A+B>C/D \rightarrow 0$ (False) Analysis: $A+B \rightarrow 8$ $8>C \rightarrow 0$ $0/D \rightarrow 0$ 2. $A+B>(C/D) \rightarrow 0.01$ (True) Analysis: $A+B \rightarrow 8$ $C/D \rightarrow 2$ 8>2 →0.01 (True) з. "3214 MAIN ST" <=802 → 0 (False) Analysis: "3214 MAIN ST" → 3214 3214<=802 →0 (False) 4. $25*"CAT" < >6 \rightarrow -0.01$ (True) Analysis: "CAT" $\rightarrow 0$ 25*0 →0 $0 < >6 \rightarrow -0.01$ (True) "23TSV"+"XYZ"<"78.04FARGH"+3 → 2.99 5. Analysis: "23TSV" →2.3 "XYZ" →0 23+0 →23 "78.04FARGH" →78.04 $23 < 78.04 \rightarrow -0.01$ (TRUE) -0.01+3 → 2.99 6. X > A > B > 0 (False) Analysis: $10>3 \rightarrow -0.01$ (True) $-0.01>5 \neq 0$ (False)

2.4.3 Relational Equality Operator (Arithmetic or String)

Relational Equality operations are signified by the use of the equal sign (=), and can be considered either arithmetic or string in nature, depending upon the type of operands used. The results of expressions using this operator are either -0.01 (True equivalence) or 0 (False equivalence).

Care should be taken when using a floating point number (created by a \$M function) with the equality operator. In such cases, the following rules govern.

- 1. If the 1st argument is a floating point number, it is interpreted as a string value.
- 2. If the 2nd argument is a floating point number and the 1st argument value is a fixed decimal numeric value, a MIXED error is generated.
- 3. If the 2nd argument is a floating point number and the 1st argument's value is a string value, a string conversion of the 2nd argument occurs.

The definition of equality when used with strings or fixed decimal numbers is given below.

Legend:

Symbol

=

Operation

Numeric or String Equivalence

Forms:

- $nv = nvel \rightarrow True or False$ A direct evaluation of the nvel is the operation A numeric result and is made performed. is produced, -0.01 (True) or 0 (False). $nv = svel \rightarrow True or False$ The svel is converted to a numeric value and a numeric comparison is made. A numeric result is produced -0.01 (True) or 0 (False). The sv is converted to a numeric sv = nvel → True or False
 - value and a numeric comparison is performed. A numeric result is produced -0.01 (True) or 0 (False).
- $sv = svel \rightarrow True \text{ or } False$ The svel is compared with the sv on a character-by-character basis. A numeric result is produced -0.01 (True) or 0 (False).

NOTE

The > or < operator cannot be used to make non-numeric string comparisons.

```
Examples:
Where: A=3; B=5; C=12; D=6
       1. A+B=C/D \rightarrow 0 (False)
             Analysis:
                     A+B → 8
                     8=12 \rightarrow 0 (False)
                     0/6 \rightarrow 0
       2. A+B=(C/D) \rightarrow 0 (False)
             Analysis:
                     A+B \rightarrow 8
                     C/D \rightarrow 2
                     8=2 \rightarrow 0 (False)
       3. "5DOGS"*5=25 \rightarrow -0.01 (True)
             Analysis:
                     "5DOGS" \rightarrow 5
                     5*5 → 25
                     25=25 \rightarrow -0.01 (True)
       4. -3+2= "ABCD234" \rightarrow 0 (False)
             Analysis:
                     -3+2 \rightarrow -1
                     "ABCD234" \rightarrow 0
                     -1=0 \rightarrow 0 (False)
       5.
             "JACOBS"="JACOB" \rightarrow 0 (False)
             Analysis:
```

The string JACOBS is not equal to the string JACOB.

2.4.4 Relational String Operators

The relational string operators provide facilities for determining the characteristics of string data. Results of expressions using these operators are either -0.01 to represent a True relation or 0 to represent a False relation.

Symbol

Operation

- [String Contains The string specified by left operand is examined for the occurrence of the string specified by the right operand. If a match is found the result is True (-0.01); otherwise the result is False (0).
-] String Follows The string specified by the left operand is compared character-for-character with the string specified by the right operand to establish relative position according to the MUMPS collating sequence. (Refer to

Symbol

Operation

Appendix B.) If the string specified by the left operand "follows" that specified by the right operand, the result is True (-0.01); otherwise the result is False (0).

?

Pattern Verification - The string specified by the left operand is examined for the occurrence of the character patterns specified by the Pattern Specification Codes (psc) contained in the right operand. If a matching condition exists the result is True (-0.01), otherwise the result is False (0). Pattern Specification Codes may be preceded by a single decimal integer (n) in the range 0 - 9 to specify the number of occurrences of a particular character type. If 0 is specified, the associated character type is ignored. If no number is specified an indefinite number of characters of the specified type are accepted.

Code

Meaning

А	Verify upper case alphabetics
В	Verify lower case alphabetics
С	Verify upper and lower case alphabetics
D	Verify numerics
М	Verify numerics and upper case alphabetics
N	Verify numerics and lower case alphabetics
0	Verify numerics and upper and lower case alphabetics
	Verify punctuation
Q	Verify punctuation and upper case alphabetics
R	Verify punctuation and lower case alphabetics
S	Verify punctuation and upper and lower case
	alphabetics
т	Verify numerics and punctuation
U	Verify numerics, punctuation and upper case
	alphabetics
V	Verify numerics, punctuation and lower case
	alphabetics
W	Verify any character

All characters which are not strictly alphabetic or numeric are considered to be punctuation. Literals may also be used to verify the occurrence of specific characters in a string.

Forms:

nv	[nvel →True or Fa	The nv is converted into its string equivalent. The nvel is evaluated and the result converted into its string equivalent. The comparison is made, and a numeric result produced: -0.01 (True) or 0 (False).
nv	[svel→True or Fa]	The nv is converted into its string lse equivalent, the comparison is made and a numeric result produced: -0.01 (True) or 0 (False).
SV	[nvel→True or Fa]	The nvel is evaluated and the lse result is converted to its string equivalent, the comparison made, and a numeric result produced: -0.01 (True) or 0 (False).

sv

,

[svel→True or False numeric result produced: -0.01 (True) or 0 (False).

CAUTION

If the svel is not a variable or literal
(i.e., it results from the evaluation of
a function or subexpression), there is a
possibility that the internal string
accumulator used by the expression
evaluator, may overflow thus terminating
program operations with a MXSTR error.
sv?n psc, n psc, ... → True or False
The string is examined in
accordance with the pattern
specification code(s) to the
right of the operator and a
numeric result is produced:
-0.01 (True) or 0 (False).
nv?n psc, n psc, ... → True or False
The nv is converted to its

The nv is converted to its string equivalent, the string is examined in accordance with the pattern specification code(s), and a numeric result is produced: 0.01 (True) or 0 (False).

Examples:

1. Where: A = 3; B = 500A+B[50 \rightarrow True

Analysis:

A+B → 503	
503 → 503	convert numeric to string
50 → 50	convert numeric to string
503[50 → -0.01 (True)	string 503 contains 50

2. Where: A = "ADAMS JQ" B = "ADAMS JA" A]B \rightarrow -0.01 (True)

Analysis:

The left string is compared on a character for character basis to the right string. The result is True since "Q" follows "A" in the collating sequence. (Refer to Appendix B.)

Where:	А	=	"JONES	J"
	В	=	JONES	J"
A]B → Fa	als	se		

Analysis:

The comparison is made as above but a False result is produced since the strings are identical. To absolutely establish equality, a relational equality operation must be performed. Thus $A=B \rightarrow True$.

3. Where: DAT = "04/23/72" DAT?2D"/"2D"/"2D → -0.01 (True)

Analysis:

The string contained in DAT is examined for a pattern consisting of 2 numeric characters followed by a slash (/) followed by 2 numeric characters followed by another slash (/) followed by 2 numeric characters. Note the use of literals to verify specific characters.

2.4.5 String Concatenation Operator

The string concatenation operator (@) permits the joining together (concatenation) of expression elements to form strings. The string vaue represented by the right operand is appended to the string value represented by the left operand.

Forms:

nv@nvel → sv	The nv is converted to its string equivalent. The nevel is evaluated and the result is converted to its string equivalent. The operation is performed and a string result produced.
nv@svel → sv	The nv is converted to its string equivalent and the svel is evaluated. The operation is performed and a string result produced.
sv@nvel→ sv	The nvel is evaluated and the result is converted to its string equivalent. The operation is performed and a string result produced.
	The such is such as the expension menformed

sv@svel \rightarrow sv The svel is evaluated, the operation performed, and a string result produced.

Examples:

- 1. "CAT"@"SUP" → CATSUP
- 2. Where: MO = 4DA = 22YR = 72

 $MO@"/"@DA@"/"YR \rightarrow 4/22/72$

3. Where: B = 6C = 2

"THE RESULT IS "@(B>C) \rightarrow THE RESULT IS -0.01

2.4.6 Boolean Operators

The operators described below permit the construction of Boolean expressions using the AND (conjunction), OR (disjunction) and NOT (logical complement).

EXPRESSIONS

Operator		Operation				
æ	AND - form the operation		(logical product) of			
!	OR - forms	OR - forms the Boolean inclusive OR (logical sum)				
of the op (apostrophe) NOT - for (unary op		ns the logical complement of the operand				
Boolean Truth Table						
Where: True = -0.01 False = 0 N = any number including True and False M = any nonzero number						
AND		OR	NOT			
True & Fa False & T			'False=True			

The AND and OR operations are performed on a bit-by-bit basis on two 32-bit quantities which allows either simple evaluation of True and False quantities or complex masking operations (by knowledgeable system programmers). The NOT operator is a logical rather than a bit-by-bit complement. As shown above, the complement of a False (0) value is True (-0.01) but, by convention, the complement of any non-zero quantity, including True, is always False (0). A true bit-by-bit complement of a value can be accomplished using unary minus, thus:

-N-0.01

All operands used with Boolean operators are assumed to be numeric. Operands which are string values are evaluated and converted to a numeric value in accordance with the rules for mode conversion (see Section 2.3.3). The results of Boolean operations are always numeric.

Binary Forms:

nv	& !	nvel → nv	The operation is performed and a numeric result produced.
nv	& !	svel → nv	The svel is evaluated and the result converted to a numeric value. The operation is performed and a numeric result produced.
sv	& !	nvel → nv	The sv is converted to a numeric value; the operation performed, and a numeric result produced.
sv	& !	svel → nv	The sv is converted to a numeric value. The svel is evaluated and the result is converted to a numeric value. The operation is performed and a numeric result produced.

Unary Forms:
NOT is a unary operator and may prefix any element in an expression.
'nvel →nv The nvel is evaluated and, if the result is either True or False, its sense is reversed. Any other value of the nvel produces False.
'svel →nv The svel is evaluated and its result is converted to a numeric value. If the value is either True or False, its sense is reversed. Any other value produces False.
Examples:
Where: $A = 4$; $B = 2$; $X = 8$; $C = 3$
1. $(A>B) \& (A (True)$
Analysis:
4>2 → -0.01 (True) 4<8 → -0.01 (True) True & True → -0.01 (True)
2. '(A+C)!('X-'C)!("12CATS">"10") → -0.01 (True)
Analysis: 4+3 → 7 '7 → 0 '8 → 0 '3 → 0 0-0 → 0 0!0 → False "12CATS" → 12 12>10 → -0.01 (True) 0!-0.01 → -0.01 (True)
2.4.7 Trailing Data Mode Operators
A trailing operator may be appended to the last element in any expression to ensure the data mode of the final results of the expression. Operator Operator
<pre>@ Convert the data mode of the expression result to a string value.</pre>
+ Convert the data mode of the expression result to a numeric value.
Rowman.

Forms:

sv+ →nv	The sv is converted to its numeric equivalent.
nv+ →nv	The operation is ignored since the operand is already numeric.
nv@ →sv	The nv is converted to its string equivalent.

sv@→sv The operation is ignored since the operand is already a string.

Examples:

Where: A = 100, B = 2, C = "00"

- 1. A+B@ → "102"
- 2. A>B@ → "-0.01"
- 3. A/B@C+ → 5000

CHAPTER 3

COMMANDS

INTRODUCTION

A command is the principal algorithmic component of the MUMPS language and consists of one or more elements the first of which is a mnemonic that characterizes the action or procedure to be performed.

Examples:

GOTO, READ, SET, OVERLAY

Any remaining elements in a command are arguments and their delimiters, and special symbols. Arguments specify a logical entity, such as a variable or expression to or upon which the action of the command is directed.

3.1 RULES FOR COMMAND SYNTAX

- 1. Commands which are to be executed immediately (Direct Mode) do not use Step Numbers. The first character of the command is the first character on the line following the system's right angle bracket (>) prompting symbol.
- Commands which are to be executed as part of a stored program (Indirect Mode) are preceded by a Step Number. A command is separated from a Step Number by a single space.
- 3. Each command may be abbreviated to its first letter. Furthermore, to do so saves partition space since only the first character is necessary but all succeeding characters up to the next space (__) character are stored. Care should be used when abbreviating commands to avoid confusing certain commands which are executable only in Direct Mode with others which can only be executed in Indirect Mode. For example:

E_2.5

In Direct Mode it means: ERASE step 2.5. In Indirect Mode it is read as: ELSE, and produces a syntax error, since 2.5 is not a valid command.

- A command is separated from its argument or argument list by a single space.
- 5. Multiple arguments to a command are separated from each other by commas.

- 6. Multiple commands on a line must be separated from each other by a single space.
- 7. Certain commands permit the optional use of an argument or argument list. Note that the ELSE command is an exception, only one intervening space is allowed. If such a command is not the last command on a line, and is to be used with no argument list, it must be separated from the next command by two spaces.
- 8. Program comments may be appended to say command line. When used, they must be preceded by a semicolon (;). The semicolon may be separated from the preceding command argument list or Step Number by an optional space.
- 9. The indirection syntax operator, symbolized by either underscore (__) or back arrow (+), provides dynamic command argument definition. In form, a command's argument is replaced by the symbol __ or + immediately followed by a variable name. The variable must contain a string that is a syntactically correct argument or argument list. The argument(s) can be followed by one or more commands and their arguments (excluding the QUIT command). During execution, the contents of the variable are interpreted accordingly.¹

Example: where: ARG = "15+3/6"

1.20_TYPE_ +ARG - The contents of ARG are evaluated as the argument and the result is 3.

10. An optional Boolean Valued Expression preceded by a colon (:bve) can be used to specify conditional execution of certain commands and command arguments.

Examples: 2.03_GOTO_3:A>B - control is transferred to Part 3 if the contents of 'A' is greater than the contents of 'B'.

10.21_WRITE:A=B_2 - If A=B, all the Steps in Part 2 are written out to the currently assigned I/O device.

11. The colon can also be used to specify alternate forms of certain commands.²

Example: 6.30 READ X:5 - is a 'timed' READ.

1. Refer to Section 3.3.13 for further information on the indirection syntax.

^{2.} Refer either to Table 3-1 or to the specific command descriptions (Sections 3.3.1 through 3.3.27) to determine the applicability of this feature.

3.2 FORMAT CONTROL

The following special symbols are used with the PRINT, READ, and TYPE commands to effect format control:

Symbol	Description
#	Number sign is used as a format control character to initiate a Page Feed or a FORM Feed on an output device.
!	Exclamation point is used as a format control character to initiate a Carriage-RETURN-LINE- FEED (CRLF) sequence on an output device.
?	Question mark specifies borizontal tabulation (output only) on devices such as the terminals, line printer and paper-tape punch. The ? symbol is followed by a nve to specify the number of spaces from the absolute left margin. Form: ?nve.

When these symbols appear consecutively on a line, the intervening commas, normally required to separate command arguments, can be omitted.

3.3 DESCRIPTIONS OF MUMPS COMMANDS

MUMPS commands fall into six functional groups as shown in Table 3-1 below. The following paragraphs describe each command and its argument. Examples are provided for clarification. The commands are presented in alphabetical order for easy reference.

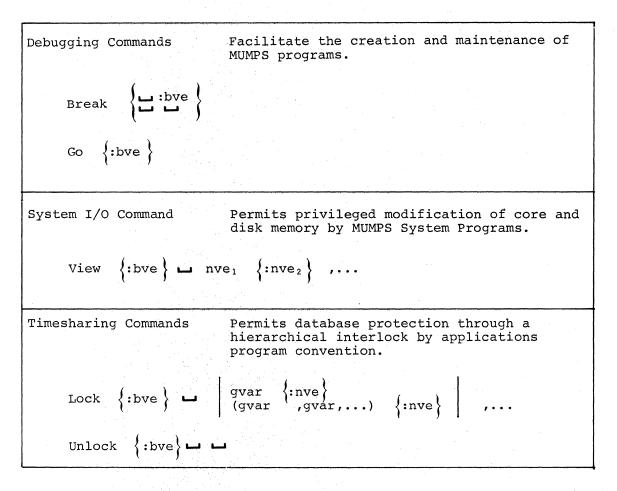
Table 3-1 Functional Relationship of MUMPS Commands

Assignment Commands Assign and deassign values to symbolic representations. Set {:bve} • var=expression,... Kill {:bve} { Xkill {:bve} ulvar,... Control Commands Govern the sequence in which commands Steps, Parts, and related programs are executed. Goto {:bve} _ spn {:bve} ,... Do $\{:bve\}$ \square $\begin{vmatrix} spn \\ svl \\ svl \\ \end{vmatrix}$; bve $\{:bve\}$,... If bve,... next command For $ivar = \{nve_1 \ \{:nve_2 : nve_3\}, \dots\} \ \{nve_1 : nve_2\}$ WHILE UNTIL • bve • next command Else - next command Call {:bve } • pnam {:spn} ,... Overlay {:bve} _ pnam {:spn} Start {:bve} \square pnam {(nve)} {:spn} ,... Quit {:bve} Hang {:bve} • nve {:bve} ,... Halt {:bve } u u

Input/Output Commands Direct the input and output of data to and from the various devices in the hardware environment.
Type {:bve} $\left\{ \begin{array}{c} \ \ \ \ \ \ \ \ \ \ \ \ \ \ \ \ \ \ \$
Read {:bve} \sqcup var {:nve} ,
Print {:bve} - nve literal format ,
Write $\{:bve\}$ $\{\sqcup {spn_1} {:spn_2} \}$, $ \}$
Assign $\{:bve\} \sqcup$ $\begin{bmatrix} nve_1 \\ 0:bve \end{bmatrix}$ $\left\{ \begin{array}{c} :sve\{:nve_3\{:nve_4\}\} \\ :nve_2\{:nve_3\} \end{bmatrix} \right\}$,
Unassign {:bve} _ nve,
Editing Commands Permit the examination, modification, and storage of MUMPS programs.
Modify $\{:bve\}$ \square $\begin{cases} spn: sve \\ spn: sve_1 \\ sve_2 \\ \end{cases}$
Erase $\{:bve\}$ $\{:spn\}$ $\{:spn\}$ $,$
Load {:bve } {
File {:bve} { upname , }

Table 3-1 (Cont.) Functional Relationship of MUMPS Commands

	Table 3-1 ((Cont	z.)	
Functional	Relationship	of	MUMPS	Commands



ASSIGN

3.3.1 ASSIGN Command

Mode: Direct or Indirect

Syntax: nve_1 $:sve {:nve_3 {:nve_4}}$ Assign ${:bve}$ 0:bve $:nve_2 {:nve_3}$

Description:

This command permits one or more I/O devices (DECtape, Magtape, Paper Tape, Line Printer, Seguential Disk Processor and terminals) to be reserved for the exclusive use of a program (Indirect Mode) or programmer (Direct Mode). The last device specified in the argument list is made 'current' by setting the partition's \$I System Variable to that number (refer to Section 1.6.8). This means that subsequent I/O commands, such as READ, TYPE, WRITE, and PRINT, are directed to the 'current' device. Other devices specified in the argument list though not 'current' are 'owned' and are not available for use by other programs in different partitions.

Each device is assigned in the sequence specified by the argument list. If all assignments are successful, the next command on the line is executed. If an assignment is not successful (i.e., a device is "owned" by another job), this job is suspended and the remainder of the argument list is not processed. When the device becomes available, job suspension terminates and argument list processing is resumed.

NOTE

Devices not currently "owned" should be assigned in numerically ascending order to avoid conflicts with other jobs competing for the same devices. Failure to follow this procedure can cause two or more of the competing jobs to hang.

Each argument (nve₁) must specify a legal device number (refer to the MUMPS-11 Programmer's Guide). Device 0 always refers to the Principal I/O Device (i.e., the terminal that initiated program operation). The use of illegal device number or numbers for nonexistent devices causes a NODEV error and immediate program termination.

The use of the optional arguments " nve_2 ", " nve_3 ", and " nve_4 " depends on the device specified by nve_1 . If nve_1 is a terminal

(device 1-19 and 64-111), then nve₂ may be used to contro1 the right margin of output to the terminal. It specifies the maximum number of characters to output on any given line. Margin control remains in effect until either an UNASSIGN command or another ASSIGN command ($nve_2 = 0$) is issued. If the user wishes to affect margin control for the Principal I/O Device, nve_1 must be the actual device number of that terminal - not device 0.

If nve, is a CPU-CPU device, the optional ":bve" may be used to change the state of the CPU driver. If the bve is True (non-zero result), the CPU driver enters the message state. If the bve is False (zero result), the CPU driver enters the terminal state. The default state is terminal state. The device remains in its current state until another ASSIGN directing a change of state is executed. When the device is UNASSIGNed, it is reset to the terminal state.

If nve_1 is a DECtape device, then nve_2 may be used to specify the location (byte) of the next character to be read or written. The specified value is entered in the \$A System Variable. Legal values for : nve_2 for DECtape are in the range 0-294,911 (integer). When reading or writing sequential records, nve_2 need not be specified in subsequent ASSIGN commands since the system keeps track of the current tape position automatically.

If nve, is a magtape device, then sve may be used to modify the tape format for subsequent Magtape I/O. Each character in sve represent a switch according to the following table.

Switch Character	Effect
A	ASCII character set
D	DOS-11 compatible format
E	EBCDIC character set
F	Fixed length logical record
\mathbf{L}	Standard Labeling (ANSI or IBM)
S	Stream data format
U	Unlabeled
V	Variable length logical records (ANSII
	"D", IBM "V" format)
digit	Density bits specification

Nve₃ may be used to specify a fixed length logical record size in bytes; a 0 in nve₃ is used for stream or variable length records. Nve₃ is required if the fixed length record option is being used. Nve₄ may be used to specify the physical block size in bytes of data blocks. Nve₄ can range from 140 through 512. When the Assign command is used to establish ownership of a magtape drive, a default tape format is assumed which can be immediately modified for the duration of ownership by the optional Assign arguments. Optional arguments of subsequent Assigns which merely route I/C to the drive are ignored.

Further information regarding the effect of the Assign command on Magtape operations can be found in the Magtape section of the MUMPS-11 Programmer's Guide.

If nve, is a Sequential Disk Processor, then nve, may be used to specify the location (byte address) of the next character to be read or written. Legal values for nve, for the Sequential Disk Processor are in the range 0-511. The specified value is entered in the \$B and \$H System Variables according to the formula:

ADR=\$H*256+\$B where \$H=0 or 1 (page) and \$B=n, $0 \le n \le 255$ (byte in page)

If nve, is a Sequential Disk Processor and nve_2 is specified, the optional argument ' nve_3 ' may be used to specify the disk block address. The value is entered in the \$A System Variable according to the formula.

nve₃=TYP*2,097,152+(UNT*262,144)+BLK

				0	for	RKll
where	ΤΥΡ	(device	type)=	1	for	RF11
	•			2	for	RP11
	•			3	for	RJP04

UNT (unit number) = $m, 0 \le m \le 7$

ELK (block address on unit)=n,0≤n≤	4799 for RK11 1023 for RF11 79,000 for RP11(RP03) 39,999 for RP11(RP02) 170,543 for RJP04
------------------------------------	-------------------------------------------------------------------------------------------------------

As with the DECtape operation, the system also keeps track of the position of the current record on the SDP device after the initial ASSIGN command. Thereafter, nve₂ and nve₃ need not be specified in subsequent ASSIGNs when performing sequential I/O.

The "0:bve" argument permits enabling and disabling of the CTRL C and BREAK control characters originating from the Principal I/O Device and from all currently "owned" terminals. When a user logs into the system using the Programmer Access Code (PAC), CTRL C and BREAK are enabled. When the PAC is not used, CTRL C and BREAK are disabled. If the :bve is True (i.e., non-zero result), CTRL C/BREAK are enabled. If the :bve is False (i.e., zero result), CTRL C and BREAK are disabled. The \$J System Variable contains a status bit that is set whenever a CTRL C or BREAK is issued. This bit is reset whenever an A=0:bve command is executed.

In Direct Mode, an ASSIGN makes the specified device "current" only for commands executed on the remainder of the line. When all commands are executed, \$I is automatically reassigned to the Principal Device. The assigned device is, however, still "owned".

(

Exa	mples:	
1.	1.2 A 12	reserves device 12 and sets \$I to 12 to make the device 'current'.
2.	3.05 A 2,3,55:5000	reserved devices 2, 3, and 55, (which is a DECtape), makes 55 'current' and sets \$A to 5000 to position the DECtape for the next I/O command.
3.	> <u>A 0:1=2</u>	disables terminal interrupts of currently owned terminals and makes the principal I/O device 'current'.
4.	> F I=1:1:100 A 2 R TMP A 3 T TMP	reads 100 lines, one at a time, from device #2, and outputs them to device #3.
5.	> <u>S A="TEST" A 3</u> > <u>T A</u> TEST >	outputs the string 'TEST' to the principal I/O device, since all commands did not reside on the same line. Device 3 is still owned, however.
6.	>A 46,58:512 W	reserves device 46 to View core, and reserves DECtape unit 3, positioning the tape at the head of the second tape block (512 bytes per block); makes the DECtape device "current" and writes the contents of the program buffer onto the DECtape.
7.	7.65 A 59:210:2400 T X,1	assigns the first (of four) Seguential Disk Processor and types the contents of X starting at byte 210 of block 2400 on RK11 unit 0, followed by a carriage-return, line feed.
8.	4.3 A 4:0 T "HELLO", ! A 4:1 R REP:20	assume device 4 is a CPU device; send the text "HELLO" to the CPU in terminal state, switch to message state and wait 20 seconds for a reply.
9.	3.7 A 47:"AVL"	reserves Magtape drive O and specifies the ANSII standard "D" format.

3-10

10. 2.65 A 47:"EUF" :80:240

reserves Magtape drive 0 and specifies unlabeled EBCDIC 80-character fixed length records and 240 byte blocks (3 records per block).

BREAK

3.3.2 BREAK Command

Mode: Indirect

Syntax: Break {:bve}

Description:

This command is used to stop a program at a specified point to assist debugging during program development. The prime purpose of the command is to permit the examination of program variables at various states in a program's operation.

When performed, the command interrupts execution of the program, reassigns \$I to 0 (Principal I/O Device), and prints out a guestion mark (?) followed by the word "BREAK" and the Step number containing the BREAK command. Control returns to the user in Direct Mode. At this point the program is still considered to be running, but in a suspended state. Any attempt to modify the program will cause an error. If modification is desired, type a CTRL C, make the modification, and restart the program from the beginning.

The GO command (Section 3.3.9) is used to continue program execution after a BREAK. However, the occurrence of any error, or typing CTRL C will cause the BREAK to be "lost", thereby preventing execution of a subsequent GO.

Examples:

1.	2.51 B:X<10	a BREAK will occur only if X is less than 10
2.	6.1 B	an unconditional BREAK will occur
3.	3.15 S A=B A 2 B	the remainder of the line is not executed after the BREAK until a

subsequent GO is issued.

3-12

CALL

3.3.3 CALL Command

Mode: Direct or Indirect

Syntax: Call {:bve} _ pnam {:spn} ,...

Description:

The CALL command initiates execution of a program residing in either the user's Program Directory or the System Library. Program execution begins where specified or at the lowest non-zero Part.

When the program that was called is finished executing (i.e., no more Steps to do or a QUIT statement encountered), the original calling program is read back into the partition and re-entered at the point immediately following the invoking CALL command.

NOTE

The calling program must be FILEd (Section 3.3.7) or MUMPS will be unable to return to it after the CALLed program has terminated. This results in a NOPGM error message.

When a program is called, all the local variables in the partition are preserved and available to it. The local variables remain unchanged except for changes which the called program may make. Execution of the program begins at the first non-zero Part unless a Part or Step number was specified by the optional ':spn'. The CALL command takes an average of two disk access times, one to bring in the called program and one to return to the calling program. CALL effectively increases the size of a program that can run in a given partition, but trades on execution time to do it.

Each program named in the CALL command is loaded and executed one at a time, in the order of appearance in the CALL command.

Example:

This command line points out the features of the CALL command:

6.35 CALL A, SAM: 2.50, ABE: 5, %T

- 1. Calls program A and executes it.
- 2. Calls program SAM and executes it, starting at Step 2.50.
- 3. Calls program ABE and executes it, starting at Part 5.
- 4. Calls the Time Subroutine %T and executes it.

DO

3.3.4 DO Command

Mode: Direct or Indirect

Syntax: Do {:bve} _ spn {:bve}

Description:

The DO command initiates execution of the specified argument. When in Direct Mode, the DO command provides the only means for initiating execution of command strings currently held within the user's partition.

An argument may be:

- 1. a Step number
- 2. a Part number
- 3. an svl that contains either 1. or 2. above.

If control returns to the next DO command, the argument is in the mode in which the command was issued. In particular, if there is no other DO command argument and the DO command was issued in Direct Mode, the next command on the line is executed. Control ultimately returns to Direct Mode. If there is no other DO command argument, and the DO command was issued from Indirect Mode, control returns to the command following the DO. If no command follows the DO, control returns to the next (numerically greater) Step in that part (or back to the FOR command, if the DO was invoked in the range of a FOR). If there is no numerically greater Step in that Part, the program is terminated, and either control returns to Direct Mode, if the terminal user was logged in with a Programmer Access Code (PAC), or the terminal session is ended if the user was logged in simply to run the program.¹

Examples:

- 1. 1.50 IF A=B!(C>D) DO 4
- 2. 3.60 FOR X=1:5:45 DO 3.12,5,10.01
- 3. 10.01 FOR K=2,3 DO 6: (A=B),3.24

Transfer out of the range of a DO using the GOTO command is legitimate and effectively alters the range of the DO to include all Steps and Parts specified by the GOTO.

1. See the QUIT command, Section 3.3.19, for a discussion of the logical levels of program execution.

ELSE

3.3.5 ELSE Command

Mode: Indirect

Syntax: Else_next command

Description:

The command provides a means for testing the Boolean sense of the last IF command executed (Paragraph 3.3.13). When the sense of the last IF is False (O), commands following the ELSE on the same line will be executed. Otherwise, control will pass to the next program Step.

Note that the use of the ELSE command (like the IF command with no argument), is different from the classical use of this command in other high level languages. Instead, its action is completely dependent on the Boolean truth value established by the execution of the last IF command and in no way related to its position with respect to other IF commands.

Example:

3.26 I AGE>19 T "THANKS, D 50 E T "NO ENTRY", Q 3.28 E T "NO GOOD", Q 3.29 T "DONE", S 50.10 I \$D(TAGE(AGE)) S T(AGE)=T(AGE)+1 Q

In this example, if the condition in 3.26 is True, Part 50 is executed. Otherwise, the message "NO GOOD" is output. In Part 50, another IF condition is tested. Regardless of the outcome, control returns to the ELSE command in 3.26. If the Part 50 condition was False, the message "NO ENTRY" is output. If the condition is True, control passes to the ELSE in 3.28 which, in turn, passes control to 3.29 causing the message "DONE" to be output.

NOTE

An attempt to use ELSE from Direct Mode is interpreted as ERASE since only the first letter of a command is interpreted.

ERASE

3.3.6 ERASE Command

Mode: Direct

Syntax:	Erase	{	:bve	} {	u spn	•	:spn	}	,	}	
---------	-------	---	------	-----	-------	---	------	---	---	---	--

Description:

This command will delete an individual Step or Part, a range of Steps or Parts, or an entire program in the user's partition. Arguments must either be legal Step or Part numbers or be number value expressions (nve) which result in legal spn. The optional second spn is used to specify a range (inclusive). An ERASE with no arguments (terminated simply by EOM or two spaces if other commands exit on the line) deletes the entire program.

Examples:

1.	>E_2.01	erase	Step 2.01				
2.	>ERASE 2.01:4.10	erase	Step 2.01 through	Step	4.10		
	> <u>É_4</u>	erase	Part 4				
	> <u>E</u>	erase	entire program				
5.	>E LADI	erase	entire program,	load	program	А	and
		start	it at Part l.				

FILE

3.3.7 FILE Command

Mode: Direct or Indirect

Syntax: File {:bve} [pnam]...

Description:

The FILE command stores (files) the program steps currently residing in the user's partition on the disk and enters the program name (pnam) in the program directory associated with his UCI. If the FILE command does not have an argument, the current program name is assumed.

After a program has been filed, it still remains within the program buffer. The user can continue to run it, modify it, and refile it. Every time a FILE command is issued under the same program name, the program steps currently present in the program buffer completely replace the previous program filed on disk.

Example:

><u>F TST</u>

Filed programs are deleted by filing a dummy program of zero length with the same name as the program to be deleted. This is accomplished by erasing the contents of the program buffer and subsequently filing that empty buffer under the program name to be deleted.

Examples:

1.	> <u>E</u>	F	A9L	Deletes	program .	A9L			
2.	>E	F	SAM, ABE, A	Deletes	programs	SAM,	ABE	and	А

FOR

3.3.8 FOR Command

Mode: Direct or Indirect

Syntax: For_lvar= {nve, {:nve,:nve, } ,... } {nve,:nve, WHILE _ bve } next command where: lvar = Index Variable where: nve, = Initial value of lvar nve, = Value by which lvar is incremented nve, = Limit value of lvar

Description:

The FOR command produces efficient looping (iteration) by repeating commands residing on the same line for a specific set of variable values. In operation, the local variable (lvar) is set to the value specified by the first argument (nve_1) and the commands on the remainder of the line are executed. The process is repeated for each new value (if any) of the first argument then the second, third, etc., until the lvar has been set to all values in the argument list.

The WHILE and UNITL clauses can be used to test the status of logical conditions external to the FOR loop. Only one of these clauses can be used at a time and must be the last argument.

Iteration is terminated in one of several ways:

- 1. The argument list becomes exhausted
- 2. A QUIT or GOTO command is encountered (Sections 3.3.20 and 3.3.10)

Upon termination, the index variable contains the last value assigned prior to termination.

The arguments used $(nve_1, nve_2, and nve_3)$ may be assigned any value in the legal range of MUMPS numbers (see Section 1.4.1) including negative values. However, if the increment value (nve_2) is given a value of zero, an interminable looping condition will occur unless either the "WHILE/UNTIL" syntax is being used or a QUIT or GOTO is executed.

There are two distinct forms for FOR command arguments which can be used either separately or together, as required. The first is the list format which excludes the optional nve's ($nve_2:nve_3$). With this format, each argument represents one specific value to which lvar is assigned. Thus:

FOR lvar=nve, nve, nve, ...

The second form is the range format in which the optional nve's $(nve_1 : nve_2)$ are used. Each argument may represent a range of values.

Thus:

FOR lvar=nve1:nve2:nve3, nve1a:nve2:nve3, nve1a:nve2

Both forms can also be intermixed:

FOR lvar=nve1, nve1, nve1, nve2: nve3,...

NOTE

The indirection syntax operator (3.1) may not be used with arguments of a FOR command (e.g., 'F, +') causes a SYNTX error.

Examples:

1. List Format

FOR X=1,4,10 TYPE "X",X

The loop will be repeated three times with X taking on the values 1,4, and 10.

2. Range Format

FOR X=1:1:10 TYPE "X",X

The loop will be repeated 10 times with X starting at 1 and increasing by 1 each time until it is equal to 10.

FOR X=1:1 WHILE Z>X TYPE "X",X

This loop will be repeated until X becomes equal to or larger than Z.

3. Range and List Formats

FOR I=5,8,33:6:57 TYPE I+(I/3),!

In this case, I will take the values 5, 8, 33, 39, 45, 51, and 57.

4. Special Cases

FOR I=A:1:Y DO 3	if A initially greater than Y part 3 is never done
FOR I=1:-1:-2 DO 1.05	<pre>step 1.05 is 'done' four times (for I=1, 0, -1 and -2)</pre>
FOR I=1:A:10 D 3.21	if A=0, an interminable loop on step 3.21 is initiated.

GO

3.3.9 GO Command

Mode: Direct

Syntax: Go {:bve}

Description:

The GO command is used to restart a MUMPS program which has been interrupted by the BREAK command (Section 3.3.2). This command can only be used after a BREAK has been executed and while it is still in effect. This means that GO cannot be successfully executed after a CTRL C has been typed or after the occurrence of any MUMPS error.

3.3.10 GOTO Command

Mode: Indirect

Syntax: GOTO {:bve}

Description:

This command permits transfer of control from the current Step sequence to the specified Part or Step number. Once the change in control is effected, program execution progresses in the normal ascending Part/Step number sequence. GOTO can also be used to prematurely exit from a FOR command loop. However, GOTO cancels all previous FOR commands up to the last DO or CALL, and execution proceeds from that DO or CALL (refer to Section 3.3.4).

The argument can be either an actual Step or Part number or numeric valued expression (nve) which evaluates to a legal Step or Part number. Each argument in the list can be modified by an optional Boolean valued expression. It is reasonable to have multiple arguments only if they are modified using :bve's; otherwise the first argument would be the only one considered.

Example:

1.50 G 2.1:X<10,3.1:X>10,4.1

Control is transferred to Step 2.1 if X is less than 10; to 3.1 if X is greater than 10; and to 4.1 in all other cases.

HALT

3.3.11 HALT Command

Mode: Direct or Indirect

Syntax: Halt {:bve} 🖵 🖵

Description:

This command terminates a MUMPS job and causes terminal sign-off.

NOTE

The difference between HALT and HANG is that HALT takes no arguments (:bve is not considered to be an argument).

Examples:

Direct Mode:

><u>Н</u>

Indirect Mode:

3.51 I A>B H In both of these examples, HALT is executed if A is greater than B. 10.02 H:A>B

ě

HANG

3.3.12 HANG Command

4

Mode: Direct or Indirect

Syntax: Hang {:bve} unve {:bve} ,...

Description:

This command suspends program execution for a specified time interval. The time interval (nve) is specified in seconds and must be a positive MUMPS number. The number is evaluated as an integer (i.e., the decimal point is ignored). If the nve equals zero, the remainder of the program's time slice (time sharing interval) is given up. When the specified time has elapsed, program execution resumes at the command following HANG. The maximum value which may be specified by nve is 65,535. If nve evaluates to a larger value, the maximum value is used and no error is generated.

This facility is especially useful in applications where the programmer periodically wants to check the status of a variable and take action when the variable has changed.

Example:

1.01 I \$T<X H 300 G \$L If the number of seconds since midnight (\$T) is less than X, suspend program execution for 5 minutes and then check 1.21 C ZDL \$T again; otherwise, call program %DL. IF

3.3.13 IF Command

Mode: Direct or Indirect

Syntax: IF bve,... next command

Description:

This command is used to effect a change in a program's operation based on the validity of one or more Boolean Valued Expressions. Each bve in the argument list is evaluated. If all expressions are True (non-zero), command processing continues with the next command on the line. If any expression is False (zero), command processing for the remainder of the line is discontinued and the next Step is executed. IF may also be used without arguments, in which case the condition to be tested is the sense of last executed IF statement. The ELSE command is used to test the logical reverse of an IF (see Section 3.3.5).

Example:

2.08 IF A=B!(C=>D), NAM="JACK" DO 3

6.03 IF GOTO 14.36

If A equals B, or C is greater than or equal to D, and NAME equals the string JACK, all the commands in Part 3 are executed. Assuming this is the case, (True) and there are no other intervening IF statements which result in a False condition, the execution of 6.03 will result in control passing to step 14.36.

When the Indirection Syntax is used, it must be the last argument. Further, the variable referenced by the indirection (i.e., + variable) may contain commands' as well as additional arguments to the IF Command.

Example:

Where: a, b and c are arguments x, y and z are commands

1.1 S**L**D="a,b,c**L**x**L**y**L**z" 1.2 IFL ← D 1.3

As with IF without indirection, each argument is processed until a False result is obtained or a command is reached. Once a False argument is reached, the remainder of the line is skipped and processing continues on the next line. When an indirect reference is

1. Excluding the FOR Command

used, the commands which may follow on the same line are no longer dependent upon the logical result of the IF.

Example:

3.2 IF__a,b,←D__x

If a and b are True, command x will always be executed, regardless of the truth value of arguments c and d, as long as y is not a GOTO or HALT command.

If nested indirection is used, the basic process remains the same. Suppose there are three levels of nesting (three indirect references). If all arguments up to the first indirect reference are True, the commands following on that line will be executed after the truth value of lower levels has been determined, and any lower level commands have been executed.

If all arguments up to the second indirect reference are True, commands following on that line will be executed after the truth value of lower levels has been determined, and any lower level commands have been executed. In general if all arguments on all levels are True, all commands on all levels will be executed, beginning at the deepest level.

EXCEPTION

Any GOTO or HALT Command will prevent execution of commands at all levels above it.

If one of the arguments contained in the second indirect reference happens to be False, the rest of the arguments on that line as well as the commands and arguments specified by the third indirect reference will not be processed. Rather, any commands following the second indirect reference will be executed followed by the first indirect reference.

Example:

Where: b, e, h, k and l are arguments c, f, i, m and n are commands (other than GOTO)

6.1...S...A="b...c" 6.2...S...D="e, + A...f" 6.3...S...G="h, + D...i" 6.4...IF...k, 1, + G...m...n

If k and l are True, m and n will always be executed. If h is True, i will always be executed. If e is not True, the commands and arguments in A will not be reached and f will not be executed. If k, l, h, e and b are all True, c, f, i, m and n will be executed in that order.

Examples:

1. 1.1L→S L→P="A>BL→ S L→A=B" 1.2L→R L→"A=",A,!,"B=",B,!L→ IFL→ +PL→ T L→B In this example, the variable P is set to a string which is to be used as an argument to the IF in Step 1.2. Step 1.2 requests values for A and B; then the IF is evaluated. If A is greater than B, A is SET to the value of B. The value of B is typed regardless of the logical outcome.

2. >2.1 د R د "A=", A, !, "B=", B, ! د IF + P د I د ت ت T ه B

This example is a variation of Step 1.2 in the example above, in which a second IF has been added to permit the typing of B only if A is greater than B.

3. This example is taken from a MUMPS System Program. The variables RK, RF and RP (i.e., RK03, RF11 and RP11) have been previously set to the number of disk drives of each type in the system, or zero if there are none.

Step 1.1 is a string which is to be used in a subsequent indirect reference by means of the \$STEP Function. The string could not be contained in a variable since the string itself contains a literal which must be delimited by quotation marks.

Step 2.2 requests the name of the System Disk placing the response in SD.

Step 2.3 contains an IF command with two arguments (a) and (b), and a GOTO (c).

1.l_+SD_E_T_"THERE ARE NO",SD,"DISKS IN THE SYSTEM"_G_2.2
.
.
.
.
2.2_R_"TYPE THE NAME OF THE SYSTEM DISK",!,SD
2.3_IF_(SD="RK")!(SD="RF")!(SD="RP"),+\$S(1.1),GOTO_4,

(b)

(c)

(a) 2.4ستاس!,"RK, RF OR RP",!سات2.2

Analysis:

- 1. SD contains the response obtained in Step 2.2. In 2.3 SD is tested to determine whether it contains the string RK, RF, or RP. If it is none of these, control passes to Step 2.4 and the indirect reference is never executed.
- 2. If the response is correct, the indirect reference is reached. It ensures that the specified disks exist. The first element in 1.1 is another indirect reference which permits testing of the contents of SD. This results in a Boolean evaluation of the contents of one of the variables: RK, RP or RF, to see if it is non-zero (i.e., some disks of the desired type exist). Since there are no commands in SD, commands following the second indirect reference are executed. The ELSE Command tests the outcome of the IF and causes the message beginning "THERE ARE..." to be output if False condition exists.
- 3. If a True condition results, control returns to Step 2.3 from the indirect commands in 1.1 and the 'G_4' is executed.

3.3.14 KILL Command

Mode: Direct or Indirect

Syntax: Kill {:bve} {

Description:

The KILL command is used to delete both local and global variables. When used without arguments, all locally defined variables are deleted. Examples of this syntax are as follows:

10.50 K S A=50

> K

all local variables are deleted

When KILL is used on a subscripted variable, it is possible to delete any one of the array variables by its full name or all the variables by simply stating the array name. Simple variables need only be named.

Examples:

1.	3.01 K ABC(3)	Local array element 3 is deleted from the array ABC.
2.	6.58 K +DEF(5), +DEF(6), +DEF(7)	Global array elements 5, 6 and 7 are deleted from the array DEF.
3.	1.99 K ABC	Deletes all elements in the array ABC.
4.	> <u>K X</u>	The local variable X is deleted.

If both a simple variable and a local array are defined under the same name, a KILL referencing that name deletes the array as well as the simple variable.

The KILL command, when applied to global variables, can kill all the data in a global or "prune" the global array at any specified node.

(1,2)

(1,2,2)

5. >K ^ABC



(1)

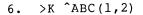
(1, 2, 1)

DIRECTORY ENTRY FOR ARRAY "ABC"

(1, 1, 2)

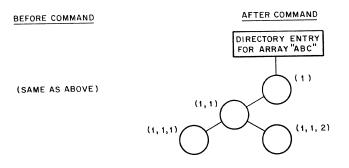


THE ENTIRE GLOBAL ARRAY, AS WELL AS ITS DIRECTORY ENTRY IS DELETED



(1, 1)

(1, 1, 1)



7. >K ^ ABC(1)

BEFORE COMMAND DIRECTOR ENTRY FOR ARRAY "ABC" (1, 1) (1, 1, 1) (1, 1, 2)

AFTER COMMAND

DIRECTORY ENTRY FOR ARRAY "ABC"

LOAD

3.3.15 LOAD Command

Mode: Direct

Syntax:	Load	{:bve}	{	u pnam	· }
			· · .		l '

Description:

This command loads a program from the disk into the user's partition. If a program name (pnam) is specified, the user's Program Directory is searched, his program buffer is erased, and the program is loaded. If no argument is given, loading occurs from the device specified in the previous ASSIGN command on the same line (i.e., the current value of the \$I System Variable). In this case, the program buffer is not erased and the loaded program is merged with the contents of the program buffer. Steps in the loaded program take precedence over Steps in the program buffer having the same number. In either case, all local variables in the partition are preserved.

Examples:

1.	>LOAD SAM	loads program SAM from user's program library
2.	>A 2 L FILE SAM	loads program from device #2 (paper-tape reader), then files it under the name SAM.

LOCK

3.3.16 LOCK Command

Mode: Direct or Indirect

Syntax: LOCK $\{:bve\}$ \bigcup gvar $(gvar_1, gvar_2, \dots gvar_n)$ $\{:nve\}$

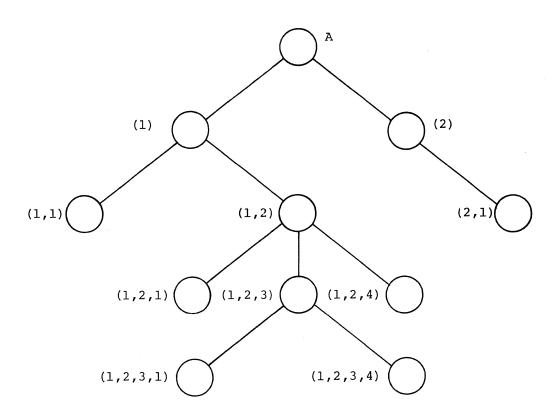
Description:

The LOCK command provides ownership of global variables on a node level. After execution of the LOCK command, the LOCKed node, all global variables in the tree structure directly below the LOCKed node or global variables above it in a direct path to the top of the global are unavailable for locking by other users. Use of the LOCK command is not mandatory; protection is provided only through application programming convention, and only when all users also use the LOCK command. The LOCK command does not require any use of the disc.

Example:

Given the global *A below,

COMMANDS



After execution of LOCK A(1,2,3), the following nodes are unavailable for LOCKing while node A(1,2,3) is locked:

[↑]A(1,2,3,4) [↑]A(1,2,3,1) [↑]A(1,2) [↑]A(1) [↑]A

The following nodes of \uparrow A would be available for LOCKing by other users while node \uparrow A(1,2,3) is LOCKed:

↑A (2) ↑A (2,1) ↑A (1,1) ↑A (1,2,1) ↑A (1,2,4)

The execution of a LOCK command unlocks all global variables that were previously LOCKed by the user.

For example, after this series of commands are executed:

LOCK ↑A(1,2)
 LOCK (↑A(2,1), ↑A(1,1), ↑A(1,2,4))
 LOCK (↑A(1,1), ↑A(1,2,3,4))

only global variables A(1,1) and A(1,2,3,4) would be LOCKed.

When using the multiple argument form of the LOCK command care must be taken to enclose multiple arguments in parentheses. If there are no parentheses the command will be interpreted as multiple LOCK directives rather than as one LOCK directive with multiple arguments. For example, the following command:

1.10 LOCK [†]A(1,2,3) , [†]B(4) , [†]ABC(3,1)

would be the same as this sequence of commands:

1.10	LOCK	↑A(1,2,3)	locks +A(1,2,3)
1.15	LOCK	↑ B(4)	unlocks $\uparrow A(1,2,3)$, locks $\uparrow B(4)$
1.20	LOCK	↑ABC(3,1)	unlocks †B(4), locks [‡] ABC(3,1)

and only global variable ABC(3,1) will be locked after execution of the commands.

If a global variable is unavailable (LOCKed by someone else) when a LOCK request is made, the job will hang without any LOCKed nodes until the requested node(s) is free. If multiple arguments were used in the request, MUMPS will not LOCK any of the global variables until they are all available to be LOCKed.

The optional parameter (:nve) permits the MUMPS programmer to specify how long the system can wait to be able to LOCK the specified global variable(s) if they are unavailable when the request is initiated. The :nve must be a positive MUMPS integer, the decimal fraction is ignored. If MUMPS is unable to LOCK all the specified global variables before the specified time interval has elapsed, none of the globals will be LOCKed and control will be returned to the user.

The MUMPS programmer may check the result of a timed LOCK by inspecting bit 4 of the \$JOB system variable. Bit 4 will be set to one if MUMPS was unable to perform the LOCK.

Example of a timed LOCK:

LOCK $(\uparrow A(1,2), \uparrow B(3)):5$

If MUMPS is unable to LOCK both A(1,2) and B(3) in a five second time frame, then neither global variable will be LOCKed, bit 4 of \$JOB will be set to one, and control will be returned to the program. If the LOCK was successful then both A(1,2) and B(3) are LOCKed and bit 4 of the \$JOB will be set to zero.

The following issues are important aspects of the LOCK command.

- 1. Use of LOCK is not required; protection is only through application programming convention.
- 2. LOCK does not use the disc. Furthermore, the LOCKed nodes do not have to correspond to existing nodes on the disc.
- 3. When performing a LOCK, all nodes for that user are first automatically UNLOCKed.
- 4. All arguments of the LOCK command must be full global references; naked expressions are not allowed.
- 5. The gvar expressions do not affect the naked global level.
- 6. A LOCK only pertains to the user's UCI. LOCKS under other UIC's are not affected.

MODIFY

3.3.17 MODIFY Command

Mode:

Direct or Indirect

Syntax:	Modify	{:bve}_	$spn:x sve_1x sve_2$
			spn: sve

Description:

The MODIFY command provides program editing capabilities by altering the contents of a Step. The command causes a search within the specified Step for sve, and if found, replaces it with sve₂. Argument delimiters, specified by x, may be any character. The only restriction is that the character used to delimit sve, and sve₂ should not be included in either expression.

NOTE

Step numbers cannot be changed with the MODIFY command.

If sve_1 is null (i.e., $xxsve_2x$), sve_2 will be inserted at the beginning of the Step command line. If sve_2 is null (i.e., $xsve_1$, xx), sve_1 will be deleted from the Step. The WRITE command is used to display the altered Step.

Example:

1.01 R "NAME",NAM,1	old line
>M 1.01:/"/"YOUR /	modify the line
> <u>W 1.01</u>	write it out
1.01 R "YOUR NAME",NAM,"	new line

When MODIFY is used in Indirect Mode, the spn of the Step containing the MODIFY command must be less than the spn specified in the command. If it is not, a PROTect error is generated. Further, MODIFY cannot be used to increase the size of a program.

The second version of the MODIFY command is used for step creation. This version creates the step specified by spn and uses the value of sve for the step's contents. The spn must be previously undefined.

Example:

M 2.12:".S. A=B"

creates the step

2.12 L SLA=B

OVERLAY

3.3.18 OVERLAY Command

Mode: Indirect

Syntax: Overlay {:bve} _ pnam {:spn}

Description:

This command loads and starts programs residing in the user's Program Directory as well as the System Library. Program execution begins at the lowest non-zero Part unless a Step or Part number (spn) is specified. When spn is used, execution starts where specified.

NOTE

If a non-existent :spn is specified, a NOPGM error is generated. The name of the program and the next higher spn available is printed out following the NOPGM message.

Local variables remain unchanged unless the overlaying program changes them.

When the currently controlling program control command is a DO and an OVERLAY is executed, that DO is effectively converted into a CALL for the remainder of its duration. That is, execution of a QUIT in the program which is OVERLAYed would result in a return to the DO in the program which contained the OVERLAY command.

OVERLAY is similar to the GOTO command except that the program flow is transferred to another program. The program flow does not return to the program containing the OVERLAY command unless the OVERLAY was executed when a DO was the currently controlling program control command.

The OVERLAY command takes an average of one disk access to load the specified program and is therefore faster than the CALL command which takes two disk accesses. This should be taken into account when designing a system of application programs.


Example:

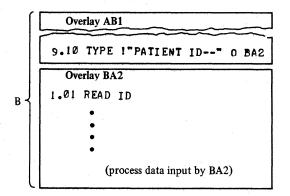
7.61 OVERLAY SAM:1.52 brings program SAM into memory and starts it at Step 1.52.

When using OVERLAY, it is more efficient to execute the command at a point where the current program segment becomes 'I/O bound'. This permits the time taken by the overlaying process to be 'submerged' by the I/O processing time.

Example:

Assume that a program consisting of two overlays called AB and BA requires input from a terminal at some point in its operation. This can be accomplished as shown in either A or B (below). However, the time taken to type out "PATIENT ID", as shown in B, is also used to submerge the time needed to effect the overlay of BS as well.





PRINT

3.3.19 PRINT Command

Mode: Direct or Indirect
Syntax: Print {:bve} nve
literal
format ,...

Description:

This command is used primarily to output device dependent control characters to the currently assigned I/O device (\$I System Variable). Device dependent data is output using nve to represent a decimal integer value whose 7 low-order bits are accepted as ASCII. The fractional portion of the nve (if any) is ignored. Thus, the programmer can take advantage of the control functions of a particular device.

Example:

1.03 PRINT 7,13,12	will (on a teleprinter) ring the bell,
	return the carriage without a LINE FEED,
	and FORM Feed.

7.23 P 29,31 will, on a VT05, move the cursor to the upper left corner of the screen and clear the screen.

Arguments to the PRINT command may also be MUMPS-11 format control characters (#,?nve,!) or literals. For example, the command

6.50 PRINT #,7,720,"YOU WIN"	causes a teleprinter to: perform a FORM Feed, ring the bell, tabulate 20 spaces from the left margin, and type: YOU WIN
	IOU WIN

Special nve arguments to the PRINT command allow the programmer to change system protection parameters in the \$J System Variable and to effect control functions for magnetic tape I/O operations. System protection arguments are:

- 1. P-1024 enables Library Program and Global update.
- 2. P-2048 disables Library Program and Global update.¹
- 3. P=256 enables memory or disk write with VIEW command.

4. P_512 disables memory or disk write with VIEW command.¹

1. System default condition.

If an error occurs (SYNTX, PROT, etc.) after a P_1024 or a P_256 is issued, these parameters are reset to the system default condition (P_2048 and P_512). The MUMPS Programmer's Guide provides more details on the use of the \$J System Variable.

Special arguments to control magnetic tapes are also described in the MUMPS-11 Programmer's Guide.

COMMANDS

QUIT

3.3.20 QUIT Command

Mode: Direct or Indirect

Syntax: Quit {:bve}

Description:

The QUIT command terminates a logical process, including the execution of a Step, Part or program. The command is often used to prematurely terminate operations which are executed within the range of the DO, FOR, and CALL commands.

To understand the QUIT command, it is useful to think of a program's execution as occurring at different logical levels. The first or lowest level is simply operation in Indirect Mode itself. Higher levels are attained by the use of the DO, FOR, and CALL commands and their subsequent nesting. Each time one of those commands is encountered within its own range or that of another, the level is raised by one. The normal termination of these commands lowers the level by one. When QUIT is executed, the current level is also lowered by one and the associated DO, FOR, or CALL command is terminated. When the terminal user is logged-in to the system with a Programming Access Code (PAC), a QUIT at the lowest level switches control to Direct Mode. When logged-in simply to run a program (i.e., UCI:pnam_), QUIT at the lowest level ends the session at the terminal.

Examples:

1. 1.01 FOR I=1:1:100 S A=A+I Q:A>X 1.02

In this program if A becomes greater than X, the QUIT prematurely terminates the FOR loop and control passes to Step 1.02. Otherwise, the FOR loop terminates normally after 100 iterations.

2. 8.10 FOR X=3:33:3300 D 9 I X+P=A Q 2. 2nd level 3rd level 8.3 9.10 I PR=<1.2 Q 4th level return to 2nd level 9.12 CALL A Q

In this program, the level is raised by one when the FOR loop is entered. When the "D $__9$ " in 8.1 is executed, the level is raised to 3. When PR=<1.2, the QUIT returns to the 2nd level

COMMANDS

and the rest of the FOR loop is performed. If PR is not =<1,2, program A is called, raising the level to 4. When program A completes its operation or a QUIT is executed from within it, control returns to the QUIT command following the CALL, which returns control to the 2nd level. When X+P=A, QUIT restores level 1 and Step 8.3 is executed.

3.3.21 READ Command

Mode: Direct or Indirect

Syntax:	Read	{:bve}	L	lvar (:nve) literal format	,
---------	------	--------	---	----------------------------------	---

Description:

This command is used to input one or more lines of characters into specified local variables (lvar) from the currently ASSIGNed input device (value of \$I System Variable). Literals and format control characters (Section 3.2) can also be output to the device, provided that it is capable of accepting output (a NODEV error results if it is not).

Each string input is assigned to the specified lvar. Note that all data input is string-valued so the MUMPS programmer wishing numeric data must provide the necessary checks on input strings. (For example, see Section 2.4.4 on pattern verification.)

The optional argument (:nve) permits timed reading by specifying the number of seconds for which the command is to be effective. Each argument in the command can use this feature. It is particularly beneficial when an applications program must deal with terminals which are infrequently attended or unattended.

The :nve must be a positive MUMPS integer; the decimal fraction is ignored. If no input is detected before the specified interval has elapsed, a null string is returned in the lvar, bit 4 of the \$J System Variable is set, and the next command on the line is executed. If input occurs before the interval expires, the interval is repeated until one of the following conditions exists:

- No input has ocurred since the last interval (a null string is returned).
- 2. A Carriage RETURN or ALT MODE is received.

In the case of (a.), all accumulated characters up to time-out are discarded and a null string is returned; with (b.) however, all characters in the input line are returned. Examples:

1. 1.32 READ !, "NAME?", NAM(I), !, "AGE=", AGE(I)

In this example, the command requests two consecutive lines of input from the terminal. The lvar AGE(I) is assumed to be a one or two digit numeric character string, and the program must convert this if it is desired to store it as numeric data. Automatic mode conversion will be employed when the lvar is used subsequently in the program, however, this does not affect the data mode of the data in AGE(I) unless it is directly altered as in: S_AGE(I)=AGE(I)+. (Refer to Section 2.3.3 for more information.)

2. 1.36 R "ANYONE THERE?", !, RES: 20 I \$J&.16 H

In this example, the message "ANYONE THERE?" followed by a Carriage RETURN/LINE FEED sequence is output. If there is no response within 20 seconds or the operator took more than 20 seconds to type a character of input, the program will halt.

3.3.22 SET Command

Mode: Direct or Indirect

Syntax: Set {:bve} wariable=expression,...

Description:

The SET command assigns the result of an expression to a specified variable. The variable can be simple, subscripted, or global. The variable is followed by an equal sign (=) which in turn is followed by any expression that conforms to the rules for forming expressions (see Chapter 2). The expression is evaluated and the variable is set to the result.

The list of variables and associated expressions is evaluated and assigned from left to right. If a variable used in an expression is set by a previous argument, the value used is that most recently assigned.

Example:

1.10 S A=2 1.20 S A=3,B=A*2 B is SET to 6

Automatic mode conversion is employed during expression evaluation. The ultimate mode of an expression – string or numeric (including Boolean values) – is determined by the type of the last operator in the expression. It may be a trailing operator. Legal trailing operators include: concatenation (@) to force a string valued result and addition (+) to force a numeric result. (See Section 2.4.7).

WARNING

Special care should be exercised to avoid omitting the equal sign (=) since this situation is not detected as an error. Instead, the command is interpreted to be a START command in which the variable name to the left of the missing equal sign is taken as the name of the program to be STARTed. If a program of that name exists, it is loaded and started; otherwise a NOPGM error results. Example:

1.32 S A=B,DAT,DI

_____ missing '=' sign

This Step is interpreted as:

SET A = 3, then START a program called DAT at Part 1

Example:

2.5 S \$E=20.5 sets the \$E System Variable so that all MUMPS errors (except GARB errors) will trap to Step 20.5 for analysis by the application.

20.5 S ERR=\$E,\$E=30

saves the contents of \$E (a value in the range 0 through -0.36 denoting a specific MUMPS error) and resets \$E to trap to spn 30 in case any error occurs prior to completion of application error processing.

START

3.3.23 START Command

Mode: Direct or Indirect

Syntax: Start $\{:bve\}$ \square pnam $\{(nve)\}$ $\{:spn\}$,...

Description:

This command permits a currently executing program to load and start one or more programs that run concurrently in separate partitions. The optional nve specifies the partition size in integer multiples of 128 words. The optional :spn specifies the Step or Part number at which execution is to begin; otherwise, execution begins at the lowest non-zero Part.

NOTE

If a non-existent :spn is specified, a NOPGM error is generated. The name of the program and the next higher spn available is printed out following the NOPGM message.

Each STARTed program must ASSIGN all required I/O devices. Furthermore, STARTed programs share the Principal I/O Device of the starting program. Before a STARTed program can use the Principal I/O Device, however, the starting program or any other STARTed program must UNASSIGN (U_0) the device.

Error messages which result from a STARTed program are output to the starting program's Principal I/O Device regardless of the current ownership of that device. However, if a STARTed program is to give up its partition, the Principal I/O Device must be available.

Example:

3.24 START ZDV,ZLX:5,ACL:2
loads and starts %DV, %LX beginning at Part 5 and ACL beginning at Part 2, each in a separate partition.
1.5 S *PI=3.14 S RAD(8):10.25
sets a global variable PI equal to 3.14 and starts a program RAD at Step 10.25 in a lK partition. Refer to the MUMPS Operator's Guide for details on partition sizes and availability.

TYPE

3.3.24 TYPE Command

Mode:	Direct or 1	indirect	
Syntax:	Type {:bve}	L (expression format variable /	

Description:

The TYPE command outputs data to the currently ASSIGNed device (\$I System Variable). Arguments can be expressions or the format control characters (#,?nve or !) described in Section 3.2. If no arguments are specified, the current values of all local and System Variables are output.

Examples:

1.36 TYPE "VALUE=",A,!

results in 'VALUE=contents of A' followed by a Carriage RETURN, LINE FEED sequence.

>TYPE

2.50 TYPE #!,"A+B*C=",A+B*C

types out the contents of all local and system variables.

types FORM Feed, Carriage RETURN, LINE FEED sequence, 'A+B*C=results of a+b*c.'

UNASSIGN

3.3.25 UNASSIGN Command

Mode: Direct or Indirect

Syntax: Unassign {:bve} • nve,...

Description:

The UNASSIGN command releases the specified I/O device(s) and associated buffers from the ownership of the current job for use by other programs (i.e., it reverses the effect of the ASSIGN command). At least one argument must be specified or a syntax error is generated. Arguments which reference nonexistent devices or devices not previously ASSIGNed are ignored. The nve is interpreted as an integer; decimal fractions are ignored.

A program's Principal I/O Device (device on which terminal user logged-in) may also be UNASSIGNed to permit its use by other programs. The operating system automatically reassigns it when an error is detected or Direct Mode is entered.

Example:

>U 1,3,63 Unassigns devices 1,3 and 63.

UNLOCK

3.3.26 UNLOCK Command

Mode: Direct or Indirect

Syntax: UNLOCK {:bve} -

Description:

The UNLOCK command releases the global variable(s) from ownership of the current job for use by other programs (i.e., it reverses the effect of the LOCK command). All previously LOCKed global variable(s) will be UNLOCKed.

An UNLOCK is automatically performed when a job is HALTed.

3.3.27 VIEW Command

Mode: Direct or Indirect

Syntax: View $\{:bve\} \sqcup nve_1 \{:nve_1\}, \ldots$

Description:

This is a special purpose command permitting both reading and writing of disk storage blocks in the system's data base, as well as the writing of memory locations. The command aids in the creation of MUMPS application and system programs where the direct modification of disk or memory is required. It is assumed that the user of VIEW is familiar with the system's file structure and the memory-resident system tables described in the MUMPS-11 Programmer's Guide, particularly the system table (SYSTAB). Further, the use of VIEW is restricted by several levels of protection, since its use by unqualified individuals could seriously degrade system operation.

The function performed by VIEW depends upon the presence of the optional nve₂. When nve₂ is not specified (and device No. 63 is assigned), VIEW operation is directed to disk. The address of a disk block to be accessed and the logical disk number is specified by nve₁. If nve₁ is positive, the specified disk block is read; if negative, the block is written. Only the integer part of the nve's are used by VIEW; fractions are ignored.

NOTE

When using VIEW to write to the disk, no other jobs should be running, including the "Garbage Collector".' The MUMPS-11 Operator's Guide describes procedures for establishing this condition.

When accessing disk, the following expression must be used for forming nve_1 :

nve1 = TYP*2,097,152+(UNT*262,144)+BLK

where TYP(device type)= 0 for RK11 2 for RF11 3 for RJP04

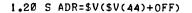
UNT(unit number) = m, 0 < m < 7</pre>

^{1.} The Garbage Collector routine is described in the MUMPS-11 Programmer's Guide.

BLK(block address on unit) = $n, 0 \le n \le n$	4799 for RKll 1023 for RFll 79,999 for RPll (RP03) 39,999 for RPll (RP02)
	170,543 for RJP04

When using VIEW to read or write disk blocks, input from and output to the disk is directed to a special buffer in memory called the VIEW Device Buffer. Each transfer by VIEW causes an entire disk block (256 words) to be read or written from this buffer. The VIEW Device Buffer is accessed by the user via VIEW (to write memory) and the \$VIEW Function (to read memory).¹ The address of the VIEW Device Buffer is obtained from the System Table entry labelled "UTLBUF". The address of the System Table is contained in location 44_{10} . Using \$VIEW, the buffer address can be obtained as follows:

Where: OFF = OFFSET TO 'UTLBUF' in System Table.





1. Get address of System Table.

2. Add OFFSET TO 'UTLBUF' to obtain the 'UTLBUF' address.

3. Get the address of the 'VIEW' Device Buffer.

When nve₂ is specified (and device No. 63 or No. 46 is assigned), VIEW operation is directed to memory. The address of the memory location is specified by nve₁, and its contents by nve_2 . Since VIEW operates on word (as opposed to byte) addressing, if nve_1 is odd, it is interpreted internally as an even number by subtracting 1. Both nve₁ and nve₂ must always be positive when addressing memory.

NOTE

The VIEW command allows access to 28K words of memory. For systems with more than 28K words of memory, references to address locations (nve₁) $40960^2-57342$ are interpreted as address locations 0-16382 beginning at the base of the current partition.

There are three levels of protection that control the use of VIEW:

 The user or program must "own" the use of VIEW by having ASSIGNed either device No. 63 for operations directed to either memory or disk, or device No. 46 for operations directed to memory only (Paragraph 3.3.1).

2. This would vary as to how the system is built.

^{1.} Described in Section 4.2.16.

2. To read disk blocks either:

- a. The user must be logged in with the System's UCI described in the MUMPS-11 Programmer's Guide, or
- b. the program must be a Library Program (i.e., % symbol must be the first character in the program's name).
- 3. To write a memory or disk:
 - a. Conditions 1 and 2 (above) must be met; and

b. The Print command, P_256, must be issued.

Examples:

1. This program zeroes out the VIEW Device Buffer:

1.01 A 46 S VBF=\$V(\$V(44)+OFF) 1.02 F I=0:2:510 VIEW VBF+I:0

2. The following is part of a program that could be used to copy one unit of an RK03/RK05 Disk Pack to another. N and M are the physical device numbers (RK0, RK1, etc.). Each device has 4800 data blocks.

1.01 R "INPUT RK UNIT:",N,!,"OUTPUT RK UNIT:",M,! 1.05 A 63 P 256 F I=1:1:4800 V N*262144+I,-(M*262144+I) 1.10 U 63 P 512 T "DONE",!

COMMANDS

WRITE

3.3.28 WRITE Command

Mode: Direct or Indirect

Syntax: Write {:bve}		n_2 ,
----------------------	--	---------

Description:

This command is used to output MUMPS programs or individual Steps and Parts residing in the Program Buffer of the user's partition to the currently ASSIGNED I/O device (\$I System Variable). WRITE essentially performs the opposite function of the LOAD command.¹ If no arguments are specified, the entire program (all Steps) is output. The optional Boolean expression (:bve) establishes conditional execution.

 Spn_1 specifies individual Step or Part numbers, while $:spn_2$ specifies a range of Steps or Parts between spn_1 and spn_2 inclusive. Both Parts and Steps can be intermixed in the same command or its arguments.

Examples:

> <u>A 3 W</u>

Write out all Steps on the Line Printer (device #3).

Output Steps 4.20, 1.13 and Parts 6 and 7.

10.04 W 7.14:7.30,1.55:2.03

1.36 W 4.2,1.13,6:7

Output Steps 7.14 through 7.30 and 1.55 through 2.03.

^{1.} LOAD also inputs programs from the user's Program Directory on disk. FILE must be used to save programs on disk.

XKILL

3.2.29 XKILL Command

Mode: Direct or Indirect

Syntax: Xkill {:bve} Lvar,...

Description:

The XKILL (eXclusive KILL) command deletes all local variables and their associated arrays, except those specified in the argument list. This command is an extension to the more general KILL command. Note that subscripted variables are illegal arguments and cause a SYNTX error.

Example:

3.26 X A,B,C G 11.10

Kill all local variables except A, B and C then GOTO step 11.10.

CHAPTER 4

FUNCTIONS

4.1 INTRODUCTION

A function is a component of an expression that invokes an algorithm the result of which is an expression element. Each MUMPS function is identified by a unique mnemonic, the first character of which is always the dollar sign (\$). There are two types of functions: numeric and string. Numeric functions return numeric values (nv), while string functions return string values (sv). The value returned is not named and can never be explicitly referenced. The returned value internally replaces the function designation and its arguments within the expression.

4.1.1 Nesting of Functions

MUMPS functions may be nested to the same extent that functions which produce numeric results may be nested within any other function. Functions which produce string valued results may NOT be nested. Furthermore, where the argument to any function is required to be a string value, it must be in the form of a string variable or literal (svl).

4.1.2 Syntax Rules for MUMPS Functions

- 1. Functions names may be abbreviated to the first character after the dollar sign (\$).
- 2. Arguments are enclosed in parentheses and immediately follow the function name.
- 3. Multiple arguments are separated by commas.

FUNCTIONS

Table 4-1 Summary of Functions

Туре	Name	Actior	
Numeric			
	\$Create (svl)	Creates unique number from 3-character string.	
	<pre>\$Define (lvar) gvar)</pre>	Checks data type of a variable.	
	$Find (svl_1, svl_2 \{, nve \})$	Finds the position of a given character within a string.	
	\$High (lvar (subscript))	Obtains the next element in an array.	
	\$Integer (nve)	Truncates the fractional part of a decimal number.	
	\$Length (svl)	Calculates length of a string.	
	<= < =< = <> <		
	\$Next (nve)	Obtains next step after nve.	
	\$Query (gvar)	Finds next (physical) global node.	

4-2

FUNCTIONS

Table	4-1	. (Cont.)
Summary	of	Functions

Туре	Name	Action
	\$Root (nve)	Finds sguare root.
	\$View (nve)	Returns the contents of core location.
String		
	\$Altercase (svl)	Converts upper case ASCII to lower and vice versa.
	<pre>\$Extract (svl,nve1 {,nve2})</pre>	Extracts characters from specified positions in a string.
	<pre>\$Piece (svl1,svl2,nve1 {,nv</pre>	 e ₂ }) Extracts fields within a string.
	\$Step (nve)	Obtains contents of a step.
	\$Text (nve)	Converts numbers to ASCII.

4.2 FUNCTION DESCRIPTIONS

The following paragraphs define the purpose and use of MUMPS functions. The symbols used to define the syntax of each function are the same as those used in Chapter 3. Definitions of these symbols can be found under the Document Conventions section of this manual. Function descriptions are presented in alphabetic order for ease of reference.

\$ALTERCASE

4.2.1 SALTERCASE Function

Type: String

Syntax: \$Altercase (sv1)

Description:

The \$A function is used to convert alphabetic characters from lower case to upper case and vice-versa. When converting lower case to upper case, lower case character codes in the range 97 through 122 $(141_8 - 172_8)$ are mapped to their upper case equivalents in the range 65 through 90 $(101_8 - 132_8)$. When converting upper case to lower case, upper case character codes are converted to equivalent lower case codes; mapping is the reverse of that specified above. Conversion is performed on a character-by-character basis. The programmer may not nest \$A functions in a command string.

Example:

Assuming: NAM(1) = "uncle", NAM(2)="hYpOCraTes", NAM(3)="thomas"

1.10 F I=1:1:3 S NAM(I)=\$A(NAM(I)) T NAM(I)

The above program converts the strings contained in three variables to their alternate case. Thus:

UNCLE HyPocRAtES THOMAS

\$CREATE

4.2.2 <u>\$CREATE Function</u>

Type: Numeric

Syntax: \$Create (svl)

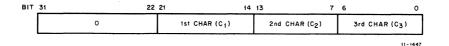
Description:

This function creates a unique positive 21-bit MUMPS number, in the range 0.00-20,971.51, from the first three characters of a specified string. Each character is converted from 8 to 7 bits to permit storage within the 21-bits. Conversion is performed using the following formula:

N = ((C(1) * 2(14) + (C(2) * 2(7)) + C(3)) / 100

Where: N=resulting number C_1 = decimal character code for lst character C_2 = decimal character code for 2nd character C_3 = decimal character code for 3rd character

The relationship of the characters to the resulting number is shown below:



If fewer than three characters are available, the characters are left justified within the resulting numbers. The programmer can use the \$Text function (Section 4.2.15) to convert the created number back to ASCII.

Example:

C can be used to create subscripts from strings allowing data to be stored in subscript form. The following command line might be used to create subscripts for a program to maintain a telephone book. Assume three levels of subscripting based on the first nine characters of a last name (S₁ contains the first three characters, S₂ the second group of three and S₃ the last three characters and NUM=telephone number).

>SET _TEL(\$C(S(1)),\$C(S(2)),\$C(S(3)))=NUM

\$DEFINE

4.2.3 \$DEFINE Function

Type: Numeric

Syntax:	\$Define	(lvar gvar)	
---------	----------	------------------	--

Description:

The \$DEFINE function checks the data type of either local or global variables. The argument to the function is the name of the variable to be checked. There are eight possible data type values returned:

Data Type	Definition
0	undefined variable
1	single numeric datum
2	string datum
3	double numeric datum
4	pointer to structure at lower level or local array name
5	pointer or local array name and single numeric valued datum
6	pointer or local array name and string valued datum
7	pointer or local array name and double numeric datum
8	4-word floating point numeric (resultant from \$M)

Examples:

 If local variable B contains a numeric quantity less than 327.68, its data type is 1.

><u>T \$D(B(2))</u> 1 >

2. If global variable [↑] ABC(X,Y) contains the string "JOHN DOE" and has no lower level associated with it, its data type is 2.

>S C=\$D(ABC(X,Y))

2^{T C}

\$EXTRACT

4.2.4 \$EXTRACT Function

Type: String

Syntax: \$Extract (svl,nve₁ {,nve₂ })

Description:

The \$EXTRACT function extracts all the characters from the specified string variable or literal (svl) that are between character positions specified by nve_1 and nve_2 inclusive. If nve_1 is greater than nve_2 , \$EXTRACT returns a 'null string'. If nve_2 is equal to nve_1 or if nve_2 is omitted, \$EXTRACT returns the character specified by nve_1 . Values of nve_1 which are less than 1 are interpreted as 1. If the length of the string is such that \$E runs out of characters before satisfying nve_2 , then the function returns all characters between nve_1 and nve_2 are considered.

NOTE

- If the string argument (svl) is a global variable, no other arguments may be global variables.
- 2. Nesting \$E functions in a command string is illegal.

Example:

Assume that the string variable NAM="JOHN DOE" is to be changed to the form: last-name, comma, first-name. The following statements will do it, using the concatenation operator (@) and the \$FIND function (Section 4.2.5):

>S NAM="JOHN DOE" >l.36 S LST=\$E(NAM,\$F(NAM," ",1),\$L(NAM)) >l.38 S FIR=\$E(NAM,1,\$F(NAM," ",0)-2) >l.40 S NAM=LST@","@FIR >D l >T NAM DOE,JOHN

\$FIND

4.2.5 \$FIND Function

Type: Numeric

Syntax: \$Find (svl₁,svl₂ {,nve })

Description:

The FIND function returns a number representing the character position of the character following sve_2 within svl_1 . The search for svl_2 within svl_1 begins at the first character unless the optional nve is given, in which case the search begins at the nveth character in svl_1 . If nve is negative or svl_2 is not found, then FIND returns zero (0).

NOTE

Only one of the arguments can be a global variable.

Example:

><u>S STR="ABCDEFGHIL</u>"

>T \$F(STR,"A",1)		
2	returns 2	

>T_\$F(STR,"A") returns 2

>T \$F(STR,"A",3)
Ø returns 0, since "A" does not occur
after third character in the string

\$F(STR,"GHI")
returns 10

>T \$F(STR,"HIJ") returns 0. String does not contain
0 string, HIJ.

\$HIGH

4.2.6 \$HIGH Function

Type: Numeric

Syntax: \$High (gvar |)

Description:

The \$HIGH function is used to locate the next numerically greater subscripted variable in either a local or a global array. \$HIGH compares the value of the subscript in the argument to the values of all other subscripted variables in the array (at the same subscripting level). When the variable having the next higher subscript is found, (\$HIGH returns the value of that subscript. If there is no higher subscript,) \$HIGH returns-0.01. A negative subscript value is used in the argument to determine the existence of a variable with a subscript of zero. If \$H detects a subscript that is higher by an increment of 0.01, it terminates the search and returns that value since 0.01 is the smallest allowable increment between two subscripts. For this reason, the use of contiguous subscript values having increments of 0.01 can provide improvements in program execution speed when many \$HIGH's must be performed.

Examples:

1. Given local array: A(1),A(2.5),A(3.68)

\$H(A(l))	returns	2.5
\$H(A(2.5))	returns	3.68
\$H(A(1.5))	returns	2.5
\$H(A(3.68))	returns	-0.01

\$H(+B(1))	returns	-0.01
\$H(↑B(1,1))	returns	2
\$H(↑B(1,2))	returns	-0.01
\$H(† B(1,1,1))	returns	3
\$H(↑B(1,1,2))	returns	3
\$H(† B(1,1,3))	returns	-0.01
\$H(† B(1,1,3,-1))	returns	0

\$INTEGER

4.2.7 **\$INTEGER Function**

Type: Numeric

Syntax: \$Integer (nve)

Description:

The \$INTEGER function returns the integer portion of the specified numeric valued expression (nve). The fractional part of the nve is truncated.

Example:

This program checks for odd and even numbers by using \$I to discard any remainder resulting from division by 2. If the numbers are equal after multiplying the result by the divisor, the number is even. \$I is also used to discard any fractions that are input.

>1.10 READ "TYPE A NUMBER -",A,! S A=\$I(A) >1.20 IF \$I(A/2)*2=A T "EVEN",! G 1.1 >1.30 TYPE "ODD",! G 1.1

> D 1 TYPE A NUMBER -1 ODD TYPE A NUMBER -56 EVEN TYPE A NUMBER -241 ODD TYPE A NUMBER -2346.02 EVEN TYPE A NUMBER -

\$LENGTH

4.2.8 <u>\$LENGTH Function</u>

Type: Numeric

Syntax: \$Length (svl)

Description:

The \$LENGTH function returns the number (quantity) of characters contained in the specified string variable or literal (svl). The length of a string may range from 0 to 132 characters.

Example:

The following steps use \$L to format an output line.

I.32 READ !, "NAME=", NAM," ADDRESS=", ADR, ! G 1 I.34 TYPE "NAME: ", NAM, ?(\$L(NAM)+22), "ADDRESS: ", ADR, ! G 1

>D 1

NAME=ELSIE PFLUGG ADDRESS=34	GUELPH COURT		
NAME: ELSIE PFLUGG	ADDRESS: 34	GUELPH COURT	RT

\$M

4.2.9 \$M Function

Type: Numeric

Syntax:	\$M(marg ₁	+ - * / > < = > = > < = = = = <	marg ₂	••••	+ - * 	marg _n) ,

Description:

The \$M function allows standard arithmetic and relational arithmetic operations to be performed on numbers outside the normal range of MUMPS numbers. \$M expressions produce four-word, double precision floating-point results in the absolute value range $.14 \times 10^{-3.8} \le n \le 1.7 \times 10^{-3.8}$ with an accuracy of 17 significant digits. \$M expressions produce either a floating-point or fixed-point result depending on the last operation performed. When the last operator is an arithmetic operator, the expression result is a floating-point number which is stored as a data type 8 datum (see \$D function description). When the last operator is a relational arithmetic operator, the result is a fixed-point (MUMPS) number, either -0.01 for True relations or 0.00 for False relations.

When a floating-point result is converted to a string, the floating-point data is in the form:

0.nn ...nD mm for positive numbers greater than 1 0.nn ...nD -mm for positive numbers greater than 0 and less than 1 -0.nn ...nD mm for negative numbers less than -1 -0.nn ...nD -mm for negative numbers less than 0 and greater than -1

Expression operands (marg) must be within the subset of standard operands shown below:

- 1. A constant
- 2. A simple variable that contains a character string representation of either a MUMPS number or a valid floating-point number. Except for the floating-point output

formats shown above, mixed alphanumeric strings (e.g., "123ABC") are interpreted as zero value.

- 3. A simple local variable or a global variable that contains the results of a previous \$M operation.
- 4. A subexpression.

Illegal use of M expressions may produce MODER or MERR error messages.

Examples:

The following are examples of legal \$M expression operands:

STR where:	STR ="-6.123D 5"	12.
	STR = "5"	19.7346
	STR =".15672"	478655.1
	STR ="67651.98"	-14.07
M where:	M = 0.12D - 14	X + 4.43*(3.27+Z)
	M = -0.373468D04	where: $X = 0.12D - 03$
		Z = "0.17365421D-07"

Wherever a string interpretation of a numeric quantity is indicated, a floating-point datum is permitted. However, conversion of a floating-point datum to a fixed-point number is not allowed. Thus, although floating-point numbers can be used with string operators, a floating-point number cannot be used with arithmetic operators outside of a \$M function, and care should be taken when using the equality operator with a floating-point numeric.

The following examples illustrate string conversion of a floating-point number.

>SLA = \$M(2*4)@LTLA,!,\$D(A)
0.8DL01
2
>SLA = \$M(2*4),B = A@"***"LTLB
0.8DL01***
>SLA = \$M(2*4)LTLA?"0."D"DL01"
-0.01

The following examples demonstrate the use of \$M with the TYPE command:

> <u>S A="2", B="4", C="1A", D=".</u>	1D 2"
>T \$M(A)," ", \$M(A+4),"	", \$M(A+B)," ", \$M(C)," ", \$M(D)
6.2D 01 0.8D 01 0.8D 0 >	1 0.D 00 0.1D 02
> <u>S E=\$M(A+(B+2)-5)</u> T E	>S G=\$M(A-B+10000) T \$M(G+1000000)
0.5D 01	-0.2D 11
>	>
> <u>S G=SM(A-B/10000) T G</u>	> <u>S J=2 T \$M(J)</u>
-0.2D-03	
>	MODER>Ø •

```
><u>S tH(1,1)=$M(D*A+(B/2)/0) T tH(1,1)</u>
0.3666666666666666667D 01
>
><u>T $M(2)," ", $M(123456.1234)," ", $M(.25D 2)</u>
0.2D 01 0.1234561234D 06 0.25D 02
~
>S H= $M(B>A), I= $M(A+5=B) I H T H, " B>A", ! I 'I T I, " IT'S FALSE"
-0.01 B>A
0 IT'S FALSE
```

>

- 12

\$NEXT

4.2.10 \$NEXT Function

Type: Numeric

Syntax: \$Next (nve)

Description:

The \$NEXT function returns the Step number of the first Step following the Step specified by nve. If there are no Steps following the value of nve, \$NEXT returns zero (0).

Example:

If a program has the following steps: 1.01 1.32 4.91 10.13 then: \$N(1.01) returns 1.32 \$N(1.32) returns 4.91 \$N(2.35) returns 4.91 \$N(4.91) returns 10.13 \$N(10.13) returns O

\$PIECE

4.2.11 \$PIECE Function

Type: String

Syntax: $Piece (svl_1, svl_2 nve_1 \{, nve_2\})$

Description:

The PIECE function examines the string specified by svl_1 , which is assumed to be divided into "fields" delimited by the first character of svl_2 . PIECE returns the string value contained in the fields specified by the two arguments nve_1 and nve_2 , inclusive.

If nve₂ is not specified:

- 1. a null string is returned where $nve_1 < 0$
- 2. the (nve₁th) field is returned (without delimiters) where nve₁>0.

If nve₂ is specified:

- 1. and nve₁ <0, nve₁ is set to 1.
- 2. a null string is returned where $nve_2 < nve_1$.
- 3. the (nve₁th) field is returned (without delimiters) where nve₂ = nve₁.

If PIECE runs out of fields before reaching nve_2 , it returns any characters between the delimiter (svl_2) and the end of the string.

NOTE

- If sve1 is a global variable, no other argument can be global variables.
- 2. Nesting \$P functions is illegal.

Examples:

Given: STR="34,6.09,JOHN DOE,BOSTON,JUN,22" DEL="," X=7 Y=3

*

1.	<pre>\$PIECE (STR,DEL,3)</pre>	returns 'JOHN DOE'
2.	\$P (STR,",",Y,X-Y)	returns 'JOHN DOE, BOSTON
з.	<pre>\$PIECE (STR,"O",4)</pre>	returns 'ST'
4.	\$P (STR,","8)	returns a null string since there is no
		8th field in sve(l)
5.	\$P (STR, " ",1)	returns '34,6.09,JOHN'

\$QUERY

4.2.12 \$QUERY Function

Type: Numeric

Syntax: \$Q (gvar)

Description:

This function allows global nodes at a given level to be sequentially processed in the physical order in which they appear. This is particularly useful when used with the naked global syntax. \$Q first searches for the node indicated by gvar, and then returns the next physical subscript within that same block (or continuation block). \$Q returns -0.01 when the subscript indicated by gvar is the last physical subscript at that level. If a nonexistent global node is indicated by gvar, \$Q returns the value -0.02. If the last subscript indicated in gvar is negative, \$Q returns the first (physical) subscript at that level.

Example:

This example lists all the nodes of global [↑]M at the 5th level in the physical order in which they appear:

><u>1.1 S A=-1</u> ><u>1.2 S A=\$Q(</u>M(9,9,8,4,A)) I A>-.01 T A,"**", (A),! G \$L

Note the use of the \$L System Variable.---

><u>D 1.1</u> 100**100 1**TOM 2**3452 5**243 6**ALFRED 7**789 8**7UU 10**WH.34 3**2ALFRED NEMBHH 4**435 KLIPCH ST 9**JACK 0'C

>

\$ROOT

4.2.13 \$ROOT Function

Type: Numeric

Syntax: \$Root (nve)

Description:

The \$ROOT function returns the square root (numeric value) of nve, to two decimal places of accuracy. The nve must be positive, otherwise a MINUS error is generated.

. •

Examples:

1. ><u>T \$R(64)</u> 8 > ><u>T \$R(2)</u> 1.41 2. >

\$STEP

4.2.14 \$STEP Function

Type: String

Syntax: \$Step (nve)

Description:

The \$STEP function returns a string value which is the contents of the Step specified by nve. The string begins with the first character following the space after the Step number, and ends with the last character in the line. This function is useful when programs need to store certain data in non-executable Parts. Nesting \$5 functions is illegal.

Example:

The program segment below shows what might be part of a command evaluator. The program asks the user for an option number. If a ? is typed, the program types a 'menu' of the options available. The menu is stored under its own part number and each entry is contained within a step as a literal. This part is never executed. The FOR loop indexes on the step numbers containing the 'menu', and \$Step extracts each literal, in turn, to be output.

>1.10 READ "OPTION? ",X QUIT:X="" >1.20 IF X["?" F I=10.1:.1:10.5 TYPE !,\$S(I)

>10.10 1 ALPHA SEARCH >10.20 2 NUMERIC SEARCH >10.30 3 PAYROLL NO. SORT >10.40 4 FILE MERGE >10.50 5 OUTPUT TRANSACTION FILE

><u>D 1</u> OPTION? ? I ALPHA SEARCH 2 NUMERIC SEARCH 3 PAYROLL NO. SORT 4 FILE MERGE 5 OUTPUT TRANSACTION FILE

\$TEXT

4.2.15 \$TEXT Function

Type: String

Syntax: \$Text (nve)

Description:

The \$TEXT function translates the numeric argument nve to return up to four ASCII characters, one per byte. Each byte is masked to 7 bits, starting with the high-order byte. If it is null, it is simply ignored.

\$TEXT is primarily for use by system programmers who are familiar with the internal data formats of the MUMPS system. \$TEXT is often used in conjunction with the VIEW command to convert the contents of a location known to contain ASCII data. Nesting \$T functions is illegal.

Examples:

1. This command line types out the characters contained in the lst word of the UCI Table.¹

>1.2 A 63 T \$T(\$V(\$V(\$V(44)+8))/100)

 Step 1.2 A reconverts a subscript, created in Step 1.1 by \$C, back to a string.

> <u>1.10 S B=\$C("TST")</u> > <u>1.20 T \$T(B/16384)@\$T((B/128)&2.55)@\$T(B&2.55)</u>

><u>D 1</u> TS T

^{1.} Described in the MUMPS Programmer's Guide.

\$VIEW

4.2.16 \$VIEW Function

Type: Numeric

Syntax: \$View (nve)

Description:

The \$VIEW function returns an integer that is the decimal value of the contents of the memory location specified by the nve. The function operates on a word (as opposed to byte) address basis. Therefore, even if the nve is an odd number, it is interpreted internally as an even number by subtracting one. (See also the VIEW command, Section 3.3.25.) Only the integer portion of the nve is accepted, decimal fractions are ignored.

The use of \$VIEW is restricted to users who are logged in under the system's User Class Identifier code (UCI number 1) and to programs that reside under the control of UCI number 1 (either System Utility programs or Library Programs).

NOTE

- Protection features do not apply when referencing locations in the PDP-11's External Page (locations 57344₁₀ through 65535₁₀).
- 2. The \$VIEW function allows access to 28K words of memory. For systems with more than 28K words of memory, any references for address locations (nve) 40960 - 57342 will be interpreted as address locations 0 -16382 beginning at the base of the current partition

Examples:

1.	\$V (0)	Examine	memory	location	0 as	а	word	đ		
2.	\$V (16.62)		-	location on is igno	10		as a	a	word	(note

3. \$V (3) Examine memory location 2 as a word

APPENDIX A

GLOSSARY OF TERMS

Array	An array, which can consist of either local or global variables, is a group of subscripted variables that have a common identifier.
Binary Operator	A binary operator is an operator that requires two operands (expression elements).
Boolean Valued Expression	A Boolean Valued Expression (bve) is an expression, which, when evaluated, produces either a True (-0.01) or False (0) result.
Command	A command is the principal algorithmic component of the MUMPS Language. MUMPS commands consist of a set of keywords that characterize actions. (e.g., GOTO, SET, HALT, RUN, etc.).
Concatenation	Concatenation is the process of linking together two or more string data elements to form a single string. Concatenation is a string expression operation that is designated by the commercial "at" sign (@).
Constant	A constant is a quantity within the range of legal MUMPS numbers (±21474836.47) explicitly stated in an argument to a command or as an operand in an expression.
Data Base	Data base is that body of disk-stored information residing in global arrays.
Direct Mode	Direct Mode is that mode of system operation which enables the programmer to:
	 enter commands and/or functions for immediate execution
	 create or modify steps of a user's program

Directory

A directory is a disk resident table which can contain the names and disk starting addresses of either programs or global files. Each User Class Identifier in a MUMPS-11 system is associated with two directories; a program directory, and a global directory.

Double Numeric Quantity This term refers to MUMPS numbers whose absolute values lie in the range ±327.68 through 21474836.47 which are stored by the operating system in two consecutive words. (See also Single Numeric Quantity.)

Expression An expression is any legal combination of operands (elements) and operators. Legal expression elements include: literals, constants, variables, subexpressions, and function references. An expression may consist of a single element an element/operator combination or a series of element/operator combinations.

> An expression element is the operand component of a MUMPS expression. An expression element may be a constant, a simple variable, a literal, a local subscripted variable, a global variable, a function reference, or a subexpression.

> A 4-word floating point number in the range $\pm 0.14 \times 10^{38}$ to $\pm 1.7 \times 10^{38}$. The MUMPS \$M function allows floating point numbers to be used with the operators \pm - \star / <> =. A Floating Point number may be stored only as a local variable which is not the name of an associated array (i.e., pointer variables are excluded) or as a global variable.

A function is a MUMPS expression component that invokes an algorithm, the result of which is an expression element (operand). Each MUMPS function is assigned a unique mnemonic, the first character of which is the dollar sign (\$) symbol.

A global is a tree-structured data file stored in the common data base on the disk. Globals comprise an external system of symbolically referenced arrays.

A global variable is a subscripted variable that forms an element (or node) of a global array.

Expression Element

Floating Point Numeric

Function

Global

Global Variable

An identifier is a name consisting of one to three alphanumeric characters. The first character must be either an alphabetic character or the percent (%) symbol. Identifiers are used as names for variables, programs, library (or system) programs, and globals. The percent symbol is reserved for naming Library Programs and Globals, though any local variable can use percent as the first character of its name.

The IF Switch is a logical switch that resides in the Program Vector area in each user's partition. This switch is set to the logical result of the last executed IF statement, either True (-0.01) or False (0). Note that an IF without arguments or an ELSE only tests the logical value of the IF Switch and does not change it.

Indirect Mode Indirect Mode is that mode of system operation in which the steps of a stored program are executed. In this mode of operation, commands cannot be entered from the terminal and programs cannot be created or modified.

Indirect Reference An indirect reference is a feature of the language that permits a string variable to represent a command's argument or argument list. In operation, the string value of the variable is taken as the argument or argument list. The indirection symbol, back arrow (+) or underscore (__), must precede the variable reference.

> A job is any user activity which requires the use of a partition. For example, logging in or STARTing a program are Jobs.

This term refers to those programs that are listed in the Program Directory of the System UCI (UCI #1) and have a percent symbol (%) as the first character of their names. Programs residing in the system in this way can be run by any user regardless of UCI.

A literal is an element of the language that permits the explicit representation of character strings in expressions and in command and function arguments by delimiting them with quotation marks (""). Literals may not contain:

quotation marksCTRL OLine FeedCarriage RETURNCTRL CForm FeedALTMODECTRL UVertical TabRUBOUT (DEL)NUL

Identifier

IF Switch

Library Program

Literal

Job

Local Variable

Naked Reference

A local variable is a variable that resides in the partition of the program that created it (as opposed to a global variable).

The naked reference is a feature that provides an abbreviated method for accessing global variables to reduce disk access time. This permits subsequent references to a global to be made simply by specifying an up-arrow (†) followed by one or more subscripts. The variable name is assumed from the last global reference in which a name explicitly stated. The first was subscript in the naked reference replaces last subscript in the previous reference (either naked or complete). Using the naked reference reduces disk access time since the search for the specified node begins at the subscripting level attained by the last global reference rather than at the global directory level.

A node is a global array element addressed by a subscript.

Numbers in MUMPS are signed fixed-point quantities in the range ±21474836.47. Decimal fractions greater than two places are truncated to two places.

A numeric valued expression (nve) is an expression which, when evaluated, produces a numeric result.

An operator is a component of a MUMPS expression that invokes an algorithm to perform either arithmetic, string, or Boolean manipulations. (See binary operator and unary operator).

A part number is the integer portion of a step number and is used to refer collectively to all steps having a common integer base.

A partition is the memory area within which a job resides. A partition is allocated to a job either at terminal log-in time or upon execution of the START command. A partition contains both program and local variable storage areas as well as program state information necessary for timesharing operation.

Node

Numbers

Numeric Valued Expression

Operator

Part Number

Partition

Pattern Verification Pattern verification is a feature of the language which permits evaluation of text strings for the occurrence of desired combinations of alphabetic, numeric, and punctuation characters. Pattern verification is specified by the "?" operator followed by Pattern Specification Codes (psc).

Principal I/O Device This term refers to the keyboard terminal that initiated the job. This is the device to which control returns when an error message is to be output or when an ASSIGN O command is issued.

Program Name A program name is an identifier that is associated with a particular program. System Library program names must use the percent symbol (%) as the first character.

Programmer Access Code The Programmer Access Code (PAC) is a three-character code, created at System Generation time, that allows the terminal user to enter Direct Mode.

Queue A queue is an ordered list in which the first item to be entered is the first item to be removed (first-in-first-out sequence).

Run Queue The Run Queue is a System Queue which contains the number of the job currently executing in its time slice. This queue is effectively a one entry queue.

Secondary Storage This term refers to all I/O devices which are not used to contain the global data base (non-disk), (i.e., paper tape, magtape, or DECtape).

Single Numeric Quantity This term refers to MUMPS numbers in the range ±327.67 which are stored by the operating system in one 16-bit word. (See also Double Numeric Quantity).

Sparse Array A sparse array refers to the method of storage allocation used for local and global arrays in which space is allocated only as variables are explicitly defined (unlike other languages which require dimension or size statements for preallocation of storage).

Step Number A step number is a number used to identify each line of a MUMPS program. A step number must be in the range 0.01 - 327.67, excluding all numbers in this range that are integers.

String A string is a contiguous combination of any of the ASCII characters. (132 characters maximum) String Concatenation

String Valued Expression

Subexpression

Subscripts

Subscripted Variable

System Program

System Queues

System UCI

System Variable

Time Slice

See Concatenation.

A string valued expression (sve) is an expression which produces a string result upon evaluation.

A subexpression is an expression element that consists of any legitimate expression enclosed in parentheses.

A subscript is a numeric valued expression or expression element which is appended to a local or global variable name to uniquely identify specific elements of an array. Subscripts are enclosed in parentheses. Multiple subscripts must be separated by commas.

A subscripted variable is a variable to which a subscript is affixed (see subscript and variable). Both global and local variables are forms of subscripted variables.

A System Program is a program either supplied by DEC or created by the MUMPS user which is used to assist the MUMPS system owner in the operational maintenance of the system. System Programs normally reside under the protection of the System UCI (UCI #1).

This term refers to the set of queues used by the MUMPS Operating System to control the allocation of system resources (see Run Queue and Wait Queue).

The System User Class Identifier (UCI) code is that UCI code assigned to the first entry in the system's UCI table. The Program and Global Directories associated with the System UCI are used to contain both System and Library programs and globals.

A System Variable is a variable that is permanently defined within the operating system. These variables provide system and control information to all programs. The first character of a System Variable is always a dollar sign (\$). System Variables are maintained and modified by the operating system and/or system manager only.

This term refers to the period of time allocated by the operating system to process a particular partition's program. This term is synonymous with 'timesharing interval'. Unary Operator A unary operator is an operator that requires a single operand (expression element).

User Class Identifier (UCI) A UCI is a three-character code used at terminal log-in time to permit access to the group of programs and global files with which it is associated. When used with the Programmer Access Code, the UCI allows these programs to be modified and new programs to be created.

Variable A variable is the symbolic representation of a logical storage location. Specific types include local, global, simple and subscripted variables. Variables are symbolically referenced by means of identifiers.

Wait Queues The Wait Queues are a group of System Queues which contain the numbers of the jobs awaiting service by the operating system.

APPENDIX B

MUMPS CHARACTER SET

The following table shows, with the corresponding octal and decimal equivalents, the 128-character set of 7-bit ASCII code used by MUMPS for data, command, and control purposes. In addition, the order of the character set as shown establishes the MUMPS collating sequence used by the system's Expression Evaluator when establishing string relationships.

For command and control purposes, MUMPS uses the 64-character graphic subset. The system also uses the control codes shown in brackets ([]). These codes should not be used as input data. The NUL, code 000, is used internally as a logical end-of-message and cannot be used. Characters shown in braces ({ }) are part of the 1963 ASCII Character Set and may appear in the character set of some terminals.

All characters may be used for data input and output except for these mentioned above. The system does not perform any character conversion. It is the programmer's responsibility to perform all upper/lower-case letter conversions or mappings which are required for the particular application.

Octal Code	Decimal Code	e Character	Octal Code	Decimal Code	Character
L 000	000	NUL	[025	021	NAK (CTRL U)*]
001	001	SOH (Backspace)†	026	022	SYN
002	002	STX (Forward space)†	027	023	ETB
003	003	ETX (CTRL C)* (Write EOF)	1 030	024	CAN
004	004	EOT (Write block) [†]	031	025	EM
005	005	ENQ (Rewind) [†]	032	026	SUB
006	006	ACK (Read block) [†]	[033	027	ESC (ALT MODE)*]
007	007	BELL	034	028	FS
L 010	008	BS* (Read label)†	035 لـ	029	GS
011	009	HT	036	030	RS
012	010		037	031	US
013	011	VT	040	032	Space
014	012	FF	041	033	!
L 015	013		042	034	11
_ 016	014	so	043	035	#
017	015	SI(CTRL 0)*	044	036	\$
020	016	DLE	045	037	%
021	017	DC1	046	038	&
022	018	DC2	047	039	,
023	019	DC3	050	040	(
024	020	DC4	051	041)

CHARACTER SET

*Asterisk denotes the control function for MUMPS terminals, if different from specified or other use. †Dagger denotes the control function for magtape devices.

MUMPS CHARACTER SET

CHARACTER SET (Cont)

Octal Code	Decimal Code	Character	Octal Code	Decimal Code	Character
052	042	*	125	085	U
053	043	+	126	086	V
054	044	,	127	087	W
055	045		130	088	X
056	046		131	089	Y
057	047	1	132	090	Z
060	048	0	133	091	[
061	049	1	134	092	$\overline{\chi}$
062	050	2	135	093]
063	051	3	136	094	\wedge { \uparrow }
064	052	4	137	095	- {~}
065	053	5	140	096	1
066	054	6	141	097	a
067	055	7	142	098	b
070	056	8	143	099	C
071	057	9	144	100	d
072	058	:	145	101	e
073	059	;	146	102	f
074	060	<	147	103	g
075	061	=	150	104	h
076	062	>	151	105	i
077	063	?	152	106	j
100	064	@	153	107	k
101	065	Ă	154	108	1
102	066	В	155	109	m
103	067	c	156	110	n
104	068	D	157	111	0
105	069	Ē	160	112	p
106	070	F	161	113	q
107	071	G	162	114	r ·
110	072	H	162	115	S
111	073	I	164	116	t
112	074	J	165	117	u
112	075	K	166	118	v
114	076	L	167	119	W
115	077	M	170	120	x
116	078	N	171	120	у
117	079	0	172	122	Z
120	080	P	172	122	(
120	081	Q	175	125	
121	082	R	174	124	א (ALT MODE)*
122	083	S	176	125	\sim (ALT MODE)*
125	085	T	177	120	DEL (RUBOUT)†
127		1	1 / /	1 4 1	

*Asterisk denotes the control function for MUMPS terminals, if different from specified or other use. †Dagger denotes the control function for magtape devices.

APPENDIX C

EXPLANATION OF MUMPS MESSAGES

When execution of a MUMPS program is terminated by either an error, a CTRL C, or by pressing the BREAK key, the program executive outputs a short message to indicate the reason for termination. This message is followed by the number of the Step being executed and the program name unless the error occurred while in Direct Mode. The error message format is:

?message>spn_pnam

MUMPS messages are categorized as follows:

- 1. MUMPS Programming Error Messages result from errors associated with programming problems (either incorrect language syntax or semantic misunderstandings).
- Voluntary Program Termination Message there is only one message of this type.
- 3. Debugging Aid Message indicates that a BREAK command has been encountered in the program.
- 4. Operating System Error Messages result from various troubles which are detected by the operating system and which are beyond the control of the MUMPS application programmer.

MUMPS errors are considered terminal unless the user's program Sets the \$E System Variable for application program control of error processing. The programmer may Set \$E to a Step or Part number (S_\$E=spn) to which control will go if an error occurs (except GARB0 - GARE4 errors which are reported only on the console terminal, and do not terminate a running job). When \$E is set to an spn and an error occurs, the system transfers control to the spn and resets \$E to an index in the range 0 through -0.37 which indicates the type of error encountered (e.g., 0 = INRPT, -0.01 = MXNUM - see below). The number of the Step that contains the error is entered in the \$W System Variable. The system also cancels all currently active DO, FOR, and CALL commands. It is the user's responsibility to reset \$E to an spn if he wishes to control further error processing; otherwise, error processing reverts to system control.

If an error occurs and \$E is not set by the programmer, the action taken by the system depends on the mode in which the user signed on at log-in. If the programming access code (PAC) was used, control is returned to Direct Mode after the error message is output. Otherwise, the job is aborted after typing the error and 'EXIT' messages and the terminal is automatically logged-out.

Each of the messages is explained on the pages which follow:

C.1 <u>MUMPS PROGRAMMING ERROR MESSAGES</u>

Message	\$E Index	Meaning
CMMND	-0.15	Indicates illegal use of a command:
		 Command is undefined in the language;
		 An argument has been omitted where reguired.
DIVER	-0.19	Indicates an attempt to perform division by zero.
DKSER	-0.04	If not a system software error (Section C.4) this user software error indicates an attempt to:
		 use VIEW command to access a block number larger than size of the referenced disk, or a nonexistent disk; or
		 use the disk (e.g., creating global variables, issuing the FILE, LOAD, etc., commands) under a UCI that has no associated directories.
FRACT	-0.08	Indicates that a fractional number was encountered when the process being executed was expecting a integer number. Also involved when a Step number has no fractional part.
FUNCT	-0.07	Indicates that the function is undefined in the language.
LBOV	-0.14	Indicates an attempt to input or output a line greater than 132 characters.
\$MERR	-0.36	Indicates that an error occurred in \$M processing.
		1. exponent overflow
		2. exponent underflow
		3. division by 0
		 illegal trap instruction (system error)
MINIM	-0.03	Indicates that a number has more than two digits following the decimal point.
MINUS	-0.12	Indicates that a negative or zero number was encountered when a positive number was expected. For example, MUMPS causes a MINUS error if the user references a subscripted variable with a negative subscript: Only positive subscripts are allowed, except when using the \$HIGH function (Section 4.2.6).

Message	ŞE Index	Meaning
MODER	-0.23	 An nve was encountered where an svl was expected or vice versa.
		2. Argument to \$TEXT is not numeric.
		3. Argument to \$VIEW is not numeric.
MXNUM	-0.01	Indicates that the value of a number has exceeded the integer bounds set by the MUMPS system. The maximum value for a number is ± 21474836.47 .
MXSTR	-0.02	Indicates that the string has exceeded maximum length allowed (132 characters).
NAKED	-0.29	Indicates that the present user attempted to reference a global variable using "naked" syntax:
		 prior to any full syntax reference; or
		 after another user KILLed the global variable.
NODEV	-0.13	Indicates an attempt to ASSIGN a nonexistent device or the use of an illegal device number.
NOPGM	-0.28	Reference is made to a program name that does not exist in the program directory for this UCI and is not in the directory of Library (%) Programs.
NOTSY	-0.34	Indicates that the referenced device or function is not in the system (it may not have been linked at system generation).
NXMEM	-0.05	Non-Existent Memory was referenced in VIEW command or \$VIEW function.
PGMOV	-0.24	Indicates that there is insufficient space available in the partition. Caused by:
		 too many program steps in the program being created via the terminal or in the program being loaded; (LOAD, CALL and OVERLAY commands)
		 too many local variables;
		 expression or subscript nesting too deep.

Message	\$E Index	Meaning
PROT	-0.06	Indicates that an attempt was made to use either the VIEW Command or the \$VIEW Function from a non-Library (%) Program or when not logged in under the System UCI. Also indicates that the MODIFY command issued from Indirect Mode specified an spn smaller than the current spn.
SBSCR	-0.09	Indicates illegal subscript usage:
		subscript out of range;negative subscript.
SPNER	-0.17	Indicates that an illegal or nonexistent Step or Part number was used.
STKOV	-0.10	Indicates that the available stack space is used up. Generally indicates nesting is too deep in DO or CALL statements.
STKUN	-0.11	Indicates execution of the Overlay command from Direct Mode (stack underflow).
SYMOV	-0.16	Symbol Table Overflow occurred on an attempt to create or change a local variable.
SYNTX	-0.27	Indicates that the current Step being executed has an error in syntax. Syntax errors include illegal punctuation, illegal use of operators, illegal use of parentheses, as well as errors encountered in editing a Step. Syntax errors comprise a great majority of errors made in the MUMPS system and usually the user will be able to determine the exact cause of the error by merely looking at the Step concerned.
UNDEF	-0.21	Indicates a reference to an undefined local or global variable.

C.2 VOLUNTARY PROGRAM TERMINATION

Message	\$E Index	Meaning
INRPT	0	Signifies interruption of program execution caused by typing CTRL C or pressing the BREAK key.

C.3 DEBUGGING AID MESSAGE

Message	\$E Index	Meaning
?n BREAK	None	Indicates that program control has reached a BREAK command at Step n. BREAK commands are used to interrupt execution of the program for debugging purposes. The GO command may be typed to resume operation.

C.4 MUMPS OPERATING SYSTEM ERROR MESSAGES

Message	\$E Index	Meaning
GARB0	None	Disk error while reading a data block.
GARB1	None	Disk error while writing a data block.
GARB2	None	Disk error while reading a bit map.
GARB3	None	Disk error while writing a bit map.
GARB4	None	Disk error, an attempt to deallocate a bit map or data block not yet allocated.

NOTE

The above errors are disk errors detected by the system's Garbage Collector routine. The message is output to the console terminal. GARB1 and GARB3 result in suspension of all disk I/O until system restart. Notify system manager.

- DBDGD -0.31 Indicates a data base degradation. The system attempted to read a block that was not actually allocated. Notify system manager.
- DKDER -0.33 Indicates that a disk I/O error occurred on an attempt to write a global data buffer. The error is not given until the write is actually attempted.
- DKFUL -0.26 Indicates that there is no more room on the disk for global or program storage. Caused by SET and FILE commands. Notify system manager.

DKHER -0.20 Indicates disk hardware error. Notify system manager.

DKSER -0.04 In addition to conditions listed under Section C.1, this may indicate that disk block pointers in the global data base reference nonexistent or invalid disk blocks. Notify system manager.

C-5

Message	\$E Index	Meaning
DSKDG	-0.18	Indicates disk degradation. Attempt was made to allocate bit map for data storage. The system corrects the bit map subsequent to this error. Notify system manager.
DTERR	-0.30	Indicates DECtape hardware or operator error. Common causes are:
		1. not set to ON LINE
		2. not set to WRITE ENABLE
		3. unit number not selected
LPERR	-0.38	Indicates a line printer hardware error. Common causes are:
		1. device off line
		2. out of paper
		3. yoke open
		4. power off
MTERR	-0.37	Indicates magtape hardware or operator error as determined by the current contents of the \$A System Variable. The system generates this error only if the user SET the \$E System Variable.
PARER	None	A parity error occurred on an ll/70 when referencing an address in the partition. The job is HALTed, and that partition cannot be reused.
PLDER	-0.35	The system cannot retrieve the program being LOADed, CALLed, or STARTed. The
		FILE command did not complete writing the program. The user must re-FILE the back-up copy of the program.
SWAP	-0.32	Indicates
		 that the previous swap-out overflowed the user partition stack. The error is not reported until the next swap-in.
		 imminent system stack overflow. May be caused by faulty programming techniques, for example:
		1 10 F T=1.1.1000 D 2

1.10 F I=1:1:1000 D 2 2.10 D 1

Message	\$E Index	Meaning
SYSDG	-0.25	Indicates that the table in main memory which represents the bit maps on a physical disk unit (Disk Storage Allocation Table) does not correspond to the block allocation specified by the disk's bit maps. The Disk Block Tally Utility Program allows recovery from this error. Notify system manager.
SYSER	-0.22	System stack underflow on swapout. Notify system manager.

APPENDIX D

SYMBOL USAGE

The following special symbols are used by MUMPS in addition to the logical operators described in Chapter 2.

Symbol

:

Definition

- # Number sign is used as a format control character to initiate a Page Feed or a FORM FEED on an output device.
- ! Exclamation point is used as a format control character to initiate a Carriage RETURN/LINE FEED sequence on an output device.

? Question mark is multiply defined:

- 1. as an output format control character for terminals, line printer and paper-tape punch, it is followed by an nve to indicate the number of spaces to tabulate in from the absolute left margin(e.g., ?5=5 spaces from the left margin);
- 2. as an expression operator, it is followed by a Pattern Specification Code (psc).
- 3. it is the first character printed when a BREAK command or error interrupts a program's execution.

Comma is used as the term separator in an argument list.

- Space is multiply defined:
- A command followed immediately by two spaces indicates the command has no arguments;
- One space separates a command from its arguments, or the last argument of a preceding command from the next command on the line.
- Colon is multiply defined:
 - a delimiter for field separation in the argument of FOR, MODIFY, and ASSIGN commands.
 - 2. used to indicate the presence of an optional expression appended to a command or the argument of a command (where allowed).

D-1

Symbol

;

>

Definition

- 3. used to indicate the presence of an optional bve appended to a command (;bve may not be appended to FOR, ELSE or IF commands). If the bve is true, the command is executed. If the bve is false, control is passed to the next command on the line or the next line (whichever is applicable). The "next command on the line" is identified by skipping to the second space following the bve. If a bve is appended to a command no argument of that command may contain a space (i.e., a string literal enclosed in quotes).
- Semicolon is used as a delimiter to indicate that the remainder of a line is a comment.
- Right caret is the prompting character used by MUMPS-11 when operating in Direct Mode to signal to the user that the system is ready to accept a command; that is, commands and functions may be entered for immediate execution, or program steps may be entered for program execution.
- \$ Dollar sign is multiply utilized.
 - 1. precedes the first character of a System Variable.
 - 2. precedes the first character of a function name.
 - Percent sign is used as the first character of a library program or library global name.

н н

g

- Quotation marks are used to delimit literals.
- + or

Back arrow or underscore is used to specify the indirection operation for command argument replacement.

 \uparrow or \uparrow

Up-arrow or up caret precedes a global variable reference.

APPENDIX E

CONVERSION TABLES

2^x IN DECIMAL

x	2'	x	2*	×	2*
0.001 0.002 0.003 C.004 0.005 0.006 0.007	1.00069 33874 62581 1.00138 72557 11335 1.00208 16050 79633 1.00277 64359 01078 1.00347 17485 09503 1.00416 75432 38973 1.00466 38204 23785	0.01 0.02 0.03 0.04 0.05 0.06 0.07	1.00695 55500 56719 1.01395 94797 90029 1.02101 21257 07193 1.02811 38266 56067 1.03526 49238 41377 1.04246 57608 41121 1.04971 66836 23067	0.1 0.2 0.3 0.4 0.5 0.6 0.7	1.07177 34625 36293 1.14869 83549 97035 1.23114 44133 44916 1.31950 79107 72894 1.41421 35623 73095 1.51571 65665 10398 1.62450 47927 12471
0.008 0.009	1.00556 05803 98468 1.00625 78234 97782	0.08 0.09 10 ^{± 1}	1.05701 80405 61380 1.06437 01824 53360	0.8 0.9	1.74110 11265 92248 1.86606 59830 73615

n log₁₀ 2, n log₂ 10 IN DECIMAL

n	n log ₁₀ 2	n log ₂ 10	n	n log₁₀ 2	n log ₂ 10
1	0.30102 99957	3.32192 80949	6	1.80617 99740	19.93156 85693
2	0.60205 99913	6.64385 61898	7	2.10720 99696	23.25349 66642
3	0.90308 99870	9.96578 42847	8	2.40823 99653	26.57542 47591
4	1.20411 99827	13.28771 23795	9	2.70926 99610	29.89735 28540
5	1.50514 99783	16.60964 04744	10	3.01029 99566	33.21928 09489

ADDITION AND MULTIPLICATION TABLES

Addition

Multiplication

 $\begin{array}{c} 0 > 0 = 0 \\ 1 = 1 > 0 = 0 \\ 1 > 1 = 1 \end{array}$

Binary Scale

$0 + 1 = \begin{array}{c} 0 + 0 = 0 \\ 1 + 0 = 1 \\ 1 + 1 = 10 \end{array}$	0.8

Octal Scale

0	01	02	03	04	05	06	07
1	02	03	04	05	06	07	10
2	03	04	05	06	07	10	11
3	04	05	06	07	10	11	12
4	05	06	07	10	11	12	13
5	06	07	10	11	12	13	14
6	07	10	11	12	13	14	15
7	10	11	12	13	14	15	16

MATHEMATICAL CONSTANTS IN OCTAL SCALE

<i>π</i> = 3.11037	5524218	e = 2.55760	5213058	γ =	0.44742	147707 ₈
$\pi^{-1} = 0.24276$	301556:	e ⁻¹ = 0.27426	5306618	$\ln \gamma =$	- 0.43127	233602:
$\sqrt{\pi} = 1.61337$	6110678	$\sqrt{e} = 1.51411$	2307048	log ₂ $\gamma =$	- ,0.62573	0306458
$\ln \pi = 1.11206$	4044358	log₀ e = 0.33626	754251:	$\sqrt{2} =$	1.32404	7463208
$\log_2 \pi = 1.51544$	1632238	log₂ e ≔ 1.34252	1662458	In 2 =	0.54271	027760:
$\sqrt{10} = 3.12305$	407267 ₈	$\log_2 10 = 3.24464$	7411368	In 10 =	2.23273	067355:

POWERS OF TWO

n 2	n 2	n																		
_	0 1.0																			
	1 0.5 2 0.25																			
8	3 0.12	5																		
32	5 0.03	1 25																		
		5 625 7 812 5																		
		3 906 25 1 953 125																		
1 024 1	0.00	0 976 562 5																		
2 048 1 4 096 1		10 488 281 2 10 244 140 6																		
8 192 1 16 3 8 4 1		0 122 070 3 0 061 035 1																		
32 768 1	5 0.00	0 030 517 5	78 125	F																
65 536 1 131 072 1	7 0.00	0 015 258 7 0 007 629 3	94 531	25																
262 144 1 524 288 1		0 003 814 6 0 001 907 3																		
1 048 576 2 2 097 152 2		0 000 953 6 0 000 476 8																		
4 194 304 2	2 0.00	0 000 238 4	18 579	101 5	62 5															
8 388 608 2 16 777 216 2		0 000 119 2 0 000 059 6				5														
33 554 432 2 67 108 864 2		0 000 029 8																		
134 217 728 2	7 0.00	0 000 007 4	50 580	596 9	23 82	3 125														
536 870 912 2	9 0.00	0 000 001 8	62 645	149 2	30 95	7 031	25													
1 073 741 824 3 2 147 483 648 3		0 000 000 9																		
. 4 294 967 296 3 8 589 934 592 3		0 000 000 2																		
17 179 869 184 3 34 359 738 368 3	4 0.00	0 000 000 C	5 8 207	660 9	13 467	7 407	226 56	52 5												
68 719 476 736 3	6 0 00	ю 000 000 c	14 551	915 2	28 366	5 851	806 64	10 625												
137 438 953 472 3 274 877 906 944 3		0 000 000 0 0 000 000 0																		
549 755 813 888 3 1 099 511 627 776 4		0 000 000 0 0 000 000 0								i										
2 199 023 255 552 4 4 398 046 511 104 4	1 0.00	0 000 000 0	00 454	747 3	50 886	5 464	118 95	57 519	531 2	25										
8 796 093 022 208 4	3 0.00	0 000 000 C	00 113	686 8	37 72	1 616	029 73	39 379	882 8	812 5										
17 592 186 044 416 4 35 184 372 088 832 4		0 000 000 0																		
70 368 744 177 664 4 140 737 488 355 328 4		0 000 000 C																		
281 474 976 710 656 4	0 .00	0 000 000 0	00 003	552 7	13 678	800	500 92	29 355	621 3	37 89 0	625	6								
1 125 899 906 842 624 5	0.00	0 000 000 C	000 00	888 1	78 419	9 700	125 23	32 338	905 3	34 472	656	25								
2 251 799 813 685 248 5 4 503 599 627 370 496 5		0 000 000 0 0 000 000 0											5							
9 007 199 254 740 992 5 18 014 398 509 481 984 5		0 000 000 C																		
36 028 797 018 963 968 5 72 057 594 037 927 936 5	5 0.00	0 000 000 C	000 000	027 7	55 579	5 615	628 91	13 510	5 9 0 7	91 702	270	5u7	812							
144 115 188 075 855 872 5	7 0.00	0 000 000 0	000 000	006 9	38 893	3 9 03	907 22	28 377	647 6	97 925	567	626	953	125	_					
288 230 376 151 711 744 5 576 460 752 303 423 488 5	9 0.00	0 000 000 C 0 000 000 C	00 000	001 7	34 723	3 475	976 80	07 094	411 9	24 481	391	906	738	281	25					
1 152 921 504 606 846 976 6 2 305 843 009 213 693 952 6		0 000 000 0 0 000 000 0														5				
4 611 686 018 427 387 904 6 9 223 372 036 854 775 808 6	2 0.00	0 000 000 000 000 000 000 000 000 000 000 000 000 000 000 000 000 000 000 000 000 000 000 000 000 000 000 000 000 000 000 000 000 000 000 000 000 000 000 000 000 000 000 000 000 000 000 000 000 000 000 000 000 000 000 000 000 000 000 000 000 000 000 000 000 000 000 000 000 000 000 000 000 000 000 000 000 000 000 000 000 000 000 000 000 000 000 000 000 000 000 000 000 000 000 000 000 000 000 000 000 000 000 000 000 000 000 000 000 000 000 000 000 000 000 000 000 000 000 000 000 000 000 000 000 000 000 000 000 000 000 000 000 000 000 000 000 000 000 000 000 000 000 000 000 000 000 000 000 000 000 000 000 000 000 000 000 000 000 000 000 000 000 000 000 000 000 000 000 000 000 000 000 000 000 000 000 000 000 000 000 000 000 000 000 000 000 000 000 000 000 000 000 000 000 000 000 000 000 000 000 000 000 000 000 000 000 000 000 000 000 000 000 000 000 000 000 000 000 000 000 000 000 000 000 000 000 000 000 000 000 000 000 000 000 000 000 000 000 000 000 000 000 000 000 000 000 000 000 000 000 000 000 000 000 000 000 000 000 000 000 000 000 000 000 000 000 000 000 000 000 000 000 000 000 000 000 000 000 000 000 000 000 000 000 000 000 000 000 000 000 000 000 000 000 000 000 000 000 000 000 000 000 000 000 000 000 000 000 000 000 000 000 000 000 000 000 000 000 000 000 000 000 000 000 000 000 000 000 000 000 000 000 000 000 000 000 000 000 000 000 000 000 000 000 000 000 000 000 000 000 000 000 000 000 000 000 000 000 000 000 000 000 000 000 000 000 000 000 000 000 000 000 000 000 000 000 000 000 000 000 000 000 000 000 000 000 000 000 000 000 000 000 000 000 000 000 000 000 000 000 000 000 000 000 000 000 000 000 000 000 000 000 000 000 000 000 000 000 000 000 000 000 000 000 000 000 000 000 000 000 000 000 000 000 000 000 000 000 000 000 000 000 000 000 000 000 000 000 000 000 000 000 000 000 000 000 000 000 000 000 000 000 000 000 000 000 000 000 000 000 000 000 000 000 000 000 000 000 000 000 000 000 000 000 000 000 000 000 000 000 000 000 000 000 000 000 000 000 000 000 000 000 000 000 000 000 000 000 000 000 000 0	00 000	000 2	16 84	0 434	497 10	00 886	801 4	190 560) 173	988	342	285	156	25				
18 446 744 073 709 551 616 6	4 0.00	0 000 000 0	000 000	000 0	54 21	0 108	624 27	75 221	700 3	372 6 40	043	497	085	571	289	062				
36 893 488 147 419 103 232 6 73 786 976 294 838 206 464 6	6 0.00	0 000 000 0 0 000 000 0	000 000	000 0	13 55	2 527	156 08	5 8 8 05	425 0	093 160	010	874	271	392	822	265	625			
147 573 952 589 676 412 928 6 295 147 905 179 352 825 856 6		0 000 000 000 000 000 000 000 000 000																		
590 295 810 358 705 651 712 6 1 180 591 620 717 411 303 424 7	9 0.00	0 000 000 000 000 000 000 000 000 000	000 00	000 0	01 69	4 065	894 50	08 600	678 1	36 645	001	359	283	924	102	783	203	125		
2 361 183 241 434 822 606 848 7	1 0.00	0 000 000 0	000 000	000 0	00 42	3 516	473 62	27 150	169 5	534 161	250	339	820	981	025	695	800	781	25	
4 722 366 482 869 645 213 696 7	2 0.00	0 000 000 0	000 000	000 0	00 21	1 758	236 8	13 575	084 7	67 080	625	169	910	490	512	847	900	390	625	

CONVERSION TABLES

OCTAL-DECIMAL CONVERSION

OCTAL-DECIMAL INTEGER CONVERSION TABLE

	0	1	2	3	4	5	6	7]		0	1	2	3	4	5	6	7
0000 0000 0000	0000	0001	0002	0003	0004	0005	0006	0007	1	0400	0256	0257	0258	0259	0260	0261	0262	0263
0777 0511 0010	8000	0009	0010	0011	0012	0013	0014	0015		0410	0264	0265	0266	0267	0268	0269	0270	0271
(Octal) (Decimal) 0020	0016		0018				0022			0420							0278	
0040	0032	0033	0034	0035	0036	0037	0038	0039			0288	0289	0290	0291	0292	0293	0294	0295
Octal Decimal 0050			0042 0050							0450 0460							0302	
10000 · 4096 0070			0058				0062										0318	
20000 · 8192 30000 · 12288 0100	0064	0065	0066	0067	0069	0060	0070	0071		0500	0320	0321	0222	0222	0324	0325	0326	0227
	0004		0066 0074				0070										0320	
	0080																0342	
	0088									0530 0540							0350	
0150	0104	0105	0106	0107	0108	0109	0110	0111		0550	0360	0361	0362	0363	0364	0365	0366	0367
0160			0114							0560 0570							0374 0362	
0200	0128		0130							0600 0610							0390 0398	
	0144									0620	0400	0401	0402	0403	0404	0405	0406	0407
	0152																0414 0422	
	0160 0168																0430	
	0176																0438	
0270	0184	0185	0186	0187	0188	0189	0190	0191		0670	0440	0441	0442	0443	0444	0445	0446	0447
	0192																0454	
	0200 0208																0462 0470	
0330	0216	0217	0218	0219	0220	0221	0222	0223		0730	0472	0473	0474	0475	0476	0477	0478	0479
	0224 0232							0231 0239									0486 0494	
0360	0240	0241	0242	0243	0244	0245	0246	0247		0760	0496	0497	0498	0499	0500	0501	0502	050 3
0370	0248	0249	0250	0251	0252	0253	0254	0255		0770	0504	0505	0506	0507	0508	0509	0510	0511
	0	1	2	3	4	5	6	7		ſ	0	1	2	3	4	5	6	7
1000 0512 1000	0512	0513	0514	0515	0516	0517	0518	0519	ſ	1400	0768	0769	0770	0771	0772	0773	0774	0775
to to 1010	0520	0521	0522	0523	0524	0525	0526	0527)	1410	0776	0777	0778	0779	0780	0781	078 2	0783
	0528 0536																0790 0798	
	0544	0545	0546	0547	0548	0549	055 0	0551		1440	0680	0801	0802	0803	0804	0805	080 6	0807
1050			0554 0562					0559									0814 0822	
1060 1070			0562					0575										
1100	0576	0577								1470		0020	0020	0827	0828	0829	0830	
1100 1110			AE 70	0570	0590	05.91	0582	0582								0829		
1120	0584		0578 0586				0582 0590			1500	0832	0833	0834	0835	0836	0829 0837	0830 0838 0846	0839
	05 92	0585 0593	0586 0594	0587 0595	0588 0596	0589 0597	0590 0598	0591 0599		1500 1510 1520	0832 0840 0848	0833 0841 0849	0834 0842 0850	0835 0843 0851	0836 0844 0852	0829 0837 0845 0853	0838 0846 0854	0839 0847 0855
1130	05 92 0600	0585 0593 0601	0586 0594 0602	0587 0595 0603	0588 0596 0604	0589 0597 0605	0590 0598 0606	0591 0599 0607		1500 1510 1520 1530	0832 0840 0848 0856	0833 0841 0849 0857	0834 0842 0850 0858	0835 0843 0851 0859	0836 0844 0852 0860	0829 0837 0845 0853 0861	0838 0846 0854 0852	0839 0847 0855 0863
1140 1150	0592 0600 0608 0616	0585 0593 0601 0609 0617	0586 0594 0602 0610 0618	0587 0595 0603 0611 0619	0588 0596 0604 0612 0620	0589 0597 0605 0613 0621	0590 0598 0606 0614 0622	0591 0599 0607 0615 0623		1500 1510 1520 1530 1540 1550	0832 0840 0848 0856 0864 0872	0833 0841 0849 0857 0865 0873	0834 0842 0850 0858 0866 0874	0835 0843 0851 0859 0867 0875	0836 0844 0852 0860 0868 0876	0829 0837 0845 0853 0861 0869 0877	0838 0846 0854 0852 0870 0878	0839 0847 0855 0863 0871 0879
1140 1150 1160	0592 0600 0608 0616 0624	0585 0593 0601 0609 0617 0625	0586 0594 0602 0610 0618 0626	0587 0595 0603 0611 0619 0627	0588 0596 0604 0612 0620 0628	0589 0597 0605 0613 0621 0629	0590 0598 0606 0614 0622 0630	0591 0599 0607 0615 0623 0631		1500 1510 1520 1530 1540 1550 1560	0832 0840 0848 0856 0864 0872 0880	0833 0841 0849 0857 0865 0873 0881	0834 0842 0850 0858 0866 0874 0882	0835 0843 0851 0859 0867 0875 0883	0836 0844 0852 0860 0868 0876 0884	0829 0837 0845 0853 0861 0869 0877 0885	0838 0846 0854 0852 0870 0878 0886	0839 0847 0855 0863 0871 0879 0887
1140 1150 1160 1170	0592 0600 0608 0616 0624 0632	0585 0593 0601 0609 0617 0625 0633	0586 0594 0602 0610 0618 0626 0634	0587 0595 0603 0611 0619 0627 0635	0588 0596 0604 0612 0620 0628 0636	0589 0597 0605 0613 0621 0629 0637	0590 0598 0606 0614 0622 0630 0638	0591 0599 0607 0615 0623 0631 0639		1500 1510 1520 1530 1540 1550 1560 1570	0832 0840 0848 0856 0864 0872 0880 0888	0833 0841 0849 0857 0865 0873 0881 0889	0834 0842 0850 0858 0866 0874 0882 0890	0835 0843 0851 0859 0867 0875 0883 0891	0836 0844 0852 0860 0868 0876 0884 0892	0829 0837 0845 0853 0861 0869 0877 0885 0893	0838 0846 0854 0852 0870 0878 0886 0894	0839 0847 0855 0863 0871 0879 0887 0895
1140 1150 1160 1170	0592 0600 0608 0616 0624 0632 0640	0585 0593 0601 0609 0617 0625 0633 0641	0586 0594 0602 0610 0618 0626 0634 0642	0587 0595 0603 0611 0619 0627 0635 0643	0588 0596 0604 0612 0620 0628 0636 0644	0589 0597 0605 0613 0621 0629 0637 0645	0590 0598 0606 0614 0622 0630 0638 0646	0591 0599 0607 0615 0623 0631 0639 0647		1500 1510 1520 1530 1540 1550 1560 1570 1600	0832 0840 0848 0856 0864 0872 0880 0888 0896	0833 0841 0849 0857 0865 0873 0881 0889 0897	0834 0842 0850 0858 0866 0874 0882 0890 0898	0835 0843 0851 0859 0867 0875 0883 0891 0899	0836 0844 0852 0860 0868 0876 0884 0892 0900	0829 0837 0845 0853 0861 0869 0877 0885 0893 0901	0838 0846 0854 0852 0870 0878 0886 0894	0839 0847 0855 0863 0871 0879 0887 0895 0903
1140 1150 1160 1170 1200 1210 1220	0592 0600 0608 0616 0624 0632 0640 0648 0656	0585 0593 0601 0609 0617 0625 0633 0641 0649 0657	0586 0594 0602 0610 0618 0626 0634 0642 0650 0658	0587 0595 0603 0611 0619 0627 0635 0643 0651 0659	0588 0596 0604 0612 0620 0628 0636 0644 0652 0660	0589 0597 0605 0613 0621 0629 0637 0645 0653 0661	0590 0598 0606 0614 0622 0630 0638 0646 0654 0662	0591 0599 0607 0615 0623 0631 0639 0647 0655 0663		1500 1510 1520 1530 1540 1550 1560 1570 1600 1610 1620	0832 0840 0848 0856 0864 0872 0880 0888 0896 0904 0912	0833 0841 0849 0857 0865 0873 0881 0889 0897 0905 0913	0834 0842 0850 0858 0866 0874 0882 0890 0898 0906 0914	0835 0843 0851 0859 0867 0875 0883 0891 0899 0907 0915	0836 0844 0852 0860 0868 0876 0884 0892 0900 0908 0916	0829 0837 0845 0853 0861 0869 0877 0885 0893 0901 0909 0917	0838 0846 0854 0852 0870 0878 0886 0894 0902 0910 0918	0839 0847 0855 0863 0871 0879 0887 0895 0903 0911 0919
1140 1150 1160 1170 1200 1210 1220 1220	0592 0600 0608 0616 0624 0632 0640 0648 0656 0664	0585 0593 0601 0609 0617 0625 0633 0641 0649 0657 0665	0586 0594 0602 0610 0618 0626 0634 0642 0650 0658 0666	0587 0595 0603 0611 0619 0627 0635 0643 0651 0659 0667	0588 0596 0604 0612 0620 0628 0636 0636 0644 0652 0660 0668	0589 0597 0605 0613 0621 0629 0637 0645 0653 0661 0669	0590 0598 0606 0614 0622 0630 0638 0646 0654 0662 0670	0591 0599 0607 0615 0623 0631 0639 0647 0655 0663 0671		1500 1510 1520 1530 1540 1550 1560 1570 1600 1610 1620 1630	0832 0840 0848 0856 0864 0872 0880 0888 0896 0904 0912 0920	0833 0841 0849 0857 0865 0873 0881 0889 0897 0905 0913 0921	0834 0842 0850 0858 0866 0874 0882 0890 0898 0906 0914 0922	0835 0843 0851 0859 0867 0875 0883 0891 0899 0907 0915 0923	0836 0844 0852 0860 0868 0876 0884 0892 0900 0908 0916 0924	0829 0837 0845 0853 0861 0869 0877 0885 0893 0901 0909 0917 0925	0838 0846 0854 0852 0870 0878 0886 0894 0902 0910 0918 0926	0839 0847 0855 0863 0871 0879 0887 0895 0903 0911 0919 0927
1140 1150 1160 1170 1200 1210 1220 1230 1230	0592 0600 0608 0616 0624 0632 0640 0648 0656	0585 0593 0601 0609 0617 0625 0633 0641 0649 0657 0665 0673	0586 0594 0602 0610 0618 0626 0634 0642 0650 0658 0666 0674	0587 0595 0603 0611 0619 0627 0635 0643 0651 0659 0667 0675	0588 0596 0604 0612 0620 0628 0636 0644 0652 0660 0668 0676	0589 0597 0605 0613 0621 0629 0637 0645 0653 0661 0669 0677	0590 0598 0606 0614 0622 0630 0638 0646 0654 0662 0670 0678	0591 0599 0607 0615 0623 0631 0639 0647 0655 0663		1500 1510 1520 1530 1540 1550 1560 1570 1600 1610 1620 1640 1640 1650	0832 0840 0848 0856 0864 0872 0880 0888 0896 0904 0912 0920 0928 0936	0833 0841 0849 0857 0865 0873 0881 0889 0897 0905 0913 0921 0929 0937	0834 0842 0850 0858 0866 0874 0882 0890 0898 0906 0914 0922 0930 0938	0835 0843 0851 0859 0867 0875 0883 0891 0899 0907 0915 0923 0931 0939	0836 0844 0852 0860 0868 0876 0884 0892 0900 0908 0916 0924 0932 0940	0829 0837 0845 0853 0861 0869 0877 0885 0893 0901 0909 0917 0925 0933 0941	0838 0846 0854 0852 0870 0878 0886 0894 0902 0910 0918 0926 0934 0942	0839 0847 0855 0863 0879 0887 0895 0993 0911 0919 0927 0925 0943
1140 1150 1160 1170 1200 1210 1220 1230 1240 1250 1260	0592 0600 0608 0616 0624 0632 0640 0648 0656 0664 0672	0585 0593 0601 0609 0617 0625 0633 0641 0649 0657 0665 0673 0681 0689	0586 0594 0602 0610 0618 0626 0634 0650 0658 0666 0674 0682 0690	0587 0595 0603 0611 0619 0627 0635 0643 0651 0659 0667 0675 0683 0691	0588 0596 0604 0612 0620 0628 0636 0644 0652 0660 0668 0676 0684 0692	0589 0597 0605 0613 0621 0629 0637 0645 0653 0661 0669 0677 0685 0693	0590 0598 0606 0614 0622 0630 0638 0646 0654 0662 0670 0678 0686 0694	0591 0599 0607 0615 0623 0631 0639 0647 0655 0663 0671 0679 0687 0695		1500 1510 1520 1530 1540 1550 1560 1570 1600 1610 1620 1630 1640 1650 1660	0832 0840 0848 0856 0864 0872 0880 0888 0896 0904 0912 0920 0928 0936 0936	0833 0841 0849 0857 0865 0873 0881 0889 0897 0905 0913 0921 0929 0937 0945	0834 0842 0850 0858 0866 0874 0882 0890 0898 0906 0914 0922 0930 0938 0946	0835 0843 0851 0859 0867 0875 0883 0891 0899 0907 0915 0923 0931 0939 0947	0836 0844 0852 0860 0868 0876 0884 0892 0900 0908 0916 0924 0932 0940 0948	0829 0837 0845 0853 0861 0869 0877 0885 0893 0901 0909 0917 0923 0941 0949	0838 0846 0854 0852 0870 0878 0886 0894 0902 0910 0918 0926 0934	0839 0847 0855 0863 0871 0879 0887 0895 0903 0911 0919 0927 0935 0943 0951
1140 1150 1160 1200 1210 1220 1230 1230 1240 1250 1250 1250 1270	0592 0600 0608 0616 0624 0632 0640 0648 0656 0664 0656 0664 0688 0696	0585 0593 0601 0609 0617 0625 0633 0641 0649 0657 0665 0673 0681 0689 0697	0586 0594 0602 0610 0618 0626 0634 0642 0650 0658 0658 0674 0682 0690 0698	0587 0595 0603 0611 0619 0627 0635 0643 0651 0659 0667 0675 0675 0683 0691 0699	0588 0596 0604 0612 0620 0628 0636 0644 0652 0660 0668 0676 0684 0692 0700	0589 0597 0605 0613 0621 0629 0637 0645 0653 0661 0665 0677 0685 0693 0701	0590 0598 0606 0614 0622 0630 0638 0646 0654 0654 0662 0678 0686 0694 0702	0591 0599 0607 0615 0623 0631 0639 0647 0655 0663 0671 0679 0687 0695 0703		1500 1510 1520 1530 1550 1550 1570 1600 1610 1620 1630 1640 1650 1660 1670	0832 0840 0848 0856 0864 0872 0880 0888 0896 0904 0912 0920 0928 0936 0944 0952	0833 0841 0849 0857 0865 0873 0881 0889 0897 0905 0913 0921 0929 0937 0945 0953	0834 0842 0850 0858 0866 0874 0892 0890 0898 0906 0914 0922 0930 0938 0946 0954	0835 0843 0851 0859 0867 0875 0875 0883 0891 0899 0907 0915 0923 0931 0947 0955	0836 0844 0852 0860 0868 0876 0884 0892 0900 0908 0916 0924 0940 0948 0956	0829 0837 0845 0853 0861 0869 0877 0885 0893 0901 0909 0917 0925 0933 0941 0949 0957	0838 0846 0852 0870 0878 0886 0894 0902 0910 0918 0926 0934 0942 0950	0839 0847 0855 0863 0871 0879 0895 0903 0911 0919 0927 0935 0943 0951 0959
1140 1150 1160 1200 1210 1220 1230 1240 1250 1260 1260 1270 1300	0592 0600 0608 0616 0624 0632 0640 0648 0656 0664 0672 0680 0688 0696 0704 0712	0585 0593 0601 0609 0617 0625 0633 0641 0649 0657 0665 0673 0681 0689 0697 0705 0713	0586 0594 0602 0610 0618 0626 0634 0642 0650 0658 0666 0674 0682 0690 0698 0706 0714	0587 0595 0603 0611 0619 0627 0635 0643 0651 0659 0667 0675 0683 0691 0699 0707 0715	0588 0596 0604 0612 0620 0628 0636 0644 0652 0660 0668 0668 0676 0684 0692 0700 0708 0716	0589 0597 0605 0613 0621 0629 0637 0645 0653 0661 0669 0677 0685 0693 0701 0709 0717	0590 0598 0606 0614 0622 0630 0638 0646 0654 0662 0670 0678 0686 0694 0702 0710 0718	0591 0599 0607 0615 0623 0631 0639 0647 0655 0663 0671 0679 0687 0695 0703 0711 0719		1500 1510 1520 1540 1550 1560 1570 1600 1620 1630 1640 1650 1660 1670 1700 1710	0832 0840 0848 0856 0864 0872 0880 0888 0896 0904 0912 0920 0928 0936 0944 0952 0960 0968	0833 0841 0849 0857 0865 0873 0881 0889 0897 0905 0913 0921 0929 0937 0945 0953 0961 0969	0834 0842 0850 0858 0866 0874 0882 0890 0898 0906 0914 0922 0930 0938 0946 0954 0954	0835 0843 0851 0859 0867 0875 0883 0891 0899 0907 0915 0923 0931 0939 0947 0955 0963 0971	0836 0844 0852 0860 0868 0876 0884 0892 0900 0908 0916 0924 0932 0940 0948 0956 0964 0972	0829 0837 0845 0853 0861 0869 0877 0885 0893 0901 0909 0917 0925 0933 0941 0949 0957 0965 0973	0838 0846 0852 0870 0878 0886 0894 0902 0910 0918 0926 0934 0942 0950 0958 0966 0974	0839 0847 0855 0863 0871 0879 0887 0895 0903 09911 0919 0927 0943 0951 0959 0967 0975
1140 1150 1160 1200 1210 1220 1230 1240 1250 1260 1270 1300 1310	0592 0600 0608 0616 0624 0632 0640 0648 0656 0664 0656 0680 0688 0696 0704 0712 0720	0585 0593 0601 0609 0617 0625 0633 0641 0649 0657 06657 06653 0681 0689 0697 0705 0713 0721	0586 0594 0602 0610 0618 0626 0634 0642 0650 0658 0658 0674 0682 0690 0698 0706 0714 0722	0587 0595 0603 0611 0619 0627 0635 0643 0651 0659 0667 0675 0683 0691 0699 0707 0715 0723	0588 0596 0604 0612 0620 0628 0636 0644 0652 0660 0668 0676 0684 0692 0700 0708 0716 0724	0589 0597 0605 0613 0621 0629 0637 0645 0653 0661 0669 0677 0685 0693 0701 0709 0717 0725	0590 0598 0606 0614 0622 0630 0638 0646 0654 0654 0654 0678 0678 0678 0694 0702 0710 0718 0726	0591 0599 0607 0615 0623 0631 0639 0647 0655 0663 0671 0679 0687 0695 0703 0711 0719 0727		1500 1510 1520 1530 1540 1550 1560 1570 1600 1610 1620 1640 1650 1660 1670 1700 1710 1720	0832 0840 0848 0856 0864 0872 0880 0888 0896 0904 0912 0920 0928 0936 0936 0936 0944 0952 0960 0968 0976	0833 0841 0849 0857 0865 0873 0881 0889 0897 0905 0913 0921 0929 0937 0945 0953 0961 0969 0977	0834 0842 0850 0858 0866 0874 0882 0890 0898 0906 0914 0922 0930 0938 0946 0954 0954	0835 0843 0851 0859 0867 0875 0883 0891 0899 0907 0915 0923 0931 0939 0947 0955 0963 0971	0836 0844 0852 0860 0868 0876 0884 0892 0900 0908 0916 0924 0940 0948 0956 0964 0972 0980	0829 0837 0845 0853 0861 0869 0877 0885 0893 0901 0909 0917 0925 0933 0931 0941 0949 0957 0965 0973 0981	0838 0846 0854 0852 0870 0878 0886 0894 0902 0910 0918 0926 0934 0942 0958 0966 0974 0982	0839 0847 0855 0863 0871 0895 0895 0895 0903 0911 0919 0927 0943 0951 0959 0967 0975 0983
1140 1150 1160 1170 1200 1210 1220 1230 1240 1250 1260 1270 1300 1310 1320 1330	0592 0600 0608 0616 0624 0632 0640 0648 0664 0672 0680 0664 0672 0680 0696 0704 0712 0720 0728 0736	0585 0593 0601 0609 0617 0625 0633 0641 0649 0657 0665 0673 0681 0689 0697 0705 0718 0721 0723	0586 0594 0602 0618 0626 0634 0642 0650 0658 0666 0674 0682 0690 0698 0706 0714 0722 0738	0587 0595 0603 0611 0619 0627 0635 0643 0659 0667 0675 0683 0691 0699 0707 0715 0723 0739	0588 0596 0604 0612 0620 0628 0636 0644 0652 0660 0668 0668 0676 0684 0692 0700 0708 0716 0724 0740	0589 0597 0605 0613 0629 0637 0645 0653 0661 0669 0677 0685 0693 0701 0709 0717 0725 0733 0741	0590 0598 0606 0614 0622 0630 0638 0646 0654 0662 0670 0678 0686 0694 0702 0710 0718 0726 0734 0742	0591 0599 0607 0615 0623 0631 0639 0647 0655 0663 0671 0679 0687 0695 0703 0711 0719 0727 0735 0743		1500 1510 1520 1530 1540 1550 1570 1600 1610 1630 1640 1650 1660 1670 1700 1710 1710 1730 1730	0832 0840 0856 0856 0856 0864 0872 0880 0904 0912 0920 0920 0920 0920 0944 0952 0960 0966 0976 0984	0833 0841 0849 0857 0865 0873 0881 0889 0901 0921 0929 0937 0945 0953 0961 0969 0977 0985 0993	0834 0842 0850 0850 0858 0866 0874 0890 0914 0922 0930 0938 0946 0954 0954 0954	0835 0843 0851 0859 0867 0875 0883 0891 0903 0915 0923 0931 0923 0947 0955 0963 0971 0979 0987	0836 0844 0852 0860 0868 0876 09892 0900 0908 0924 0924 0924 0926 0956	0829 0837 0845 0853 0861 0869 0877 0885 0893 0901 0909 0917 0925 0933 0941 0949 0957 0941 0949 0957	0838 0846 0854 0852 0870 0878 0886 0894 0902 0910 0918 0926 0934 0942 0950 0958 0966 0974 0982 0998	0839 0847 0855 0863 0871 0895 0903 0911 0919 0927 0935 0943 0943 0951 0959 0967 0975 0983 0991
1140 1150 1160 1200 1210 1220 1230 1240 1250 1260 1260 1270 1300 1310 1320 1320	0592 0600 0608 0616 0624 0632 0640 0648 0656 0664 0672 0680 0688 0696 0704 0712 0720	0585 0593 0601 0609 0617 0625 0633 0641 0649 0657 0665 0657 0665 0673 0681 0689 0697 0705 0718 0721 0729	0586 0594 0602 0610 0618 0626 0634 0642 0650 0658 0666 0674 0682 0690 0698 0706 0714 0722 0730 0738 0746	0587 0595 0603 0611 0619 0627 0635 0643 0659 0659 0659 0659 0659 0659 0659 0659	0588 0596 0604 0612 0620 0628 0636 0644 0652 0660 0668 0660 0668 0700 0708 0716 0724 0740 0740	0589 0597 06055 0613 0621 0629 0637 0645 0653 0661 0669 0677 0685 0693 0701 0709 0717 0725 0733 0741 0749	0590 0598 0604 0614 0622 0630 0638 0646 0654 0662 0670 0678 0686 0694 0702 0710 0718 0726 0734 0750	0591 0599 0607 0615 0623 0631 0639 0647 0655 0663 0671 0695 0703 0711 0719 0727 0735 0743 0751		1500 1510 1520 1530 1540 1550 1560 1610 1620 1640 1650 1660 1660 1700 1710 1720 1730	0832 0840 0856 0856 0856 0856 0864 0856 0904 0912 0920 0928 0936 0928 0936 0952 0960 0968 0974 1000	0833 0841 0857 0857 0865 0873 0881 0889 0905 0913 0929 0937 0945 0953 0953 0961 0969 0977 0985	0834 0842 0850 0850 0858 0866 0874 0882 0996 0914 0922 0930 0938 0946 0954 0954 0954	0835 0843 0851 0859 0867 0875 0883 0891 0915 0923 0931 0939 0947 0955 0963 0971 0979 0987	0836 0844 0852 0860 0868 0876 0982 0900 0908 0916 0924 0940 0948 0956 0948 0956	0829 0837 0845 0853 0861 0869 0877 0885 0893 0901 0909 0917 0925 0933 0941 0949 0957 0957 0965 0973 0981	0838 0846 0854 0852 0870 0878 0886 0894 0902 0910 0918 0926 0934 0942 0958 0966 0974 0958	0839 0847 0855 0863 0871 0899 0887 0895 0903 0911 0919 0927 0935 0943 0951 0959 0959 0959 0957 0975 0983 0991 09991 09991

OCTAL-DECIMAL INTEGER CONVERSION TABLE (continued)

	0	1	2	3	4	5	6	7	. [0	1	2	3	4	5	6	7		
2010 2020 2030 2040 2050 2060	1024 1032 1040 1048 1056 1064 1072 1080	1033 1041 1049 1057 1065 1073	1034 1042 1050 1058 1066 1074	1035 1043 1051 1059 1067 1075	1036 1044 1052 1060 1068 1076	1037 1045 1053 1061 1069 1077	1038 1046 1054 1062 1070 1078	1039 1047 1055 1063 1071 1079	2420 2430 2440 2450 2460	1288 1296 1304 1312 1320 1328	1289 1297 1305 1313 1321 1329	1290 1298 1306 1314 1322 1330	1291 1299 1307 1315 1323 1331	1284 1292 1300 1308 1316 1324 1332 1340	1293 1301 1309 1317 1325 1333	1294 1302 1310 1318 1326 1334	1295 1303 1311 1319 1327 1335	Octai	1024 to 1535 (Decimal)
2110 2120 2130 2140 2150 2160	1088 1096 1104 1112 1120 1128 1136 1144	1097 1105 1113 1121 1129 1137	1098 1106 1114 1122 1130 1138	1099 1107 1115 1123 1131 1139	1100 1108 1116 1124 1132 1140	1101 1109 1117 1125 1133 1141	1102 1110 1118 1126 1134 1142	1103 1111 1119 1127 1135 1143	2510 2520 2530 2540 2550 2560	1352 1360 1368 1376 1384 1392	1353 1361 1369 1377 1385 1393	1354 1362 1370 1378 1386 1394	1355 1363 1371 1379 1387 1395	1 348 1 356 1 364 1 372 1 380 1 388 1 396 1 404	1357 1365 1373 1381 1389 1397	1358 1366 1374 1382 1390 1398	1359 1367 1375 1383 1391 1399	20000 30000 40000 50000 60000	 4096 8192 12288 16384 20480 24576 28672
2210 2220 2230 2240 2250 2260	1152 1160 1168 1176 1184 1192 1200 1208	1161 1169 1177 1185 1193 1201	1162 1170 1178 1186 1194 1202	1163 1171 1179 1187 1195 1203	1164 1172 1180 1188 1196 1204	1165 1173 1181 1189 1197 1205	1166 1174 1182 1190 1198 1206	1167 1175 1183 1191 1199 1207	2620 2630 2640 2650 2660	1416 1424 1432 1440 1448 1456	1417 1425 1433 1441 1449 1457	1418 1426 1434 1442 1450 1458	1419 1427 1435 1443 1451 1459	1412 1420 1428 1436 1444 1452 1460 1468	1421 1429 1437 1445 1453 1461	1422 1430 1438 1446 1454 1462	1423 1431 1439 1447 1455 146 3		
2310 2320 2330 2340 2350 2360	1216 1224 1232 1240 1248 1256 1264 1272	1225 1233 1241 1249 1257 1265	1226 1234 1242 1250 1258 1266	1227 1235 1243 1251 1259 1267	1228 1236 1244 1252 1260 1268	1229 1237 1245 1253 1261 1269	1230 1238 1246 1254 1262 1270	1231 1239 1247 1255 1263 1271	2710 2720 2730 2740 2750 2760	1480 1488 1496 1504 1512 1520	1481 1489 1497 1505 1513 1521	1482 1490 1498 1506 1514 1522	1483 1491 1499 1507 1515 1523	1476 1484 1492 1500 1508 1516 1524 1532	1485 1493 1501 1509 1517 1525	1486 1494 1502 1510 1518 1526	1487 1495 1503 1511 1519 1527		
	0	1	2	3	4	5	6	7		0	1	2	3	4	5	6	7		
3010 3020 3030 3040 3050 3060	1536 1544 1552 1560 1568 1576 1584 1592	1545 1553 1561 1569 1577 1585	1546 1554 1562 1570 1578 1586	1547 1555 1563 1571 1579 1587	1548 1556 1564 1572 1580 1588	1549 1557 1565 1573 1581 1589	1550 1558 1566 1574 1582 1590	1551 1559 1567 1575 1583 1591	3410 3420 3430 3440 3450 3460	1800 1808 1816 1824 1832 1840	1801 1809 1817 1825 1833 1841	1802 1810 1818 1826 1834 1842	1803 1811 1819 1827 1835 1843	1796 1804 1812 1820 1828 1836 1844 1852	1805 1813 1821 1829 1837 1845	1806 1814 1822 1830 1838 1846	1807 1815 1823 1831 1839 1847	3000 to 3777 (Octal)	1536 to 2047 (Decimal)
3110 3120 3130 3140 3150 3160	1600 1608 1616 1624 1632 1640 1648 1656	1609 1617 1625 1633 1641 1649	1610 1618 1626 1634 1642 1650	1611 1619 1627 1635 1643 1651	1612 1620 1628 1636 1644 1652	1613 1621 1629 1637 1645 1653	1614 1622 1630 1638 1646 1654	1615 1623 1631 1639 1647 1655	3510 3520 3530 3540 3550 3560	1864 1872 1880 1888 1896 1904	1865 1873 1881 1889 1897 1905	1866 1874 1882 1890 1898 1906	1867 1875 1883 1891 1899 1907	1860 1868 1876 1884 1892 1900 1908 1916	1869 1877 1885 1893 1901 1909	1870 1878 1886 1894 1902 1910	1871 1879 1887 1895 1903 1911		
3210 3220 3230 3240 3250 3260	1664 1672 1680 1688 1696 1704 1712 1720	1673 1681 1689 1697 1705 1713	1674 1682 1690 1698 1706 1714	1675 1683 1691 1699 1707 1715	1676 1684 1692 1700 1708 1716	1677 1685 1693 1701 1709 1717	1678 1686 1694 1702 1710 1718	1679 1687 1695 1703 1711 1719	3610 3620 3630 3640 3650 3660	1928 1936 1944 1952 1960 1968	1929 1937 1945 1953 1961 1969	1930 1938 1946 1954 1962 1970	1931 1939 1947 1955 1963 1971	1924 1932 1940 1948 1956 1964 1972 1980	1933 1941 1949 1957 1965 1973	1934 1942 1950 1958 1966 1974	1935 1943 1951 1959 1967 1975		
3310 3320 3330 3340 3350 3360	1728 1736 1744 1752 1760 1768 1776 1784	1737 1745 1753 1761 1769 1777	1738 1746 1754 1762 1770 1778	1739 1747 1755 1763 1771 1779	1740 1748 1756 1764 1772 1780	1741 1749 1757 1765 1773 1781	1742 1750 1758 1766 1774 1782	1743 1751 1759 1767 1775 1783	3710 3720 3730 3740 3750 3760	1992 2000 2008 2016 2024 2032	1993 2001 2009 2017 2025 2033	1994 2002 2010 2018 2026 2034	1995 2003 2011 2019 2027 2035	1988 1996 2004 2012 2020 2028 2036 2044	1997 2005 2013 2021 2029 2037	1998 2006 2014 2022 2030 2038	1999 2007 2015 2023 2031 2039		

OCTAL-DECIMAL INTEGER CONVERSION TABLE (continued)

Ŭ																			
		0	1	2	3	4	5	6	7			0	1	2	3	4	5	δ	7
4000 2048 to to 4777 2559		1	2057 2065	2058 2066	2059 2067	2060 2068	2061 2069		2063 2071		4420	2312 2320	2313 2321	2314 2322	2315 2323	2308 2316 2324 2332	2317 2325	2318 2326	2319 2327
(Octal) (Decimal)		2072									4440	2336	2337	2338	2339	2340	2341	2342	2343
Octal Decimal		2088														2348 2356			
10000 - 4096 20000 - 8192 30000 - 12288	4070	2096	2105	2106	2107	2108	2109	2110	2111			2360	2361	2362	2363	2364	2365	2366	2367
40000 - 16384		2112														2372 2380			
50000 · 20480 60000 · 24576	4120	2128	2129	2130	2131	2132	2133	2134	2135							2388			
70000 · 28672		2136														2396 2404			
	4150							2158 2166								2412 2420			
	4160 4170	2160														2420			
		2184	2185	2186	2187	2188	2189		2191							2436 2444			
		2192						2198 2206								2452 2460			
		2208	2209	2210	2211	2212	2213	2214	2215		4640	2464	2465	2466	2467	2468	2469	2470	2471
		2216														2476 2484			
		2232														2492			
		2240														2500			
		2248														2508 2516			
		2264 2272									4730	2520	2521	2522	2523	2524	25 2 5	2526	2527
	4340							2286								2532 2540			
	4360	2288 2296						2294 2302						2546 2554	2547 2555	2548 2556	2549 2557	2550 2558	2551 2559
	L	0	1	2	3	4	5	6	7	j		0	1	2	3	4	5	6	7
	5000	2560									5400					2820	2821	2822	2823
5000 2560 to to	5010	2568	2569	2570	2571	2572	2573	2574	2575		5410	2824	2825	2826	2827	2828	2829	2830	2831
5777 3071	5020	2576 2584						2582 2590								2836 2844			
(Octal) (Decimal)	5040	2592	2593	2594	2595	2596	2597	2598	2599		5440	2848	2849	2850	2851	2852	285 3	2854	2855
		2600									5450					2860 2868			
		2616														2876			
		2624 2632														2884 2892			
	5120	2640	2641	2642	2643	2644	2645	2646	2647		5520	2896	2897	2898	2899	2900	2901	2902	2903
		2648														2908 2916			
	5150	2664	2665	2666	2667	2668	2669	2670	2671		5550	2920	2921	2922	2923	2924	2925	2926	2927
		2672 2680														2932 2940			
		2688									5600	2944	2945 2953	2946 2954	2947 2955	2948 2956	2949 2957	2950 2958	2951 2959
	5220	2704	2705	2706	2707	2708	2709	2710	2711		5620	2960	2961	2962	2963	2964	2965	2966	2967
		2712									15630	2968	2969 2977	2970 2978	2971 2979	2972 2980	2973 2981	2974	2915
	5250	2728	2729	2730	2731	2732	2733	2734	2735		5650	2984	2985	2986	2987	2988	2989	2990	2991
	5260 5270	2736 2744	2737 2745	2738 2746	2739 2747	2740 2748	2741 2749	2742 2750	2743 2751		5660	3000	2993 3001	2994 3002	2995 3003	2996 3004	2997 3005	2998 3006	3007
	5300	2752	2753	2754	2755	2756 2764	2757 2765	2758 2766	2759 2767		5710	3016	3017	3018	3019	3012 3020	3021	3022	3023
	5320	2768	2769	2770	2771	2772	2773	2774	2775		5720	3024	3025	3026	3027	3028	3029	3030	3031
	5330	2776 2784	2777	2778	2779 2787	2780 2788	2781 2789	2782 2790	2783 2791		5730	3032	3033 3041	3034 3042	3035	3036 3044	3037	3038	3047
	5350	2792	2793	2794	2795	2796	2797	2798	2799		5750	3048	3049	3050	3051	3052	305 3	3054	3055
		2800 2808									5770	3056	3057	3058	3059 3067	3060 3068	3069	3070	3071
										-	·								

OCTAL-DECIMAL INTEGER CONVERSION TABLE (continued)

				-		-	-	_)			~				-		7	1		
	0	1	2	3	4	5	6	7		0	1	2	3	4	5	6	7				
6000		3073						3079	640	0 3328	3329	3330	3331	3332	3333	3334	3335			6000	3072
6010								3087 3095		0 3336 0 3344									1	to	to
6030		3097						3103		0 3352										6777 (Octal)	3583 (Decimal)
	3104	3105	3106	3107	3108	3109	3110	3111	644	0 3360	3361	3362	3363	3364	3365	3366	3367	l		(Octar)	(Decimal)
6050								3119		0 3368									•		
6060 6070								3127 3135		0 3376 0 3384										Octal	Decimal
																					- 4096
							3142		650								3399				· 8192 · 12288
							3150	3151		0 3400 0 3408										40000	- 16384
							3166			0 3416											· 20480
6140	3168	3169	3170	3171	3172	3173	3174	3175	654	0 3424	3425	3426	3427	3428	3429	3430	3431				- 24576 - 28672
							3182			0 3432								1.1		/0000	20072
							3190 3198			0 3440 0 3448											
													•.•.	0.00	0.00	0101	0100				
							3206		660		3457										
							3214 3222) 3464) 3472									2		
				3227			3230		663		3481										
6240	3232	3233	3234	3235	3236	3237	3238	3239	664	3488	3489	3490	3491	3492	3493	3494	3495				
							3246			3496											
6260 6270							3254 3262		666	3504	3505										
0210	5250	3231	3230	3233	3200	3201	3202	3203	001	3512	3313	2214	2212	3310	3311	3010	3519				
	3264				3268			3271		3520											
	3272						3278			3528											
							3286 3294			3536											
							3302			3552											
6350	3304	3305	3306	3307	3308	3309	3310	3311	6750	3560	3561	3562	3563	3564	3565	3566	3567				
							3318			3568						3574 3582					
0370	3320	5521	3322	3323	3324	3325	3326	3321	0110	3576	3311	3376	3319	3360	3381	3382	3583				
	0	1	2	3	4	5	6	7		0	1	2	3	4	5	6	7				
7000									740	+										7000	3584
	3584	3585	3586	3587	3588	3589	3590	3591	740) 3840) 3848	3841 3849	3842 3850	3843 3851	3844 3852	3845 3853	3846 3854	3847 3855			to	3584 to
7010	3584 3592 3600	3585 3593 3601	3586 3594 3602	3587 3595 3603	3588 3596 3604	3589 3597 3605	3590 3598 3606	3591 3599 3607	741 742) 3840) 3848) 3856	3841 3849 3857	3842 3850 3858	3843 3851 3859	3844 3852 3860	3845 3853 3861	3846 3854 3862	3847 3855 3863	ţ		to 7777	to 4095
7010 7020 7030	3584 3592 3600 3608	3585 3593 3601 3609	3586 3594 3602 3610	3587 3595 3603 3611	3588 3596 3604 3612	3589 3597 3605 3613	3590 3598 3606 3614	3591 3599 3607 3615	741 742 743) 3840) 3848) 3856) 3864	3841 3849 3857 3865	3842 3850 3858 3866	3843 3851 3859 3867	3844 3852 3860 3868	3845 3853 3861 3869	3846 3854 3862 3870	3847 3855 3863 3871	1		to 7777	to
7010 7020 7030 7040	3584 3592 3600 3608 3616	3585 3593 3601 3609 3617	3586 3594 3602 3610 3618	3587 3595 3603 3611 3619	3588 3596 3604 3612 3620	3589 3597 3605 3613 3621	3590 3598 3606 3614 3622	3591 3599 3607 3615 3623	741 742 743 744) 3840) 3848) 3856) 3864) 3872	3841 3849 3857 3865 3873	3842 3850 3858 3866 3874	3843 3851 3859 3867 3875	3844 3852 3860 3868 3876	3845 3853 3861 3869 3877	3846 3854 3862 3870 3878	3847 3855 3863 3871 3879	1		to 7777	to 4095
7010 7020 7030 7040 7050	3584 3592 3600 3608 3616 3624	3585 3593 3601 3609 3617 3625	3586 3594 3602 3610 3618 3626	3587 3595 3603 3611 3619 3627	3588 3596 3604 3612 3620 3628	3589 3597 3605 3613 3621 3629	3590 3598 3606 3614 3622 3630	3591 3599 3607 3615 3623 3631	741 742 743) 3840) 3848) 3856) 3864) 3872) 3880	3841 3849 3857 3865	3842 3850 3858 3866 3874 3882	3843 3851 3859 3867 3875 3883	3844 3852 3860 3868 3876 3884	3845 3853 3861 3869 3877 3885	3846 3854 3862 3870 3878	3847 3855 3863 3871 3879 3887	1		to 7777	to 4095
7010 7020 7030 7040	3584 3592 3600 3608 3616 3624 3632	3585 3593 3601 3609 3617 3625 3633	3586 3594 3602 3610 3618 3626 3634	3587 3595 3603 3611 3619 3627 3635	3588 3596 3604 3612 3620 3628 3636	3589 3597 3605 3613 3621 3629 3637	3590 3598 3606 3614 3622	3591 3599 3607 3615 3623 3631 3639	741 742 743 743 744) 3840) 3848) 3856) 3856) 3864) 3872) 3880) 3888	3841 3849 3857 3865 3873 3881	3842 3850 3858 3866 3874 3882 3890	3843 3851 3859 3867 3875 3883 3891	3844 3852 3860 3868 3876 3884 3892	3845 3853 3861 3869 3877 3885 3893	3846 3854 3862 3870 3878 3886 3886 3894	3847 3855 3863 3871 3879 3887 3895	t		to 7777	to 4095
7010 7020 7030 7040 7050 7060 7070	3584 3592 3600 3608 3616 3624 3632 3640	3585 3593 3601 3609 3617 3625 3633 3641	3586 3594 3602 3610 3618 3626 3634 3642	3587 3595 3603 3611 3619 3627 3635 3643	3588 3596 3604 3612 3620 3628 3636 3636 3644	3589 3597 3605 3613 3621 3629 3637 3645	3590 3598 3606 3614 3622 3630 3638 3646	3591 3599 3607 3615 3623 3631 3639 3647	741) 742) 743) 744) 745) 746) 746) 747)) 3840) 3848) 3856) 3864) 3864) 3872) 3880) 3888) 3896	3841 3849 3857 3865 3873 3881 3889 3897	3842 3850 3858 3866 3874 3882 3890 3898	3843 3851 3859 3867 3875 3883 3891 3899	3844 3852 3860 3868 3876 3884 3892 3900	3845 3853 3861 3869 3877 3885 3893 3901	3846 3854 3862 3870 3878 3886 3894 3902	3847 3855 3863 3871 3879 3887 3895 3903	1		to 7777	to 4095
7010 7020 7030 7040 7050 7060 7070	3584 3592 3600 3608 3616 3624 3632 3640 3648	3585 3593 3601 3609 3617 3625 3633 3641 3649	3586 3594 3602 3610 3618 3626 3634 3642 3650	3587 3595 3603 3611 3619 3627 3635 3643 3651	3588 3596 3604 3612 3620 3628 3636 3644 3652	3589 3597 3605 3613 3621 3629 3637 3645 3653	3590 3598 3606 3614 3622 3630 3638 3646	3591 3599 3607 3615 3623 3631 3639 3647 3655	7410 7420 7430 7440 7450 7460 7470 7500) 3840) 3848) 3856) 3864) 3864) 3872) 3880) 3888) 3896	3841 3849 3857 3865 3873 3881 3889 3897 3905	3842 3850 3858 3866 3874 3882 3890 3898 3906	3843 3851 3859 3867 3875 3883 3891 3899 3907	3844 3852 3860 3868 3876 3884 3892 3900 3908	3845 3853 3861 3869 3877 3885 3893 3901 3909	3846 3854 3862 3870 3878 3886 3894 3902 3910	3847 3855 3863 3871 3879 3887 3895 3903 3911	1	· · · · · · · · · · · · · · · · · · ·	to 7777	to 4095
7010 7020 7030 7040 7050 7060 7070 7100 7110 7120	3584 3592 3600 3608 3616 3624 3632 3640 3648 3656 3664	3585 3593 3601 3609 3617 3625 3633 3641 3649 3657 3665	3586 3594 3602 3610 3618 3626 3634 3642 3650 3658 3666	3587 3595 3603 3611 3619 3627 3635 3643 3651 3659 3667	3588 3596 3604 3612 3620 3628 3636 3644 3652 3660 3668	3589 3597 3605 3613 3621 3629 3637 3645 3653 3661 3669	3590 3598 3606 3614 3622 3630 3638 3646 3654 3654 3662 3670	3591 3599 3607 3615 3623 3631 3639 3647 3655 3663 3671	7411 742 743 744 745 746 746 747 750 751 750) 3840) 3848) 3856) 3864) 3872) 3880) 3888) 3896) 3904) 3912) 3920	3841 3849 3857 3865 3873 3881 3889 3897 3905 3913 3921	3842 3850 3858 3866 3874 3882 3890 3898 3906 3914 3922	3843 3851 3859 3867 3875 3883 3891 3899 3907 3915 3923	3844 3852 3860 3868 3876 3884 3892 3900 3908 3916 3924	3845 3853 3861 3869 3877 3885 3893 3901 3909 3917 3925	3846 3854 3862 3870 3878 3886 3894 3902 3910 3918 3926	3847 3855 3863 3871 3879 3887 3895 3903 3911 3919 3927	,	· · · · · · · · · · · · · · · · · · ·	to 7777	to 4095
7010 7020 7030 7040 7050 7060 7070 7100 7110 7120 7130	3584 3592 3600 3608 3616 3624 3632 3640 3648 3656 3664 3672	3585 3593 3601 3609 3617 3625 3633 3641 3649 3657 3665 3673	3586 3594 3602 3610 3618 3626 3634 3642 3650 3658 3666 3674	3587 3595 3603 3611 3619 3627 3635 3643 3651 3659 3667 3675	3588 3596 3604 3612 3620 3628 3636 3644 3652 3660 3668 3676	3589 3597 3605 3613 3621 3629 3637 3645 3653 3661 3669 3677	3590 3598 3606 3614 3622 3630 3638 3646 3654 3654 3662 3670 3678	3591 3599 3607 3615 3623 3631 3639 3647 3655 3663 3671 3679	7410 7420 7430 7440 7450 7460 7470 7500 7510 7520 7520 7530) 3840) 3848) 3856) 3864) 3864) 3864) 3862) 3888) 3888) 3896) 3904) 3912) 3920) 3928	3841 3849 3857 3865 3873 3881 3889 3897 3905 3913 3921 3929	3842 3850 3858 3866 3874 3882 3890 3898 3906 3914 3922 3930	3843 3851 3859 3867 3875 3883 3891 3899 3907 3915 3923 3931	3844 3852 3860 3868 3876 3884 3892 3900 3908 3916 3924 3932	3845 3853 3861 3869 3877 3885 3893 3901 3909 3917 3925 3933	3846 3854 3862 3870 3878 3886 3894 3902 3910 3918 3926 3934	3847, 3855 3863 3871 3879 3887 3895 3903 3903 3911 3919 3927 3935	,	· · · · · · · · · · · · · · · · · · ·	to 7777	to 4095
7010 7020 7030 7040 7050 7060 7070 7100 7110 7120 7130 7140	3584 3592 3600 3608 3616 3624 3632 3640 3648 3656 3664 3672 3680	3585 3593 3601 3609 3617 3625 3633 3641 3649 3657 3665 3673 3681	3586 3594 3602 3610 3618 3626 3634 3642 3650 3658 3666 3674 3682	3587 3595 3603 3611 3619 3627 3635 3643 3651 3659 3667 3675 3683	3588 3596 3604 3612 3620 3628 3636 3644 3652 3660 3668 3676 3684	3589 3597 3605 3613 3621 3629 3637 3645 3653 3661 3669 3677 3685	3590 3598 3606 3614 3622 3630 3638 3646 3654 3662 3670 3678 3686	3591 3599 3607 3615 3623 3631 3639 3647 3655 3663 3671 3679 3687	7410 7420 7430 7440 7450 7460 7470 7500 7510 7520 7520 7520 7520 7530) 3840) 3848) 3856) 3864) 3864) 3864) 3862) 3888) 3888) 3896) 3904) 3912) 3920) 3928) 3936	3841 3849 3857 3865 3873 3881 3889 3897 3905 3913 3921 3929 3937	3842 3850 3858 3866 3874 3882 3890 3898 3906 3914 3922 3930 3938	3843 3851 3859 3867 3875 3883 3891 3899 3907 3915 3923 3931 3939	3844 3852 3860 3868 3876 3884 3892 3900 3908 3916 3924 3932 3940	3845 3853 3861 3869 3877 3885 3893 3901 3909 3917 3925 3933 3941	3846 3854 3862 3870 3878 3886 3894 3902 3910 3918 3926 3934 3942	3847, 3855 3863 3871 3879 3887 3895 3903 3911 3919 3927 3935 3943			to 7777	to 4095
7010 7020 7030 7040 7050 7060 7070 7100 7110 7120 7130 7140 7150	3584 3592 3600 3608 3616 3624 3632 3640 3648 3656 3664 3672 3680	3585 3593 3601 3609 3617 3625 3633 3641 3649 3657 3665 3673 3681 3689	3586 3594 3602 3610 3618 3626 3634 3642 3650 3658 3666 3674 3682 3690	3587 3595 3603 3611 3619 3627 3635 3643 3651 3659 3667 3675 3683 3691	3588 3596 3604 3612 3620 3628 3636 3644 3652 3660 3668 3668 3676 3684 3692	3589 3597 3605 3613 3621 3629 3637 3645 3653 3661 3669 3677 3685 3693	3590 3598 3606 3614 3622 3630 3638 3646 3654 3662 3670 3678 3686 3694	3591 3599 3607 3615 3623 3631 3639 3647 3655 3663 3671 3679 3687 3695	7410 7420 7430 7440 7450 7460 7470 7500 7510 7520 7520 7520 7520 7530) 3840 3848 3856 3864 3872 3880 3888 3896 3904 3912 3920 3928 3936 3944	3841 3849 3857 3865 3873 3881 3889 3897 3905 3913 3921 3929 3937 3945	3842 3850 3858 3866 3874 3882 3890 3898 3906 3914 3922 3930 3938	3843 3851 3859 3867 3875 3883 3891 3899 3907 3915 3923 3931 3939 3947	3844 3852 3860 3868 3876 3884 3892 3900 3908 3916 3924 3932 3940 3948	3845 3853 3861 3869 3877 3885 3893 3901 3909 3917 3925 3933 3941 3949	3846 3854 3862 3870 3878 3886 3894 3902 3910 3918 3926 3934 3942	3847 3855 3863 3871 3879 3887 3895 3903 3911 3919 3927 3935 3943 3951		1	to 7777	to 4095
7010 7020 7030 7040 7050 7060 7070 7100 7110 7120 7130 7130 7140 7150	3584 3592 3600 3608 3616 3624 3632 3640 3648 3656 3664 3672 3680 3688 3696	3585 3593 3601 3609 3617 3625 3633 3641 3649 3657 3665 3673 3681 3689 3697	3586 3594 3602 3610 3618 3626 3634 3642 3650 3658 3666 3674 3682 3690 3698	3587 3595 3603 3611 3619 3627 3635 3643 3651 3659 3667 3675 3683 3691	3588 3596 3604 3612 3620 3628 3636 3644 3652 3660 3668 3676 3684 3692 3700	3589 3597 3605 3613 3621 3629 3637 3645 3653 3645 3661 3669 3677 3685 3693 3701	3590 3598 3606 3614 3622 3630 3638 3646 3654 3654 3654 3670 3678 3686 3694 3702	3591 3599 3607 3615 3623 3631 3639 3647 3655 3663 3671 3679 3687 3695	7411 7427 7437 7447 7457 7467 7477 7500 7511 7522 7533 7540 7556) 3840) 3848) 3856) 3864) 3872) 3880) 3888) 3896) 3904) 3912) 3920) 3928) 3936) 3944) 3952	3841 3849 3857 3865 3873 3881 3889 3897 3905 3913 3921 3929 3937 3945 3953	3842 3850 3858 3866 3874 3882 3890 3898 3906 3914 3922 3930 3938 3946	3843 3851 3859 3867 3875 3883 3891 3899 3907 3915 3923 3931 3939 3947 3955	3844 3852 3860 3868 3876 3884 3892 3900 3908 3916 3924 3932 3940 3948 3956	3845 3853 3861 3869 3877 3885 3893 3901 3909 3917 3925 3933 3941 3949 3957	3846 3854 3862 3870 3878 3886 3894 3902 3910 3918 3926 3934 3942 3950 3958	3847 3855 3863 3871 3879 3887 3895 3903 3911 3919 3927 3935 3943 3951	,	· · · · · · · · · · · · · · · · · · ·	to 7777	to 4095
7010 7020 7030 7040 7050 7060 7070 7100 7110 7120 7130 7140 7150 7160 7170	3584 3592 3600 3608 3616 3624 3632 3640 3648 3656 3664 3672 3680 3688 3696 3704	3585 3593 3601 3609 3617 3625 3633 3641 3649 3657 3665 3673 3681 3681 3697 3705	3586 3594 3602 3610 3618 3626 3634 3642 3650 3658 3666 3674 3682 3698 3706	3587 3595 3603 3611 3619 3627 3635 3643 3651 3659 3667 3675 3683 3691 3699 3707	3588 3596 3604 3612 3620 3628 3636 3644 3652 3660 3668 3668 3668 3676 3684 3692 3700 3708	3589 3597 3605 3613 3621 3621 3637 3645 3653 3661 3669 3677 3685 3695 3695 3701 3709	3590 3598 3606 3614 3622 3638 3646 3654 3654 3654 3678 3678 3686 3694 3702 3710	3591 3599 3607 3615 3623 3631 3639 3647 3655 3663 3671 3679 3687 3695 3703 3711	7411 742 743 744 745 746 750 750 751 752 753 754 755 755) 3840) 3848) 3856) 3864) 3872) 3880) 3886) 3896) 3904) 3912) 3920) 3928) 3928) 3936) 3952) 3960	3841 3849 3857 3865 3873 3881 3889 3897 3905 3913 3921 3929 3937 3945 3953 3953 3961	3842 3850 3858 3866 3874 3890 3898 3906 3914 3922 3930 3938 3946 3954 3954	3843 3851 3859 3867 3883 3891 3899 3907 3915 3923 3931 3939 3947 3955 3963	3844 3852 3860 3868 3876 3884 3892 3900 3908 3916 3924 3932 3940 3948 3956 3964	3845 3853 3861 3869 3877 3885 3893 3901 3909 3917 3925 3933 3941 3949 3957 3965	3846 3854 3862 3870 3878 3886 3894 3902 3910 3918 3926 3934 3926 3934 3958 3966	3847 3855 3863 3871 3879 3887 3895 3903 3911 3919 3927 3935 3943 3951 3951 3951 3957		· · · · · · · · · · · · · · · · · · ·	to 7777	to 4095
7010 7020 7030 7040 7050 7060 7070 7100 7110 7120 7130 7130 7150 7160 7170 71200	3584 3592 3600 3608 3616 3624 3632 3640 3648 3656 3664 3664 3664 3668 3688 3696 3704 3712	3585 3593 3601 3609 3617 3625 3633 3641 3649 3657 3665 3673 3681 3689 3697 3705 3713	3586 3594 3602 3610 3618 3626 3634 3642 3650 3658 3666 3674 3682 3690 3698 3706 3714	3587 3595 3603 3611 3619 3627 3635 3643 3651 3659 3667 3675 3683 3691 3699 3707 3715	3588 3596 3604 3612 3620 3628 3636 3644 3652 3660 3668 3668 3668 3676 3684 3692 3700 3708	3589 3597 3605 3613 3629 3637 3645 3653 3665 3669 3677 3685 3693 3701 3709 3717	3590 3598 3606 3614 3622 3630 3638 3646 3654 3654 3670 3678 3686 3694 3710 3718	3591 3599 3607 3615 3623 3631 3639 3647 3655 3663 3671 3679 3687 3695 3703 3711 3719	7411 742 743 7445 746 751 750 751 752 753 754 755 756 756 756	3840 3848 3856 3856 3856 3864 3852 3880 3880 3896 3904 3920 3928 39360 3944 3952 3960 3960	3841 3849 3857 3865 3873 3881 3889 3897 3905 3913 3921 3929 3937 3945 3953 3961 3969	3842 3850 3858 3866 3874 3890 3898 3906 3914 3922 3930 3938 3946 3954 3962 3950	3843 3851 3859 3867 3875 3883 3891 3899 3907 3915 3923 3931 3939 3947 3955 3963 3971	3844 3852 3860 3868 3876 3892 3900 3908 3916 3924 3932 3940 3948 3956 3964 3972	3845 3853 3861 3869 3877 3885 3893 3901 3909 3917 3925 3933 3941 3949 3957 3965 3973	3846 3854 3862 3870 3878 3886 3894 3902 3910 3918 3926 3934 3942 3950 3958 3966 3974	3847 3855 3863 3871 3879 3887 3895 3903 3911 3919 3927 3935 3943 3951 3959 3967 3975			to 7777	to 4095
7010 7020 7030 7040 7050 7060 7070 7100 7110 7120 7130 7140 7150 7160 7170 7220	3584 3592 3600 3608 3616 3624 3632 3640 3648 3656 3664 3672 3688 3696 3704 3712 3728	3585 3593 3601 3617 3625 3633 3641 3649 3657 3665 3673 3689 3697 3705 3713 3721 3721	3586 3594 3602 3610 3618 3626 3634 3642 3650 3658 3666 3674 3690 3698 3706 3714 3722 3730	3587 3595 3603 3619 3627 3635 3643 3651 3659 3667 3675 3681 3699 3707 3715 3723 3731	3588 3596 3604 3612 3620 3628 3636 3644 3652 3660 3668 3676 3684 3670 3708 3770 3778	3589 3597 3605 3613 3621 3629 3637 3645 3653 3661 3669 3677 3685 3693 3701 3709 3717 3725 3733	3590 3598 3606 3614 3622 3630 3638 3646 3654 3654 3654 3654 3670 3678 3686 3694 3702 3710 3718 3726 3734	3591 3599 3607 3615 3623 3631 3639 3647 3655 3663 3671 3695 3703 3711 3719 3727 3735	7411 742 743 744 745 746 745 750 7510 752 753 754 755 755 755 755 755 756 757 760 7610	3840 3848 3856 3856 3856 3864 3852 3880 3880 3896 3904 3920 3928 39360 3944 3952 3960 3960	3841 3849 3857 3865 3873 3881 3889 3897 3905 3913 3929 3937 3945 3953 3953 3961 3969 3977	3842 3850 3858 3866 3874 3882 3890 3898 3906 3914 3930 3938 3946 3954 3954 3954 3970 3978	3843 3851 3859 3867 3875 3883 3891 3899 3907 3915 3923 3931 3939 3947 3955 3963 3971 3979	3844 3852 3860 3868 3876 3884 3892 3900 3908 3916 3924 3932 3940 3948 3956 3964 3972 3980	3845 3853 3861 3869 3877 3885 3893 3909 3917 3925 3933 3941 3949 3957 3965 3973 3981	3846 3854 3862 3870 3878 3886 3894 3902 3910 3918 3926 3934 3942 3950 3958 3956 3974 3982	3847, 3855 3863 3879 3887 3895 3903 3911 3919 3927 3935 3943 3951 3959 3967 3975 3983			to 7777	to 4095
7010 7020 7030 7040 7050 7060 7170 7110 7120 7130 7140 7150 7140 7150 7140 7120 7200 7210 7220 7230	3584 3592 3600 3608 3616 3624 3640 3648 3656 3664 3656 3688 3696 3704 3712 3720 3728 3728	3585 3593 3609 3609 3617 3625 3633 3641 3649 3657 3665 3673 3689 3689 3705 3713 3721 3721 3729 3737	3586 3594 3602 3610 3618 3626 3634 3642 3650 3658 3666 3674 3682 3690 3714 3722 3730 3738	3587 3595 3603 3611 3627 3635 3643 3651 3659 3667 3675 3683 3691 3707 3715 3723 3731 3739	3588 3596 3604 3612 3620 3628 3636 3644 3652 3664 3664 3676 3684 3676 3700 3708 3716 3712 3712 3732 3740	3589 3597 3605 3613 3621 3629 3637 3645 3653 3661 3669 3677 3685 3693 3701 3709 3717 3725 3733 3731	3590 3598 3606 3614 3622 3630 3638 3646 3654 3662 3678 3686 3694 3702 3710 3718 3726 3734 3734	3591 3599 3607 3615 3623 3631 3639 3647 3655 3663 3671 3679 3687 3695 3703 3711 3719 3727 3735 3743	7411 742: 743; 744; 745; 746; 751; 752; 753; 754; 755; 756; 757; 760; 7610; 762; 763;	3840 3848 3848 3856 3872 3880 3896 3904 3928 39360 3944 3952 39360 3944 3952 3960 3968 3976 3992	3841 3849 3857 3865 3873 3881 3889 3897 3905 3913 3921 3929 3937 3945 3953 3953 3961 3969 3977 3985 3993	3842 3850 3858 3866 3874 3882 3990 3914 3922 3930 3938 3946 3954 3954 3954 3970 3978 3978 3986 3994	3843 3851 3859 3867 3883 3899 3907 3915 3923 3931 3939 3947 3955 3963 3971 3979 3971	3844 3852 3860 3868 3876 3884 3990 3908 3916 3924 3930 3948 3956 3956 39564 3972 3988 3998	3845 3853 3861 3869 3977 3925 3933 3941 3949 3957 3955 3957 3965 3973	3846 3854 3862 3470 3878 3886 3894 3902 3910 3918 3926 3934 3945 3958 3958 3958 3958 3956 3974	3847 3855 3863 3871 3879 3887 3905 3903 3911 3919 3925 3943 3951 3959 3967 3975 3981 3999			to 7777	to 4095
7010 7020 7030 7040 7050 7060 7070 7100 7110 7110 7110 7110 711	3584 3592 3600 3616 3624 3632 3640 3648 3656 3664 3663 3662 3663 3663 3672 3680 3688 3696 3704 3712 3720 3728 3736	3585 3593 3601 3609 3617 3625 3633 3641 3649 3657 3665 3663 3663 3663 3669 3705 3713 3721 3723 3737 3737	3586 3594 3612 3613 3618 3618 3626 3634 3642 3650 3658 3664 3668 3664 3669 3674 3699 3706 3714 3722 3738 3738 3738	3587 3595 3603 3611 3619 3627 3635 3643 3651 3643 3665 3663 3667 3663 3669 3707 3715 3773 3731 3739 3739	3588 3596 3602 3622 3623 3636 3644 3652 3666 3668 3676 3668 3676 3670 3708 3716 3724 3732 3740 3748	3589 3597 3605 3613 3621 3629 3637 3645 3665 3665 3665 3667 3665 3667 3667 366	3590 3598 3606 3614 3622 3630 3638 3646 3654 3678 3678 3678 3678 3678 3772 3710 3718 3724 3734 3742	3591 3599 3607 3615 3623 3631 3639 3647 3655 3663 3671 3679 3687 3695 3703 3711 3719 3727 3743 3751	7411 742: 743: 744: 745: 746: 747: 750(7512 753; 754: 755: 756: 757: 7600 761(762) 7632 7633; 764:	3840 3840 3856 3856 3864 3872 3880 3880 3896 3904 3912 3920 3928 39360 3940 3952 3960 3968 3968 3968 3968 3968 3968 3968 3968 3968 3976 3984 3984 3984 3984 3984 3984	3841 3849 3857 3865 3873 3881 3995 3913 3921 3995 3937 3945 3953 3961 3969 3969 3993 3993	3842 3850 3858 3866 3874 3882 3890 3914 3922 3938 3946 3954 3954 3954 3970 3978 3988 3994 4002	3843 3851 3859 3867 3883 3891 3913 3923 3939 3947 3955 3963 3971 3979 3987 3995 4003	3844 3852 3860 3868 3876 3884 3990 3908 3914 3932 3940 3948 3956 3964 3956 3964 3972 3980 39880 3986 39980	3845 3853 3861 3869 3877 3885 3893 3901 3917 3925 3941 3949 3957 3945 3943 3941 3949 3957 3981 3981 3981	3846 3854 3862 3870 3878 3886 3894 3992 3910 3918 3926 3942 3950 3942 3958 3946 3958 3958 3998 3998 4006	3847 3855 3863 3871 3879 3887 3903 3903 3903 3993 3935 3943 3955 3943 3959 3967 3975 3983 3999 4007			to 7777	to 4095
7010 7020 7030 7050 7050 7050 7050 7050 7050 705	3584 3592 3600 3608 3616 3624 3632 3640 3648 3656 3664 3656 3664 3656 3664 3668 3764 3712 3720 3728 3736 3744 3752	3585 3593 3601 3609 3617 3625 3633 3641 3649 3657 36657 36657 36657 36657 36657 36657 36657 3765 3763 3753 375	3586 3594 3602 3610 3618 3622 3610 3618 3622 3634 3642 3654 3658 3664 3658 36658 36658 36658 36658 36658 36696 3764 3732 3738 3754	3587 3595 3603 3611 3619 3627 3635 3643 3651 3659 3667 3683 3691 3707 3715 3723 3731 3739 3747 3755	3588 3596 3604 3612 3620 3628 3636 3644 3652 3664 3664 3664 3664 3664 3664 3664 3700 3708 3716 3724 3740 3748 3756	3589 3597 3605 3613 3621 3629 3637 3645 3653 3661 3669 3677 3685 3693 3701 3709 3717 3725 3733 3741 3757	3590 3598 3606 3614 3622 3630 3648 3654 3662 3646 3654 3662 3662 3767 3718 3702 3718 3726 3734 3742 3750 3758	3591 3599 3607 3615 3623 3631 3639 3647 3655 3663 3667 3667 3667 3667 3667 3703 3711 3719 3727 3735 3751 3759	7410 742: 743: 744: 745: 746: 747 751: 755: 756: 755: 756: 755: 756: 756: 757: 760: 761: 764: 764: 765:) 3840) 3840) 3840) 3840) 3856) 3856) 3864) 3872) 3860) 3896) 3896) 3996) 3994) 3994) 3994) 3994) 3996) 3944) 3952) 3960) 3984) 3994) 3996) 3994) 3994) 3994) 3996) 3994) 3994) 3996) 3994) 3996) 3994) 3994) 3996) 3994) 3996) 3994) 3996) 3994) 3996) 3994) 3996) 3996) 3994) 3996) 3986) 3996) 3986) 3986) 40000) 40008) 40008) 4008) 4	3841 3849 3857 3865 3873 3887 3905 3913 3921 3929 3937 3945 3953 3961 3969 3977 3985 3993 4001	3842 3850 3858 3866 3874 3882 3990 3914 3932 3938 3946 3934 3954 3938 3938 3938 3938 3938 3938 3938 393	3843 3859 3867 3875 38873 3899 3907 3915 3933 3931 3939 3947 3955 3963 3955 3963 3971 3979 3987 3997	3844 3852 3860 3868 3876 3884 3990 3908 3916 3924 3940 3948 3956 3964 3956 3964 3972 3980 3988 3996 4004	3845 3853 3869 3869 3877 3885 3993 3909 3917 3925 3933 3941 3949 3957 3965 3973 3981 3989 3997 4005	3846 3854 3862 3870 3878 3992 39902 3910 3918 3944 3942 3950 3958 3956 3954 3958 3956 3974 4066 4014	3847 3855 3863 3871 3879 3887 3903 3911 3919 3927 3935 3943 3951 3959 3957 3959 3957 3959 3959 3959 3959			to 7777	to 4095
7010 7020 7030 7050 7050 7050 7050 7050 7050 705	3584 3592 3600 3608 3616 3624 3640 3640 3640 3648 3656 3664 3672 3680 3664 3672 3680 3664 3712 3720 3728 3736 3744 3752 3752	3585 3593 3609 3617 3625 3633 3641 3649 3657 3665 36657 36657 36657 36657 36657 36657 37653 3753 37	3586 3594 3602 3610 3618 3622 3634 3642 3654 3642 3658 3664 3658 3666 3674 3698 3706 3714 3722 3730 3748 3743 3745	3587 3595 3603 3611 3619 3627 3643 3643 3667 3667 3667 3663 3699 3707 3715 3723 3731 3739 3747 3755 3763	3588 3596 3604 3612 3620 3628 3636 3644 3652 3668 3668 3668 3668 3668 3700 3708 3716 3724 3740 3748 3756 3754	3589 3597 3605 3613 3621 3623 3645 3663 3665 3663 3669 3677 3685 3693 3701 3709 3717 3725 3733 3741 3749 3757 3765	3590 3598 3606 3614 3622 3630 3638 3646 3654 3678 3678 3678 3678 3678 3772 3710 3718 3724 3734 3742	3591 3599 3607 3615 3623 3631 3639 3647 3655 3663 3671 3675 3703 3711 3719 3727 3735 3743 3759 3767	7410 742: 743; 744; 745; 746; 7570 7500 7511 7522 753; 755; 755; 755; 755; 755; 755; 755;	3840 3840 3856 3856 3864 3872 3880 3880 3896 3904 3912 3920 3928 39360 3940 3952 3960 3968 3968 3968 3968 3968 3968 3968 3968 3968 3976 3984 3984 3984 3984 3984 3984	3841 3849 3857 3865 3873 3889 3897 3905 3913 3921 3923 3937 3945 3953 3961 3965 3993 4001 4009	3842 3850 3858 3866 3874 3882 3890 3993 3994 3994 39954 39954 39954 39954 39954 39954 4002 4010	3843 3851 3859 3867 3875 3883 3891 3931 3931 3933 3931 3935 3955 3955 39	3844 3852 3860 3868 3876 3884 3892 3900 3916 3924 3932 3948 3956 3956 3956 3956 3958 3956 4004 4012 4020	3845 3853 3861 3869 3877 3885 3893 3901 3925 3933 3941 3949 3957 3957 3957 3957 3958 3957 3981 3989 3997 4005	3846 3854 3862 3870 3878 3986 3994 3992 3993 3994 3958 3958 3958 3958 3958 3996 4004 4014	3847 3855 3863 3871 3879 3993 3993 3993 3943 3951 3953 3953 3995 3997 3995 3997 3997 3997			to 7777	to 4095
7010 7020 7030 7040 7050 7060 7070 7100 7110 7110 7110 7110 7130 7140 7150 7140 7210 7210 7220 7220 7220 7220 7220	3584 3592 3600 3608 3616 3624 3632 3640 3648 3656 3664 3656 3668 3668 3668 3668 3704 3712 3720 3728 3736 3744 3752 3760 3768	3585 3593 3609 3617 3625 3633 3641 3649 3663 3667 3665 3667 3705 3713 3721 3729 3745 3745 3745 3745 3745 3745	3586 3594 3602 3610 3618 3626 3634 3642 3650 3658 3658 3658 3658 3658 3658 3706 3714 3722 3730 3738 3746 3745 3746 3776	3587 3595 3603 3611 3619 3627 3643 3651 3653 3663 3663 3669 3707 3715 3723 3731 3737 3747 3747 3747 3747 3747	3588 3596 3604 3612 3620 3628 3636 3644 3652 3660 3684 3692 3700 3708 3716 3724 3740 3748 3748 3748 3748 3748 3748 3748	3589 3597 3605 3613 3621 3629 3637 3645 3663 36645 3663 3667 3685 3693 3701 3717 3725 3733 3741 3725 3773 3757 3765 3773	3590 3598 3606 3614 3622 3630 3638 3646 3654 36686 3694 3702 3718 3774 3774 3774 3775 3776 3778 3776 3778	3591 3599 3607 3615 3623 3631 3639 3647 3655 3663 3679 3687 3695 3703 3773 3719 3727 3735 3743 3759 3759 3759	7410 742: 743: 744: 745: 746: 757: 757: 755: 756: 755: 756: 757: 760: 761: 762: 763: 764: 765: 766: 767:) 3840 3848 3856 3856 3864 3860 3860 3880 3880 3890 3890 3912 3920 3920 3920 3936 3936 3944 3956 3968 3976 3968 3976 3968 3976 3968 3976 4008	3841 3849 3857 3865 3873 3889 3995 3913 3929 3937 3945 3953 3961 3961 3969 39977 3985 3997 3995 3997 4009 4007 4009	3842 3850 3858 3867 3886 3906 3938 3914 3922 3930 3938 3946 3954 3954 3954 3954 3970 3978 3986 4002 4010 4018 4026	3843 3851 3859 3867 3915 3923 3931 3939 3947 3955 3963 3971 3995 3963 3979 3987 3979 4003 4011 4019 4027	3844 3852 3860 3868 3876 3982 39900 3998 3994 3994 3948 3948 3956 3964 3972 3980 3998 3998 3998 4004 4012 4020	3845 3853 3861 3869 3877 3985 3991 3991 3933 3941 3949 3957 3949 3957 3949 3957 3981 3989 3989 4005 4013 4021 4029	3846 3854 3862 3870 3878 3986 39942 3950 3958 3934 3958 3994 3958 3996 39974 3982 3990 3998 4014 1022 4030	3847 3855 3863 3871 3879 3903 3911 3919 3927 3943 3951 3959 3967 3975 3983 3991 3999 4007 4015 4023 4031			to 7777	to 4095
7010 7020 7030 7040 7050 7060 7070 7110 7110 7110 7110 7110 711	3584 3592 3600 3608 3616 3624 3632 3640 3648 3656 3664 3663 3660 3688 3696 3704 3712 3720 3728 3736 3744 3712 3752 3752 3756 3758	3585 3593 3601 3609 3617 3625 3633 3641 3649 3657 3661 3663 3661 3689 3705 3705 3713 3721 3745 3729 3737 3745 3753 3753 3753 3753 3753 3753	3586 3594 3602 3610 3618 3626 3626 3654 3642 3650 3658 3662 3662 3664 3662 3662 3662 3662 3662	3587 3595 3603 3611 3619 3627 3635 3643 3655 3643 3655 3663 3663 3663	3588 3596 3604 3612 3620 3638 3644 3652 3664 3664 3664 3664 3700 3708 3716 3724 3770 3778 3774 3776 3776 3776	3589 3597 3605 3613 3629 3637 3645 3653 3665 3693 3677 3685 3693 3701 3709 3717 3725 3773 3741 3749 3757 3757 3757 3757 3757 3757 3757	3590 3598 3606 3614 3622 3630 3664 3664 3664 3664 3670 3678 3710 3718 3726 3710 3718 3758 3758 3758	3591 3599 3607 3615 3623 3631 3639 3647 3655 3663 3667 3667 3667 3703 3773 3773 3773	7410 742: 743: 744: 745: 746: 757: 750: 751: 755: 755: 755: 755: 755: 755: 755) 3840 3848 3848 3856 3856 3856 3856 3890 3890 3890 3990 3920 3920 3920 3920 3920 3920 39	3841 3849 3857 3865 3873 3889 3897 3905 3913 3929 3937 3945 3953 3961 3961 3969 3977 3985 3993 4001 4009 4017 4025	3842 3850 3858 3858 3858 3874 3930 3930 3938 3944 3954 3954 3954 3978 3978 3994 4002 4018 4026 4034	3843 3851 3859 3867 3875 3883 3997 3915 3939 3937 3939 3947 3955 3963 3979 3987 3995 4003	3844 3852 3860 3868 3876 3990 3990 3990 3990 39916 3932 3940 3940 3940 3946 3956 3964 3976 3988 3996 4004 4012 4020 4028 4036	3845 3853 3861 3869 3877 3925 3933 3941 3949 3957 3945 3941 3949 3957 3965 3974 4005 4002 4013	3846 3854 3862 3870 3878 3894 3992 3910 3918 3934 3934 3934 3934 3934 3958 3934 3958 3958 3996 3998 4006 4014 1022 4030	3847 3855 3863 3871 3887 3887 3993 3911 3919 3927 3935 3943 3951 3959 3951 3959 3967 39959 39975 3983 3999 4007 4015 4023			to 7777	to 4095
7010 7020 7030 7040 7050 7060 7070 7100 71100 71100 71100 71100 71100 71100 71100 71100 71100 71100 71200 72100 72200 72200 72200 72200 72200 72200 72500 72500 72500 72500 72500 72500 72500 72500 72500 72500 72500 72500 72500 72500 72500 72500 72500 72500 72500 72500 72500 70500 70500 70500 70500 70500 70500 70500 70500 70500 70500 70500 70500 70500 70500 70500 70500 70500 70500 70500 70500 70500 70500 70500 70500 70500 70500 70500 70500 70500 70500 70500 70500 70500 70500 70500 70500 70500 70500 70500 70500 70500 70500 70500 70500 70500 70500 70500 70500 70500 70500 70500 70500 70500 70500 70500 70500 70500 70500 70500 70500 70500 70500 70500 70500 70500 70500 70500 70500 70500 70500 70500 70500 70500 70500 70500 70500 70500 70500 70500 70500 70500 70500 70500 70500 70500 70500 70500 70500 70500 70500 70500 70500 70500 70500 70500 70500 70500 70500 70500 70500 70500 70500 70500 70500 70500 70500 70500 70500 70500 70500 70500 70500 70500 70500 70500 70500 70500 70500 70500 70500 70500 70500 70500 70500 705000 70500 70500 70500 70500 70500 70500 70500 70500 70500 70500 70500 70500 70500 70500 70500 70500 70500 70500 70500 70500 70500 70500 70500 70500 70500 70500 70500 70500 70500 70500 70500 70500 70500 70500 70500 70500 70500 70500 70500 70500 70500 70500 70500 70500 70500 70500 70500 70500 70500 70500 70500 70500 70500 70500 70500 70500 70500 70500 70500 70500 70500 70500 70500 70500 70500 70500 70500 70500 70500 70500 70500 70500 70500 70500 70500 70500 70500 70500 70500 70500 70500 70500 70500 70500 70500 70500 70500 70500 70500 70500 70500 70500 7000 70000 70000 70000 70000 70000 70000 70000 70000 70000 70000 70000 70000 70000 70000 70000 70000 70000 70000 70000 70000 70000 70000 70000 70000 70000 70000 70000 70000 70000 70000 70000 70000 70000 70000 70000 70000 70000 70000 70000 70000 70000 70000 70000 70000 70000 70000 70000 70000 70000 70000 70000 70000 70000 70000 70000 70000 70000 70000 70000 70000 70000 7000000	3584 3592 3600 3608 3616 3624 3632 3640 3664 3664 3664 3662 3664 3664 3664 3664	3585 3593 3601 3609 3617 3625 3633 3641 3649 3657 3665 3673 3665 3667 3763 3761 3773 3745 3775 3775	3586 3594 3602 3610 3618 3626 3634 3642 3650 3658 3666 3674 3682 3698 3706 3714 3754 3738 3778 3778 3778	3587 3595 3603 3611 3619 3627 3635 3643 3651 3667 3663 3667 3663 3667 3663 3669 3707 3715 3723 3739 3747 3779 3779 3787	3588 3596 3604 3612 3628 3636 3644 3652 3664 3664 3664 3664 3664 3664 3708 3708 3710 3708 3712 3770 3778 3772 3780	3589 3597 3605 3613 3621 3629 3637 3645 3663 3669 3677 3685 3693 3701 3709 3717 3725 3733 3741 3749 3775 3773 3781	3590 35598 3606 3614 3622 3630 3638 3646 3654 3664 3664 3664 3664 3664 3664	3591 3599 3607 3615 3623 36631 36639 36647 36655 36637 36679 3687 3695 3703 3711 3719 3727 3743 3751 3743 3751 3767 3775 3783	7411 742 743 744 745 746 756 756 756 755 756 756 756 756 756 7610 762 7630 764 765 7660 765 7660 765 7660 76710) 3840 3848 3856 3856 3864 3860 3860 3880 3880 3890 3890 3912 3920 3920 3920 3936 3936 3944 3956 3968 3976 3968 3976 3968 3976 3968 3976 3969 4008	3841 3849 3857 3865 3873 3881 3889 3995 3913 3921 3945 3929 3937 3945 3953 3953 3953 3953 3953 3961 3969 3977 3985 4001 4007 4025	3842 3850 3858 3866 3874 3982 39906 3914 3922 3930 3938 3945 3954 3954 3954 3954 3954 4010 4018 4026 4034	3843 3851 3859 3867 3875 3923 3931 3939 3947 3955 3963 3955 3963 3971 3979 3985 4011 4019 4027 4035	3844 3852 3860 3868 3876 3990 3908 3916 3924 3932 3940 3940 3940 3943 3956 3956 3956 3956 3956 4014 4012 4020 4028	3845 3853 3861 3869 3877 3909 3917 3925 3933 3941 3949 3957 3957 3957 3957 3957 3957 3957 395	3846 3854 3862 3870 3878 3986 3894 3902 3910 3918 3926 3934 3958 3958 3958 3958 3958 3998 4014 4024 4030	3847 3855 3863 3871 3879 3987 3995 3943 3951 3959 3957 3959 3967 3995 39975 3993 3991 39991 39991 39991 39991 4023 4031 4039			to 7777	to 4095
7010 7020 7030 7040 7050 7060 7070 7110 7110 7110 7110 7110 711	3584 3592 3600 3608 3616 3624 3656 3654 3664 3664 3664 3664 3664 366	3585 3593 3601 3609 3617 3625 3633 3641 3649 3665 3663 3663 3663 3663 3663 3663 366	3586 3594 3602 3610 3618 3626 3634 3642 3650 3658 3666 3674 3682 3766 3774 3738 3774 3778 3778 3778 3778 3778	3587 3595 3603 3611 3619 3627 3635 3643 3651 3663 3667 3663 3667 3663 3669 3707 3715 3723 3731 3739 3747 3753 3771 3779 3763 3779 3787 3793	3588 3596 3604 3612 3620 3628 3636 3644 3652 3700 3708 3716 3724 3772 37740 37748 37746 37742 37740 37748 37740 37748 37740 37748 37740 37748 37740 37748 37740 37748 37740 37748 37740 37748 37740 37748 37740 37748 37740 37748 37740 37748 37740 37748 37740 37748 37740 37748 37740 37748 37740 37748 37740 37748 37740 37748 37740 37748 37740 37748 37740 37748 37740 37748 37740 37748 37740 37748 37740 37748 37740 37748 37740 37748 37740 37748 37740 37748 37740 37748 37740 37748 37740 37748 37740 37748 37740 37748 37740 37748 37740 37748 37740 37748 37740 37748 37740 37748 37740 37748 37740 37748 37748 37748 37748 37748 37748 37748 37748 37748 37748 37748 37748 37748 37748 37748 37748 37748 37748 37748 37748 37748 37748 37748 37748 37748 37748 37748 37748 37748 37748 37748 37748 37748 37748 37748 37748 37748 37748 37748 37748 37748 37748 37748 37748 37748 37748 37748 37748 37748 37748 37748 37748 37748 37748 37748 37748 37748 37748 37748 37748 37748 37748 37748 37748 37748 37748 37748 37748 37748 37748 37748 37748 37748 37748 37748 37748 37748 37748 37748 37748 37748 37748 37748 37748 37748 37748 37748 37748 37748 37748 37748 37748 37748 37748 37748 37748 37748 37748 37748 37748 37748 37748 37748 37748 37748 37748 37748 37748 37748 37748 37748 37748 37748 37748 37748 37748 37748 37748 37748 37748 37748 37748 37748 37748 37748 37748 37748 37748 37748 37748 37748 37748 37748 37748 37748 37748 37748 37748 37748 37748 37748 37748 37748 37748 37748 37748 37748 37748 37748 37748 37748 37748 37748 37748 37748 37748 37748 37748 37748 37748 37748 37748 37748 37748 37748 37748 37748 37748 37748 37748 37748 37748 37748 37748 37748 37748 37748 37748 37748 37748 37748 37748 37748 37748 37748 37748 37748 37748 37748 37748 37748 37748 37748 37748 37748 37748 37748 37748 37748 37748 37748 37748 37748 37748 37748 37748 37748 37748 37748 37748 37748 37748 37748 37748 37748 37748 37748 37748 37748 37748 37748 37748 37748 37748 37748 37748 37748 37748 37748 37748 37748 37748 37748 37748 37748 37748 37748 37748 37748 37748 37748 37748 37	3589 3597 3605 3613 3629 3637 3645 3669 3669 3677 3709 3717 3725 3773 3774 3775 3773 3775 3773 3775 3773 3776 3777 3781 3789 3797	3590 35598 3606 3614 3622 3630 3638 3646 3654 3664 3664 3664 3702 3718 3726 3774 3750 3774 3756 3774 3756 3774 3756 3774 3766 3774	3591 3599 3607 3615 3623 3631 3639 3647 3655 3663 36647 36637 3767 3773 3767 37735 37743 37751 37757 37753 3767 37757 37753	7410 742: 743: 744: 745: 746: 757: 750: 751: 755: 755: 755: 755: 756: 755: 756: 755: 756: 756) 3840 3848 3848 3856 3856 3856 3856 3890 3890 3890 3920 3928 3926 3926 3944 3952 3944 3952 3946 3952 3946 3956 3944 3992 4000 4008 4016 4024 4016 4024 4056	3841 3849 3857 3865 3873 3881 3889 3921 3929 3937 3945 3953 3945 3953 3961 3969 3977 3985 3985 3985 3985 3985 4001 4009 4001 4025	3842 3850 3858 3866 3874 3882 3990 3938 3946 3954 3954 3954 3954 3970 3978 3986 3986 4012 4010 4012 4018 4026 4034 4044 4058	3843 3851 3859 3867 3875 3883 3883 3997 3923 3931 3939 3947 3955 3963 3971 3975 3987 3995 4003 4011 4027 4019 4027	3844 3852 3860 3868 3876 3984 3990 3908 3924 3948 3956 3948 3956 3964 3972 3980 3988 3996 4004 4012 4028 4020 4028	3845 3853 3861 3869 3877 3985 3993 3925 3933 3941 3925 3933 3941 3957 3965 3989 3957 3989 3989 4013 4021 4029 4037 4045	3846 3854 3862 3870 3878 3886 3894 3902 3918 3926 3934 3942 3934 3942 3934 3958 3966 3974 3982 3990 3958 3996 4014 4014 4030 4038 4046	3847 3855 3863 3871 3879 3887 3895 3903 3911 3919 3927 3935 3951 3953 3951 3959 3967 3983 3999 4007 4015 3999 4023 4023 4023 4023			to 7777	to 4095
7010 7020 7030 7030 7050 7050 7070 7100 7110 7110 7110 711	3584 3592 3600 3608 3616 3624 3632 3644 3656 3664 3664 3662 3668 3704 3712 3720 3728 3774 3772 3776 3776 3776 3776 3776 3776 3776	3585 3593 3601 3609 3617 3625 3633 3641 3663 3665 3663 3665 3667 3763 3761 3705 3713 3721 3737 3745 3753 3761 3769 3777 3785 3793 3809	3586 3594 3602 3610 3618 3626 3634 3642 3650 3658 3666 3674 3682 3698 3706 3714 3723 3738 3778 3778 3778 3778 3778 3778	3587 3595 3603 3611 3619 3627 3635 3643 3651 3667 3663 3667 3663 3667 3663 3667 3669 3707 3715 3723 3731 3739 3747 3775 3771 3779 3777 3787 3779 3787 3787 3787 3787	3588 3596 3604 3612 3620 3628 3668 3668 3668 3668 3668 3668 3700 3708 3716 3722 3740 3748 3756 3772 3780 3778 3788 3778	3589 3597 3605 3613 3621 3629 3637 3645 3663 3669 3677 3685 3693 3701 3709 3717 3725 3733 3741 3749 3757 3773 3781 3789 3779 3789	3590 35598 3606 3614 3622 3630 3638 3646 3654 3664 3654 3678 3670 3718 3702 3718 3726 3734 3750 3774 3756 3774 3758 3774 3782 3790 3798 3806	3591 3599 3607 3615 3623 36631 3639 3647 36655 3663 3667 36675 3687 3687 3687 3687 3703 3711 3719 3723 3743 3751 3755 3743 3755 3775 3775 3775 3775	7411 742 743 744 745 746 756 756 755 756 755 756 755 756 755 756 756) 3840 3848 3856 3856 3856 3867 3888 3896 3896 3904 3912 3928 3936 3928 3936 3946 3952 3952 3952 3952 3952 3956 3968 3976 4000 4008 4004 4024 4040 4048 4054	3841 3849 3857 3865 3873 3881 3889 3921 3929 3937 3945 3953 3953 3953 3953 3953 3993 4001 4009 4017 4025 4033 4041 4045	3842 3850 3858 3866 3874 3988 3996 3930 3938 3946 3943 3954 3954 3954 3954 4002 4010 4018 4002 4018 4026 4034 4042 4058 4065	3843 3851 3859 3867 3875 3883 3899 3907 3915 3923 3931 3939 3947 3955 3963 3971 3979 3987 3995 4003 4011 4027 4019 4027	3844 3852 3860 3868 3876 3990 3908 3916 3924 3932 3940 3932 3940 3956 3956 3956 3956 4004 4012 4020 4028 4000 4028 4036 4044 4052 4068	3845 3853 3861 3869 3877 3909 3917 3941 3949 3957 3957 3957 3957 3957 3957 3957 395	3846 3854 3862 3870 3878 3990 3910 3918 3990 3934 3958 3958 3958 3958 3958 3958 3958 3958	3847 3855 3863 3871 3879 3987 3995 3943 3951 3959 3959 3959 3959 3959 3959 395			to 7777	to 4095
7010 7020 7030 7040 7050 7060 7070 7100 7110 7110 7110 7110 711	3584 3592 3600 3608 3616 3624 3632 3640 3668 3664 3656 3664 36672 36680 36648 36686 36686 3704 3712 3720 3728 3776 3778 3775 3776 3778 3778 37784 37792 3800 3808 3816	3585 3593 3601 3609 3617 3625 3633 3641 3649 3657 3763 3665 3673 3763 3669 3775 3705 3713 3721 3729 3737 3753 3753 3753 3753 3753 3753 375	3586 3594 3602 3610 3618 3626 3634 3642 3658 3664 3658 3666 3674 3682 3690 3698 3706 3714 3722 3730 3738 3736 3774 3776 3778 3776 3778 3776 3778 3776 3778 3776 3778 3776 3778 3776 3774 3802 3818	3587 3595 3603 3611 3627 3635 3643 3651 3665 36653 36653 36653 36653 36653 36653 36653 36653 36653 36653 36657 36653 37673 3773 37	3588 3596 3604 3612 3620 3638 3636 3644 3652 3764 3708 3708 3716 3772 3778 3772 3778 3772 3780 3778 3778 3778 3778 3778 3778 3778	3589 3597 3605 3613 3629 3637 3645 3653 3669 3677 3685 3709 3717 3725 3773 3773 3773 3757 3773 3757 3773 3757 3773 3757 3773 3781 3781 3781 3787 3821	3590 3598 3614 3622 3630 3638 3646 3654 3664 3664 3664 3664 3702 3710 3718 3726 3734 3734 3734 3753 3754 3754 3774 3758 3774 3758 3774 3758 3774 3798 3876 3814 3822	3591 3599 3607 3615 3623 3631 3639 3647 3655 3663 3663 3663 3665 3703 3711 3759 3767 3775 3775 3775 3775 3775 3779 3815 3823	7411 742 743 744 745 746 751 752 755 756 755 756 755 756 756 756 762 762 766 761 766 765 766 767 761 771 772 773) 3840 3848 3856 3868 3856 3868 3856 3856 3856 3868 3904 3920 3920 3920 3920 3922 39360 3944 3950 3944 3950 3944 3950 3944 3956 3984 4038 4008 4008 4008 4008 4008 4072	3841 3849 3857 3865 3873 3881 3889 3993 3995 3921 3925 3945 3953 3945 3953 3945 3953 3946 3953 3946 4017 4025 4009 4017 4025 4034 4041 4049 4041	3842 3850 3858 3866 3874 3890 3898 3990 39914 3952 3930 3954 3954 3954 3954 3956 3994 4002 4013 4026 4034 4042 4050 4054 4056 4074	3843 3851 3859 3867 3915 3923 3931 3939 3947 3955 3963 3971 3979 3987 3995 4003 4001 4019 4027 4035 4043 4043	3844 3852 3860 3868 3876 3990 3900 3908 3916 3924 3932 3948 3956 3964 3972 3988 3996 4004 4028 4002 4028 4024 4052 4068 4076	3845 3853 3861 3869 3877 3885 3893 3901 3917 3925 3933 3941 3949 3957 3949 3957 3949 3957 3940 3959 3997 4005 4005 4005 4005 4005	3846 3854 3852 3870 3878 3886 3894 3902 3918 3926 39342 3950 3958 3950 3958 3956 3954 3958 3996 4014 4022 4030 4038 4046 4054 4054 4070	3847 3855 3863 3879 3887 3893 3903 3919 3927 3935 3943 3951 3959 3951 3959 3967 3953 3991 3999 4005 4023 4031 4039 4047 4055 4064 4071			to 7777	to 4095
7010 7020 7030 7040 7050 7060 7060 7070 7100 7110 7110 7110 711	3584 3592 3600 3608 3616 3624 3632 3640 3648 3656 3364 3364 33648 33664 33648 33664 33728 3374 3728 3728 3728 3776 3776 3776 3776 3776 3776 3776 377	3585 3593 3601 3609 3617 3625 3633 3641 3649 3657 3665 3663 3663 3663 3663 3663 3663	3586 3594 3602 3610 3618 3626 3634 3642 3650 3658 3666 3674 3682 3706 3714 3722 3730 3738 3745 3776 3778 3778 3778 3778 3778 3778 3778	3587 3595 3603 3611 3627 3635 3643 3651 3663 3667 3663 3667 3663 3669 3707 3715 3723 3731 3739 3771 3779 3775 3763 3771 3779 3785 3803 3811 3819	3588 3596 3604 3612 3620 3628 3638 3644 3652 3760 3708 3716 3772 3770 3772 37740 37745 37740 37745 37740 37742 37740 37743 37740 37743 37740 37743 37740 37743 37740 37743 37740 37743 37740 37743 37740 37743 37740 37743 37740 37743 37740 37743 37740 37743 37740 37743 37740 37743 37740 37743 37740 37743 37740 37743 37740 37740 37740 37740 37740 37740 37740 37740 37740 37740 37740 37740 37740 37740 37740 37740 37740 37740 37740 37740 37740 37740 37740 37740 37740 37740 37740 37740 37740 37740 37740 37740 37740 37740 37740 37740 37740 37740 37740 37740 37740 37740 37740 37740 37740 37740 37740 37740 37740 37740 37740 37740 37740 37740 37740 37740 37740 37740 37740 37740 37740 37740 37740 37740 37740 37740 37740 37740 37740 37740 37740 37740 37740 37740 37740 37740 37740 37740 37740 37740 37740 37740 37740 37740 37740 37740 37740 37740 37740 37740 37740 37740 37740 37740 37740 37740 37840 37840 37840 37840 37840 37840 37840 37840 37840 37840 37840 37840 37840 37840 37840 37840 37840 37840 37840 37840 37840 37840 37840 37840 37840 37840 37840 37840 37840 37840 37840 37840 37840 37840 37840 37840 37840 37840 37840 37840 37840 37840 37840 37840 37840 37840 37840 37840 37840 37840 37840 37840 37840 37840 37840 37840 37840 37840 37840 37840 37840 37840 37840 37840 37840 37840 37840 37840 37840 37840 3784037840 37840 37840 3784038800 3880038800 3880003880000000000	3589 3597 3605 3613 3621 3629 3637 3645 3663 3663 3663 3663 3663 3663 3701 3709 3717 3725 3773 37741 3775 3773 3775 3773 3781 3785 3797 3785 3797 37813 37813 37813 37813 37813 37813 37813 37813 37813 37813 37813 37813 37813 37813 37813 37813 37813 37813 37813 37813 37813 37813 37813 37813 37813 37813 37813 37813 37813 37813 37813 37813 37813 37813 37813 37813 37813 37813 37813 37813 37813 37813 37813 37813 37813 37813 37813 37813 37813 37813 37813 37813 37813 37813 37813 37813 37813 37813 37813 37813 37813 37813 37813 37813 37813 37813 37813 37813 37813 37813 37813 37813 37813 37813 37813 37813 37813 37813 37813 37813 37813 37813 37813 37813 37813 37813 37813 37813 37813 37813 37813 37813 37813 37813 37813 37813 37813 37813 37813 37813 37813 37813 37813 37813 37813 37813 37813 37813 37813 37813 37813 37813 37813 37813 37813 37813 37813 37813 37813 37813 37813 37813 37813 37813 37813 37813 37813 37813 37813 37813 37813 37813 37813 37813 37813 37813 37813 37813 37813 37813 37813 37813 37813 37813 37813 37813 37813 37813 37813 37813 37813 37813 37813 37813 37813 37813 37813 37813 37813 37813 37813 37813 37813 37813 37813 37813 37813 37813 37813 37813 37813 37813 37813 37813 37813 37813 37813 37813 37813 37813 37813 37813 37813 37813 37813 37813 37813 37813 37813 37813 37813 37813 37813 37813 37813 37813 37813 37813 37813 37813 37813 37813 37813 37813 37813 37813 37813 37813 37813 37813 37813 37813 37813 37813 37813 37813 37813 37813 37813 37813 37813 37813 37813 37813 37813 37813 37813 37813 37813 37813 37813 37813 37813 37813 37813 37813 37813 37813 37813 37813 37813 37813 37813 37813 37813 37813 37813 37813 37813 37813 37813 37813 37813 37813 37813 37813 37813 37813 37813 37813 37813 37813 37813 37813 37813 37813 37813 37813 37813 37813 37813 37813 37813 37813 37813 37813 37813 37813 37813 37813 37813 37813 37813 37813 37813 37813 37813 37813 37813 37813 37813 37813 37813 37813 37813 37813 37813 37813 37813 37813 37813 37813 37813 37813 37813 37813 37813 37813 37813 37813 37813 37813 37813 37813 37813 37813 3781	3590 35598 3606 3614 3622 3630 3638 3646 3654 3664 3654 3678 3670 3778 3710 3718 3726 3734 3750 3774 3756 3774 3758 3774 3782 3790 3798 3806	3591 3599 3607 3615 3623 3631 3639 3647 3655 3663 3665 3703 3711 3719 3773 3775 37743 37751 37757 3775 3767 3775 3767 3775 3767 3775 3767 3775 3767 3775 3767 3775 3767 3775 3767 3775 3767 3775 3767 3775 3767 3775 3767 3775 3767 3775 3767 3775 3767 3775 3767 3775 3767 3775 3767 3775 3767 3775 3767 3775 3767 3775 3767 3775 3767 3775 3767 3775 3767 3775 3767 3775 3775	7410 742: 743: 744: 745: 746: 757: 750: 751: 755: 755: 755: 755: 755: 755: 755) 3840 3848 3856 3856 3856 3867 3888 3896 3896 3904 3912 3928 3936 3928 3936 3946 3952 3952 3952 3952 3952 3956 3968 3976 4000 4008 4004 4024 4040 4048 4054	3841 3849 3857 3865 3873 3881 3889 3995 3921 3929 3937 3945 3953 3961 3969 3977 3985 3985 3985 3985 4001 4009 4001 4025 4033 4041 4049 4057 4061	3842 3850 3858 3866 3874 3882 3990 3938 3946 3954 3954 3954 3954 3954 3954 4012 4010 4012 4018 4026 4034 4042 4050 4058 4058 4058 4058 4058	3843 3851 3859 3867 3875 3987 3997 3995 3997 3995 3997 3995 3997 3995 3997 3997	3844 3852 3860 3868 3876 3990 3908 3924 3932 3940 3948 3956 3964 3956 3988 3996 4004 4012 4020 4028 4036 4044 4052 4060 4054 4068	3845 3853 3861 3869 3877 3885 3893 3901 3909 3925 3933 3941 3925 3933 3941 3957 3965 3973 3989 3997 4005 4013 4021 4029 4037 4045	3846 3854 3862 3870 3878 3886 3894 3902 3918 3926 3934 3942 3934 3942 3934 3958 3958 3958 3958 3958 3990 4014 4014 4030 4038 4046 4054 4062 4070	3847 3855 3863 3871 3879 3887 3993 3911 3919 3927 3935 3943 3953 3959 3959 3959 3995 3995			to 7777	to 4095

E-6

.

٠

	OCTAL	-DECIMA	L FRACI	ION	CON	IVERSION	TABLE	
Octal	Decimal	Octal	Decimal		Octal	Decimal	Octal	Decimal
. 000	. 000000	. 100	. 125000		. 200	. 250000	. 300	.375000
.001	.001953	. 101	.126953		. 201	. 251953	. 301	. 376953
.002	.003906	. 102	. 128906		. 202	. 253906	. 302	.378906
.003	.005859	. 103	. 130859		. 203	. 255859	. 303	. 380859
.004	.007812	. 104	.132812		. 204	. 257812	. 304	. 382812
.005	.009765	. 105	. 134765		. 205	. 259765	.305	.384765
.006	.011718	. 106	. 136718		. 206	. 261718	. 306	.386718
.007	.013671	. 107	.138671		. 207	. 263671	. 307	.388671
.010	.015625	. 110	. 140625		.210	. 265625	. 310	. 390625
.011	.017578	. 111	. 142578		.211	. 267578	. 311	. 392578
.012	.019531	.112	. 144531		. 212	. 269531	. 312	. 394531
.013	. 021484	. 113	. 146484		.213	. 271484	.313	. 396484
.014	.023437	.114	. 148437		. 214	273437	. 314	.398437
.015	.025390	. 115	. 150390		.215	. 275390	.315	. 400390
.016	.027343	. 116	. 152343		.216	. 277343	. 316	.402343
.017	.029296	.117	. 154296		. 217	. 279296	.317	.404296
		1				1		
. 020	.031250	. 120	. 156250		. 220	. 281250	. 320	. 406250
.021	.033203	. 121	. 158203		. 221	. 283203	. 321	.408203
.022	.035156	. 122	.160156		. 222	. 285156	. 322	. 410156
.023	.037109	. 123	.162109		. 223	.287109	. 323	.412109
.024	.039062	. 124	.164062		. 224	. 289062	. 324	.414062
.025	.041015	. 125	.166015		. 225	. 291015	. 325	.416015
.026	.042968	. 126	.167968		. 226	. 292968	. 326	.417968
.027	.044921	. 127	.169921		.227	. 294921	. 327	.419921
.030	.046875	. 130	.171875		.230	. 296875	.330	.421875
.031	.048828	. 131	.173828		.231	. 298828	. 331	. 423828
.032	.050781	. 132	.175781		.232	. 300781	. 332	. 425781
.033	.052734	. 133	.177734		. 233	. 302734	. 333	. 427734
.034	.054687	. 134	.179687		. 234	. 304687	. 334	.429687
.035	.056640	. 135	.181640		.235	. 306640	. 335	.431640
.036	.058593	. 136	.183593		. 236	.308593	. 336	.433593
.037	.060546	. 137	.185546		. 237	.310546	. 337	.435546
.040	.062500	. 140	.187500		. 240	.312500	.340	. 437500
.041	.064453	. 141	.189453		.241	.314453	. 341	.439453
.042	.066406	. 142	.191406		. 242	.316406	. 342	.441406
.043	.068359	. 143	.193359		. 243	. 318359	. 343	.443359
.044	.070312	. 144	.195312		. 244	. 320312	. 344	.445312
.045	.072265	. 145	.197265		. 245	. 322265	.345	.447265
.046	.074218	. 146	.199218		.246	. 324218	.346	.449218
.047	.076171	. 147	. 201171		. 247	. 326171	.347	.451171
. 050	.078125	. 150	.203125		.250	. 328125	. 350	.453125
.051	.080078	. 151	. 205078	1	. 251	. 330078	. 351	.455078
.052	.082031	. 152	.207031	1	. 252	. 332031	.352	.457031
.053	.083984	. 153	.208984		. 253	. 333984	. 353	.458984
.054	.085937	. 154	.210937		,254	. 335937	. 354	. 460937
.055	.087890	. 155	.212890		. 255	.337890	. 355	.462890
.056	.089843	. 156	.214843		.256	. 339843	.356	.464843
.057	.091796	. 157	.216796		. 257	.341796	.357	.466796
.060	.093750	. 160	.218750		. 260	.343750	. 360	.468750
			. 220703					
.061	.095703	. 161			.261	.345703	.361	.470703
.062	.097656	. 162	. 222656		. 262	.347656	.362	.472656
.063	.099609	. 163	.224609		.263	.349609	.363	.474609
.065	. 103515	. 165	. 228515		. 265	.353515	.365	.478515
.066	. 105468	. 166	.230468		. 266	.355468	.366	.480468
.067	. 107421	. 167	. 232421		. 267	.357421	.367	.482421
.070	. 109375	. 170	.234375		. 270	. 359375	.370	.484375
.071	. 111328	. 171	.236328		.271	.361328	.371	.486328
.072	. 113281	. 172	. 238281		. 272	.363281	.372	.488281
.073	. 115234	. 173	.240234		. 273	.365234	. 373	.490234
.074	.117187	. 174	.242187		. 274	.367187	. 374	. 492187
.075	. 119140	. 175	.244140		. 275	.369140	.375	.494140
.076	. 121093	. 176	.246093		. 276	.371093	.376	.496093
.077	.123046	. 177	.248046		. 277	. 373046	.377	.498046
		1						

OCTAL-DECIMAL FRACTION CONVERSION TABLE (continued)

Octal	Decimal	Octal	Decimal	Octal	Decimal	Octal	Decimal
.000000	.000000	.000100	.000244	.000200	.000488	.000300	.000732
.000001	.000003	.000101	.000247	.000201	.000492	.000301	.000736
.000002	.000007	.000102	.000251	.000202	.000495	.000302	.000740
.000003	.000011	.000103	.000255	.000203	.000499	.000303	.000743
.000004	.000015	.000104	.000259	.000204	.000503	.000304	.000747
.000005	.000019	.000105	.000263	.000205	.000507	,000305	.000751
.000006	.000022	.000106	.000267	.000206	.000511	.000306	.000755
.000007	.000026	.000107	.000270	.000207	.000514	.000307	.000759
.000010	.000030	,000110	.000274	.000210	.000518	.000310	.000762
,000011	.000034	.000111	.000278	.000211	.000522	.000311	.000766
.000012	.000038	.000112	.000282	.000212	.000526	.000512	.000770
.000013	.000041	.000113	.000286	.000213	.000530	.000313	.000774
.000014	.000045	.000114	.000289	.000214	.000534	.000314	-
.000015	.000049	.000115	.000293	.000215	.000537	,000315	.000782
.000016	.000053	.000116	.000297	.000216	.000541	.000316	.000785 .000789
.000017	.000057	.000117	.000301	.000217	.000545	.000317	
.000020	.000061	.000120	.000305	.000220	.000549	.000320	.000793
.000021	.000064	.000121	.000308	.000221	.000553	.000321	.000797
.000022	.000068	.000122	.000312	.000222	.000556	.000322	.000801
.000023	.000072	.000123	.000316	.000223	. 000560	.000323	.000805
.000024	.000076	.000124	.000320	.000224	.000564	.000324	.000808
.000025	.000080	.000125	.000324	.000225	.000568 .000572	.000325	.000812
.000026	.000083	.000126	.000328	.000228	.000576	.000328	.000820
.000027	.000087		.000331	.000227	.000579	.000330	.000823
.000030	.000091	.000130	.000335 .000339	.000230	.000583	.000330	.000823
.000031	.000095 .000099	.000131	.000343	.000231	.000587	.000332	.000831
.000032	.000102	.000132	.000343	.000232	.000591	.000333	.000835
.000033	.000102	.000133	.000350	.000233	.000595	.000334	.000839
.000034 .000035	.000110	.000134	.000354	.000235	.000598	.000335	.000843
.000035	.000114	.000136	.000358	.000236	.000602	.000336	.000846
.000037	.000118	.000137	.000362	.000237	.000606	.000337	.000850
.000040	.000122	.006140	.000366	.000240	.000610	.000340	.000854
.000040	.000125	.000141	.000370	.000241	.000614	.000341	.000858
.000042	.000129	.000142	.000373	.000242	.000617	.000342	.000862
.000043	.000133	.000143	.000377	.000243	.000621	.000343	.000865
.000044	.000137	.000144	.000381	.000244	.000625	.000344	.000869
.000045	,000141	.000145	.000385	.000245	.000629	.000345	.000873
.000046	.000144	.000146	.000389	.000246	.000633	.000346	.000877
.000047	.000148	.000147	.000392	. 000247	.000637	.000347	.000881
.000050	.000152	.000150	.000396	.000250	.000640	.000350	.000885
.000051	.000156	.000151	.000400	.000251	.000644	,000351	.000888
.000052	.000160	.000152	.000404	.000252	.000648	.000352	.000892
.000053	.000164	.000153	.000408	.000253	.000652	. 000353	.000896
,000054	.000167	.000154	.000411	.000254	.000656	.000354	.000900
.000055	.000171	.000155	.000415	.000255	.000659	.000355	.000904
.000056	.000175	.000156	.000419	.000256	.000663	.000356	.000907
.000057	.000179	.000157	.000423	.000257	.000667	.000357	.000911
.000060	.000183	.000160	.000427	.000260	,000671	.000360	.000915
.000061	.000186	.000161	.000431	.000261	.000675	.000361	.000919
.000062	.000190	.000162	.000434	.000262	.000679	.000362	.000923
.000063	.000194	.000163	.000438	.000263	. 000682	.000363	.000926
.000064	.000198	.000164	.000442	.000264	.000686	.000364	.000930
.000065	.000202	.000165	.000446	.000265	.000690	.000365	.000934
.000066	.000205	.000166	.000450	.000266	.000694	.000366	.000938
.000067	.000209	.000167	.000453	. 000267	.000698	. 000367	.000942
.000070	.000213	.000170	.000457	.000270	.000701	.000370	.000946
.000071	.000217	.000171	.000461	.000271	.000705	.000371	.000949
.000072	.000221	.000172	.000465	.000272	.000709	.000372	.000953
.000073	.000225	.000173	.000469	.000273	.000713	.000373	.000957 .000961
.000074	.000228	.000174	.000473	.000274	.000717	.000374	.000965
.000075	.000232	.000175	.000476 .000480	.000275	.000720 .000724	.000376	.000968
.000076	.000236	.000176	.000484	.000277	.000728	.000377	.000972
.000077	.000240						

OCTAL-DECIMAL FRACTION CONVERSION TABLE (continued)

Octal	Decimal	Octal	Decimal	Octal	Decimal	Octal	Decima
.000400	.000976	.000500	.001220	. 000600	.001464	.000700	.001708
.000401	.000980	.000501	.001224	.000601	.001468	.000701	.001712
.000402	.000984	.000502	.001228	.000602	.001472	. 000702	.001716
.000403	.000988	.00050 3	.001232	.000603	.001476	.000703	.001720
.000404	.000991	.000504	.001235	.000604	.001480	.000704	.001724
.000405	,000995	.000505	.001239	.000605	.001483	.000705	.001728
.000406	.000999	.000506	.001243	.000606	.001487	.000706	.001731
.000407	.001003	.000507	.001247	.000607	.001491	.000707	.001735
,000410	.001007	.000510	.001251	,000610	.001495	.000710	.001739
.000411	.001010	.000511	.001255	.000611	.001499	.000711	,001743
.000412	.001014	.000512	.001258	.000612	.001502	.000712	.001747
.000413	.001018	.000513	.001262	.000613	.001506	.000713	.001750
.000414	.001022	.000514	.001266	.000614	.001510	.000714	.001754
000415	.001026	.000515	.001270	.000615	.001514	.000715	.001758
.000415	.001029	.000516	.001274	.000616	.001518	.000716	.001762
.000417	.001033	.000517	.001277	.000617	.001522	.000717	.001766
.000420	.001037	.000520	.001281	.000620	.001525	.000720	.001770
.000420	.001037	.000520	.001285	.000621	.001529	.000721	.001773
.000421	.001041	.000522	.001289	.000622	.001533	.000721	.001777
.000422	.001049	.000523	.001293	.000622	.001537	.000722	.001791
.000423	.001052	.000524	.001296	.000624	.001541	.000724	.001785
.000424	.001052	.000525	.001300	.000625	.001544	.000725	.001789
.000425	.001050	.000526	.001304	.000625	.001544	.000726	.001792
.000427	.001064	.000527	.001308	.000627	.001552	.000727	.001796
							.001500
.000430	.001068	.000530	.001312	.000630	.001556	.000730	
.000431	.001071	.000531	.001316	. 000631	.001560	-	.001504
.000432	.001075	.000532	.001319	.000632	.001564	.000732	.001808
.000433	,001079	.000533	.001323	.000633	.001567	.000733	.001911
.000434	.001083	.000534	.001327	.000634	.001571	.000734	.001815
.000435	.001087	.000535	.001331	.000635	.001575	.000735	.001819
.000436	.001091	.000536	.001335	.000636	.001579	.000736	.001823
.000437	.001094	.000537	.001338	.000637	.001583	.000737	.001827
.000440	.001098	.000540	.001342	.000640	.001586	.000740	.001831
.000441	.001102	.000541	.001346	.000641	.001590	.000741	.001834
.000442	.001106	.000542	.001350	. 000642	.001594	.000742	.001638
.000443	.001110	.000543	.001354	.000643	.001598	.000743	.001542
.000444	.001113	.000544	.001358	.000644	.001602	.000744	.001846
.000445	.001117	.000545	.001361	.000645	.001605	.000745	.001850
.000446	.001121	.000546	.001365	.000646	.001609	.000746	.001853
.000447	.001125	.000547	.001369	.000647	.001613	.000747	.001857
.000450	.001129	.000550	.001373	.000650	.001617	.000750	.001861
.000451	.001132	.000551	.001377	.000651	.001621	.000751	.001865
.000452	.001136	.000552	.001380	.000652	.001625	.000752	.001869
.000453	.001140	.000553	.001384	.000653	.001628	.000753	.001873
.000454	.001144	.000554	.001388	.000654	.001632	.000754	.001876
.000455	.001148	.000555	.001392	.000655	.001636	.000755	.001880
.000456	.001152	.000556	.001396	.000656	.001640	.000756	,001884
.000457	.001155	.000557	.001399	.000657	.001644	.000757	.001888
.000460	.001159	.000560	.001403	.000660	.001647	.000760	.001892
.000461	.001163	.000561	.001407	.000661	.001651	.000761	.001895
.000462	.001167	.000562	.001411	.000662	.001655	.000762	.001899
.000463	.001171	.000563	.001415	. 000663	.001659	.000763	.001903
.000464	.001174	.000564	.001419	000664	.001663	.000764	.001907
.000465	.001178	.000565	.001422	.000665	.001667	.000765	.001911
.000466	.001182	.000566	.001426	. 000666	.001670	.000766	.001914
.000467	.001186	.000567	.001430	.000667	.001674	.000767	.001918
.000470	.001190	.000570	.001434	. 000670	.001678	.000770	.001922
.000471	.001194	.000571	.001438	.000671	.001682	.000771	. 001926
.000472	.001197	.000572	.001441	.000672	.001686	.000772	. 001930
.000472	.001201	.000573	.001445	.000673	.001689	.000773	.001934
.000474	.001205	.000574	.001449	.000674	.001693	.000774	.001937
.000475	.001209	.000575	.001453	.000675	.001697	.000775	.001941
.000476	.001213	.000576	.001457	.000676	.001701	.000776	.001945
.000477	.001216	.000577	.001461	.000677	.001705	.000777	.001949

INDEX

\$Address, 1-11 \$ALTERCASE function, 4-4 Ampersand (&) (Boolean AND), 2-2, 2-14 Apostrophe (') (Boolean NOT), 2-2, 2-16 Arithmetic operations, 2-6, 2-8, 4 - 12Arithmetic operators, 2-6 relational operators, 2-8 Arrays, 1-6 sparse, 1-7 ASCII code, B-1 ASSIGN command, 3-5, 3-7 At sign (@), as concatenation operator, 2-14 as trailing operator, 2-16 Automatic data mode conversion, 2-5

Boolean operators, 2-14 AND, 2-2 NOT, 2-2, 2-16 Boolean truth table, 2-15 Brackets, square ([]), 2-11 BREAK command, 3-12

Call command, 3-13 Characters, control, 1-2 Character set, 1-1, B-1 Command categories, 1-1 Commands, format control, 3-3 rules for syntax, 3-1 symbology, 3-1 Commas used as separators, 1-5 Comments, 3-2 Concatenation operator (@), 2-14 Constants, 1-5 Continuation block, 1-9 Control characters, 1-2 Conversion tables, mathematical, E-1 Conversion to/from numeric string data, 2-5 Conversion, upper/lower case alphabetic, 4-4 \$CREATE function, 4-5

Data mode of results, 2-5 Data modes, 1-3, 2-3 automatic conversion, 2-5 Data types of variables, 4-5 Data values, 1-5 \$Date, 1-11 Debugging, 3-12 message, C-4 Decimal fractions, 1-4 \$DEFINE function, 4-6 Deletion of step or part, 3-27, 3-53 Deletion, via KILL command, 3-27 via XKILL command, 3-53 Device assignment, 3-7 Device unassignment, 3-47 Direct mode, 1-2 DO command, 3-14 Dollar sign (\$) usage, 1-11

Editing program, 3-27 ELSE command, 3-15 Equal sign (=) usage in relational operators, 2-8, 2-10 ERASE command, 3-16 \$Error, 1-11 Error messages, programming, C-2 Exclamation point (!) (Boolean OR), 2-14 Execution via DO command, 3-14 Expressions, 2-1, 2-2 evaluation of, 2-3 \$EXTRACT function, 4-7

FILE command, 3-17 \$FIND function, 4-8 FOR command, 3-18 Format control commands, 3-3 Function summary, 4-2

Global nodes, 1-8, 1-9 Global variables, 1-8 Glossary, A-1 GO command, 3-20 GOTO command, 3-21

HALT command, 3-22 HANG command, 3-23 \$HIGH function, 4-9 INDEX (Cont.)

Identifiers, 1-4 IF command, 3-24 Indirection syntax operator, 3-2 Indirect mode, 1-2 Input via READ command, 3-41 \$INTEGER function, 4-10 \$IO device, 1-11

\$JOB status, 1-12

KILL command, 3-27

Language elements, 1-1 \$LENGTH function, 4-11 Levels of subscripting, 1-9 Literals, 1-5 LOAD command, 3-26 Loading via OVERLAY, 3-28 Local variables, 1-7 simple, 1-7 subscripted, 1-7 \$Location, 1-11 LOCK command, 3-31 Looping, 3-18

Mathematical conversion tables, E-1 Messages, C-1 \$M function, 4-12 Mnemonics for operators, 2-6 Modes, of data, 1-3 of programming, 1-2 MODIFY command, 3-34 Multiplication, 2-3

Naked syntax, 1-9 examples, 1-10 Names, of programs, 1-4 of variables, 1-5 Negative output, 1-4 Nesting, of functions, 4-1 of subexpressions, 2-3 Nodes (array elements), 1-8, 1-9 processing of global, 4-18 Numbers in MUMPS, 1-4 for parts, 1-3 for steps, 1-3 Numeric data, 1-4 Numeric data mode, 2-3 Numeric operations, 2-1

Operating system error messages, C-4Operations, numeric, 2-1 Operators, arithmetic, 2-6 Boolean, 2-14 indirection syntax, 3-2 relational, 2-8 relational string, 2-11, 2-12, 2-13, 2-14 relative equality, 2-10 string concatenation (A), 2-14 trailing, 2-5, 2-16 Output commands, PRINT, 3-37 TYPE, 3-46 WRITE, 3-52 OVERLAY command, 3-35

Parentheses usage in expressions, 2-3 Part numbers, 1-3 Pattern verification, 2-12 \$PIECE function, 4-16 Plus sign (+) used as trailing operator, 2-16 Pointers in arrays, 1-10 Precedence of expression evaluation, 1-5 PRINT command, 3-37 Program loop, 3-24 Programming modes, 1-2

```
$QUERY function, 4-18
Question mark (?) (pattern verifi-
cation), 2-12
QUIT command, 3-39
Quotation mark (") usage, 1-5
```

READ command, 3-41 Relational arithmetic operators, 2-8 Relational equality operators, 2-10 Relational string operators, 2-10, 2-11, 2-12, 2-13 Restarting via GO command, 3-20 Results, data mode of, 2-5 \$ROOT function, 4-19

Search function (\$FIND), 4-8 SET command, 3-43 INDEX (Cont.)

Simple variables, 1-7 Spaces in expressions, 2-3 Square root function, 4-19 START command, 3-45 Starting via CALL command, 3-13 \$STEP function, 4-20 Step numbers, 1-3 Stopping via BREAK command, 3-12 Storage allocation, 1-7 Storage, 1-12 Storing a program, 3-17 String concatenation operator (@), 2 - 14String data, 1-4 String data mode, 2-3 Strings, 1-4 numeric, 1-4 Structure of program, 1-2 Subscripted variables, 1-7 Subscript levels, 1-6, 1-9 Subscripts and arrays, 1-6 Subscript values, 1-6, 4-9 Symbolic names, 1-4, 1-5 Symbols in relational string operators, 2-11, 2-12 Symbols used by MUMPS, D-1 Symbols used in command formats, xii Syntax for commands, 3-1 Syntax rules for functions, 4-1 System variables, 1-5, 1-10 table, 1-11

Termination messages, C-4 Termination of MUMPS job, 3-22 Termination via QUIT command, 3-39 \$TEXT function, 4-21 \$Time, 1-12 Trailing data mode operators, 2-16 Transfer of control, 3-21 Truncation of decimal numbers, 1-3 TYPE command, 3-46 Unary minus, 2-2 UNASSIGN command, 3-47 Underline used as indirection syntax operator, 3-2 UNLOCK command, 3-48 Up-arrow (^ or +) character, 1-8

Variables, 1-5 data types of, 4-6 local, 1-7 VIEW command, 3-49 \$VIEW function, 4-22

\$Where, 1-12 WRITE command, 3-52

\$X coordinate, 1-12
XKILL command, 3-53

\$Y coordinate, 1-12

MUMPS-11 Language Reference Manual DEC-11-MMLMA-D-D

READER'S COMMENTS

NOTE: This form is for document comments only. Problems with software should be reported on a Software Problem Report (SPR) form.

Did you find errors in this manual? If so, specify by page.

Did you find this manual understandable, usable, and well-organized? Please make suggestions for improvement.

Is there sufficient documentation on associated system programs required for use of the software described in this manual? If not, what material is missing and where should it be placed?

Please indicate the type of user/reader that you most nearly represent.

	Assembly language programmer		
	Higher-level language programmer		
	Occasional programmer (experienced)		
	User with little programming experience	ce	
	Student programmer		
	Non-programmer interested in computer	concepts and	capabilities
Name	Date		
Organiz	ation		
Street_			
City	State	Zip Code or Country	
If you	require a written reply, please check h	ere. 🗌	

------ Do Not Tear - Fold Here and Staple -------

--- Fold Here ------

FIRST CLASS PERMIT NO. 33 MAYNARD, MASS.

BUSINESS REPLY MAIL NO POSTAGE STAMP NECESSARY IF MAILED IN THE UNITED STATES

Postage will be paid by:



Software Communications P. O. Box F Maynard, Massachusetts 01754



digital equipment corporation